

Equity Story

H1 2024



We care about what matters to you

Last update April 2024



Company Profile and Strategy





MATTERS TO YOU.

To be your trusted insurance company



To be by your side every step of the way, accompanying you to move forward with peace of mind, contributing to the development of a more sustainable and supportive society



Guaranteeing solvency
Promoting innovation
Giving the best service
Acting with integrity
With a multicultural and diverse team





OUR STORY

1

In the 1970s, we became an insurance group and spread our wings, expanding overseas for the first time to Latin America. We established roots there, and today, we're the largest

today, we're the largest multinational insurance company in the region.

Throughout the 1990s and 2000s, we boosted our presence in Latin America, entered the **Asian market** and **joined the IBEX35**.

2006

In 2006, we became a public limited company and gained **financial independence**, with Fundación MAPFRE becoming our main shareholder.



1933

Our story began in 1933. We started out as Mutualidad de Seguros de la Agrupación de Fincas Rústicas de España (Insurance Mutual of the Association of Owners of Rural Properties in Spain), with the intention of insuring farm workers. Later, from the 1950s onward, we branched out to other offer Life, accident and transportation coverage.

During the 1980s, we expanded our business by creating new units and services, like **MAPFRE RE**.

MAPFRE

1975

In 1975 we launched Fundación MAPFRE, a non-profit organization in which we wanted to make our commitment to helping improve people's quality of life wherever we were present.



We've come a long way, and this journey has given us the experience and energy to keep moving forward. At MAPFRE, we're ready for whatever the future holds. We're a trusted insurance company that's building a sustainable future for everyone.



GLOBAL INSURANCE COMPANY, IN 38 COUNTRIES, WITH LEADING POSITIONS IN MAIN MARKETS.

1



Top 10 in Europe by premium volume

SPAIN

Leading Insurance company

LATAM

No. 1 multinational Group and leader in Non-Life

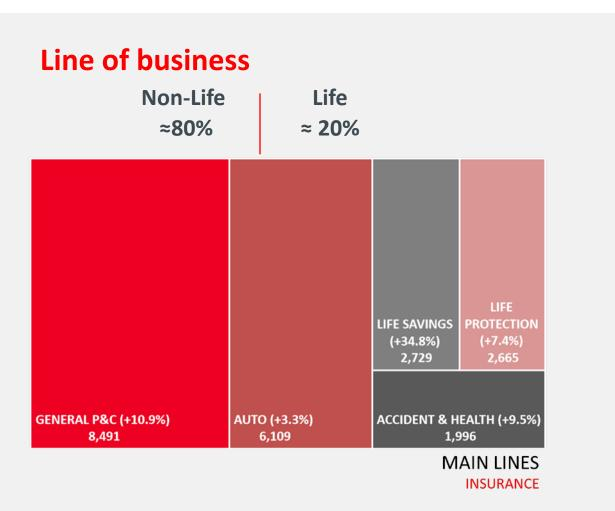
MAPFRE RE

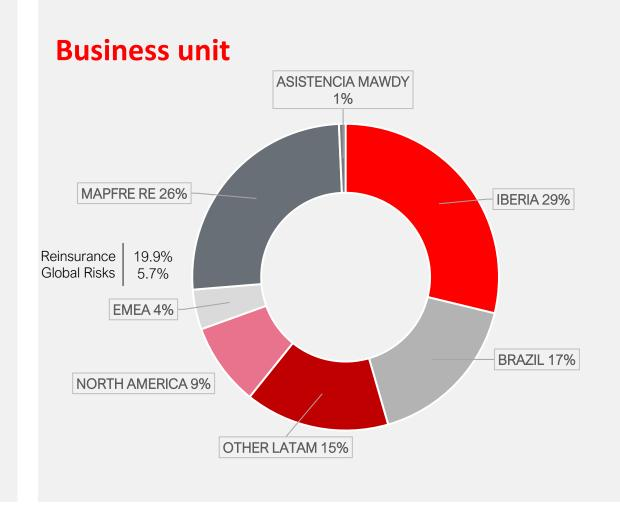
17 largest reinsurer worldwide^(*)

(*) Source: S&P Global Ratings

,







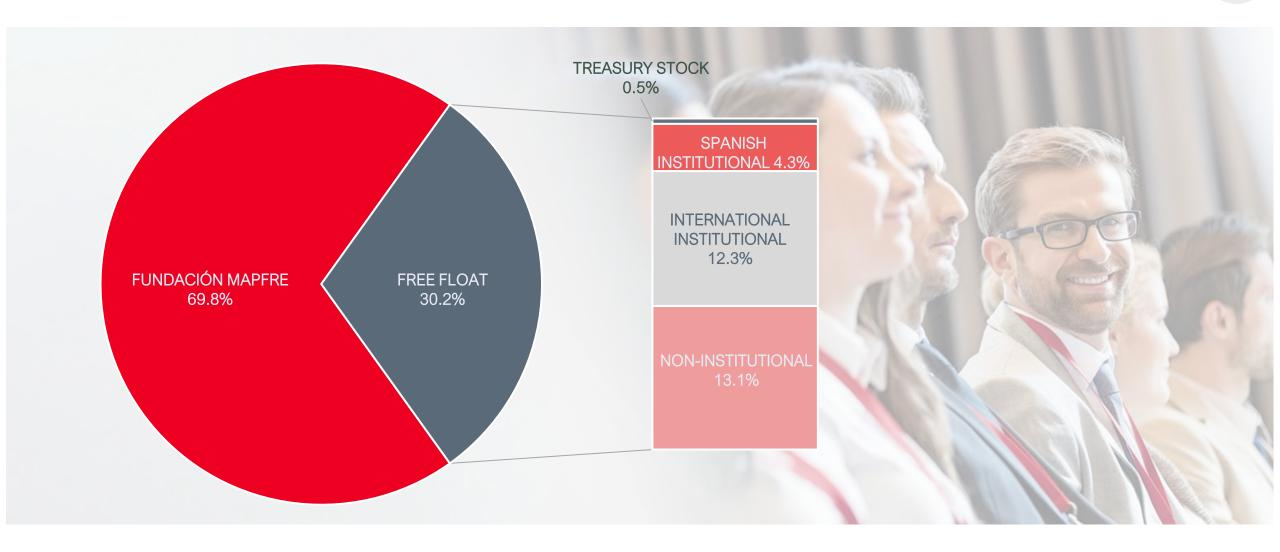
Clients by line



REINSURANCE

3.8K

STABLE SHAREHOLDER STRUCTURE



PROVEN COMMITMENT TO SHAREHOLDERS

Competitive dividend policy, with an increase in

the final 2023 dividend from €0.085 to €0.09

DIVIDENDS PAID

447 M€ 2023

2022

447 M€

Cents per

2023 dividend

462 M€

2023 dividend*

≈7.7%*

Average dividend yield**

416 M€ 2021

416 м€ 2020

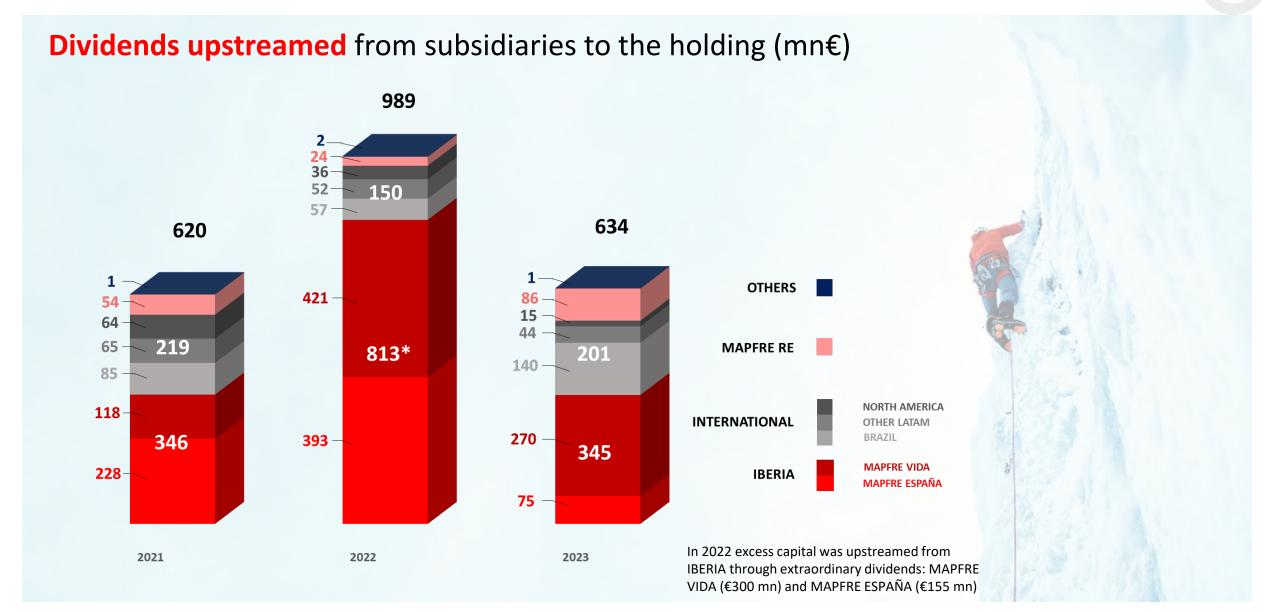
2019



^{*}Total dividend against 2023 fiscal year includes the interim dividend of €0.06 paid in November and a final dividend of €0.09 approved at the AGM on March 15th

^{**} Based on 2023 dividends paid and average share price

SUPPORTED BY STRONG AND STABLE CASH REMITTANCES



STRATEGIC PLAN 2024-2026

WE MAINTAIN OUR VALUES

Financial strength

Service excellence and customer proximity

Trust-based personal relationships and concern for all stakeholders

commitment to the environment and people

We will focus on

Correcting imbalances

New stage with renewed optimism

New strategic targets and public commitments

Improve efficiency and competitiveness

Broaden product offering

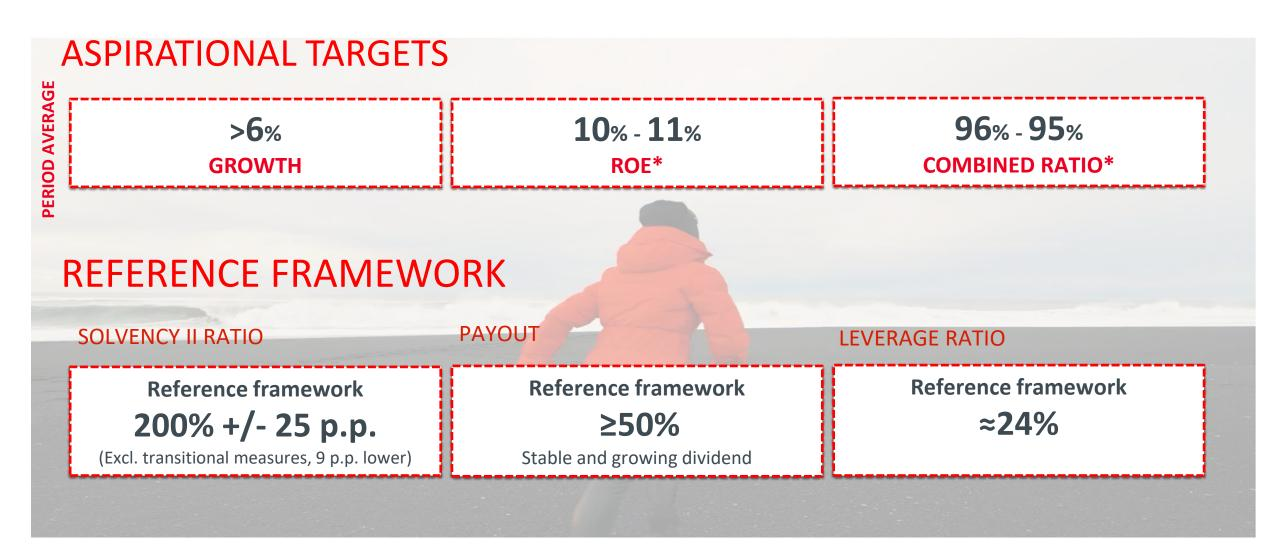
Develop commercial lines and operational and sales models

Underpin success of reinsurance business



STRATEGIC PLAN 2024-2026: Focus on profitable growth



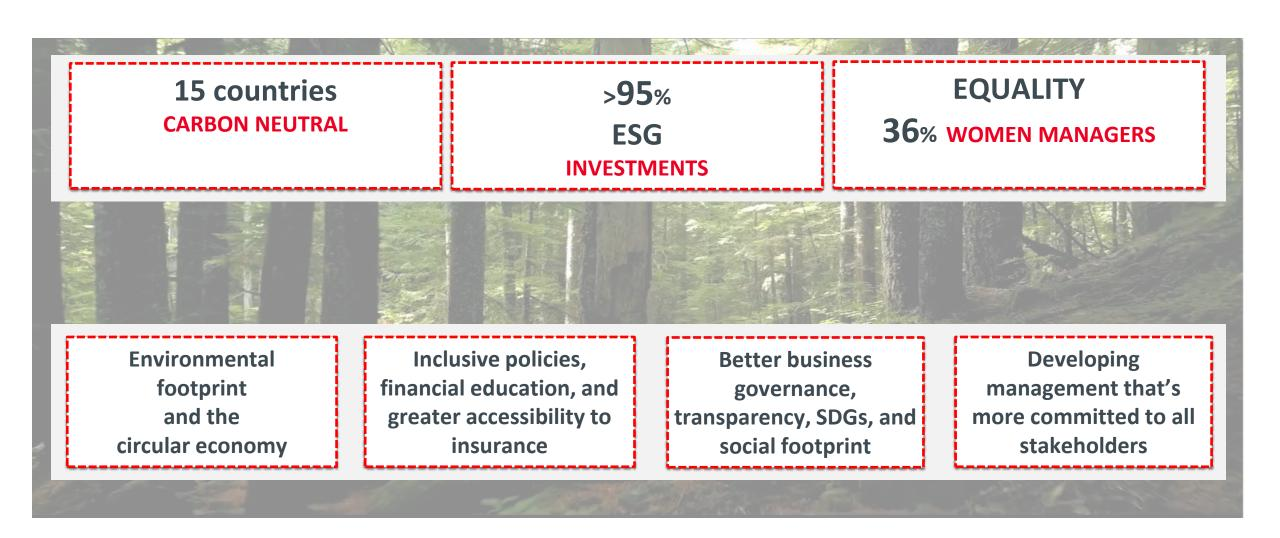




STRATEGIC PLAN 2024-2026

1

SUSTAINABILITY FOCUS. Working to build a sustainable future.





12M 2023 Results



MAPFRE CONTINUES GROWING DESPITE UNCERTAINTY



Significant improvement in profitability, record premiums and revenue



Geographical and business diversification: Life, Spain, LATAM and reinsurance leading profitable growth



Advances in technical management
Combined Ratio
improving by almost 1 p.p



Auto business on the path to profitability

Already achieved in BRAZIL
NORTH AMERICA and IBERIA on track



Very positive environment for recurring financial income



Commitment to shareholders: attractive and sustainable dividend



12M 2023 KEY FIGURES



26,917 +9.7% **PREMIUMS**

32,239 +9.2% **REVENUE**

692 **767**** +7.7% +19.4% **NET**

RESULT

97.2% -0.8 p.p 189.7% **Excluding transitional measures**

9.0% 9.9% +0.9 p.p +1.8 p.p **ROE**

NON-LIFE COMBINED RATIO **SOLVENCY II** RATIO*

Million euros

^{*}Data at September 2023 excluding transitional measures. The ratio including transitional measures was 198.1%.

€8.8 bn

+15.8% in premiums

(29% of Group total)

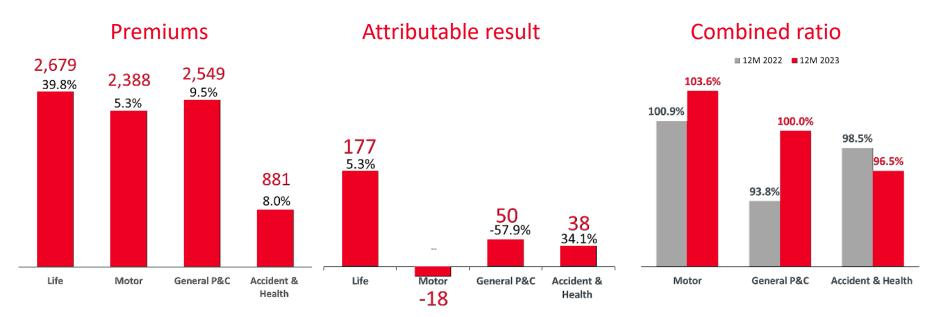
€361 mn -3.9% in results

99.9% +3.0 p.p. in combined ratio

> 11.8% +1.5 p.p. in ROE

IBERIA

Growing both in premium volume and number of clients in a challenging context



- Spain is MAPFRE's main market in terms of business contribution
- Leading market positions:
 - #1 in all Multi-risk segments* (Homeowners, Commercial, etc.)
 - > #1 in Auto
 - > #2 in Non-Life
 - > #2 in Total Market

Strategic priorities:

- Manage rate adequacy and improve efficiency
- Optimal conditions for Life savings and retirement insurance; expand Life protection
- ➤ More transversal commercial line solutions



€5.1 bn

+5.9% in premiums
+6.1% at constant
exchange rates
(17% of Group total)

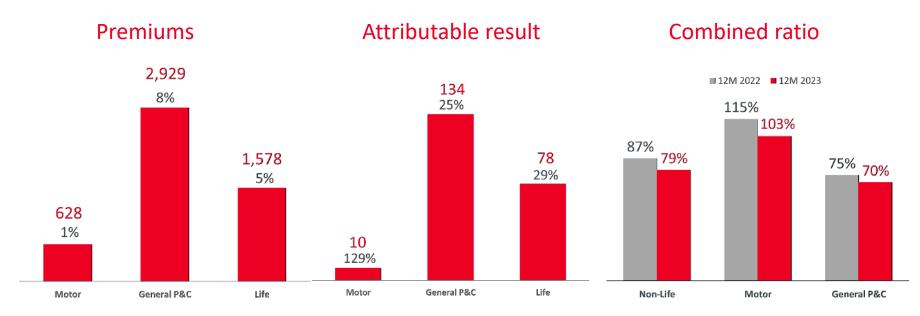
€233 mn +62.1% in results

78.6%
-8.3 p.p. in combined ratio

24.3% +6.1 p.p. in ROE

BRAZIL

Market with strong growth potential and improvements in both the technical and financial result



- Second largest country for MAPFRE based on contribution to business
- Market leader:
 - > #1 in Life Protection
 - > #1 in Agro
 - > #1 in Large Risks
- Excellent performance of the strategic alliance with Banco do Brasil, with magnificent profitability in Life and Agro insurance

Strategic priorities:

- More efficient and competitive operation
- Improvement in perceived quality
- Commercial capacity of Banco do Brasil



€2.7 bn

+3.6% in premiums
+7.1% in local currency
(9% of Group total)

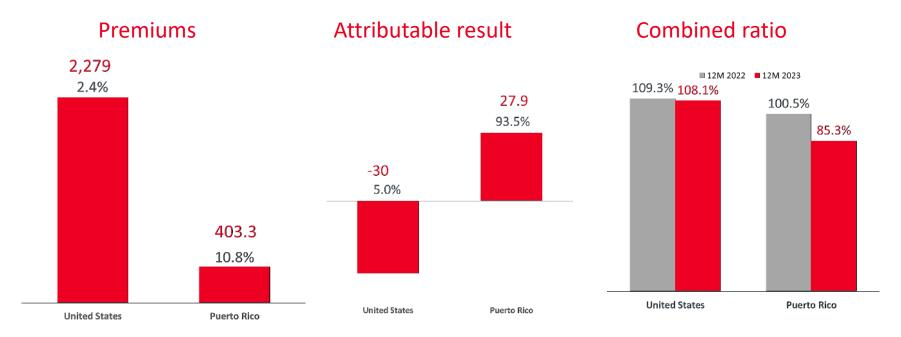
-€1.8 mn +89.3% in results

105.4%
-2.9 p.p. in combined ratio

-0.2% +1.2 p.p. in ROE

NORTH AMERICA

Improving result, supported by tariff updating



- Market positions:
 - ➤ USA:

#1 in Motor and Homeowners in Massachusetts*

#1 Total lines in Massachusetts*

- Puerto Rico:
 - #9 in Non-Life*
 - #3 in Non-Life ex-Health*

Strategic priorities in USA:

- ➤ Good outlook for change in technical cycle
- > Strong pricing adjustment
- > Plans for better efficiency
- Optimize reinsurance pricing
- Strategic priorities in Puerto Rico:
 - ➤ Mature and very profitable operation
 - > Better selection of catastrophic risk



MAPFRE RE

€7.9 bn

+8.8% in premiums (26% of Group total)

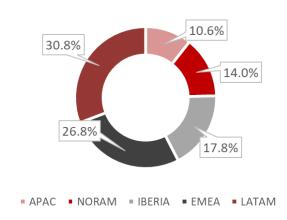
€245 mn +70.6% in results

95.6% -1.2 p.p. in combined ratio

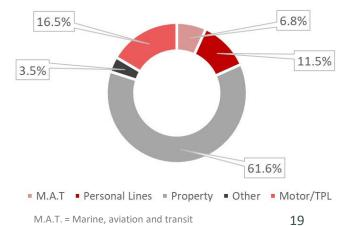
12% +4.2 p.p. in ROE

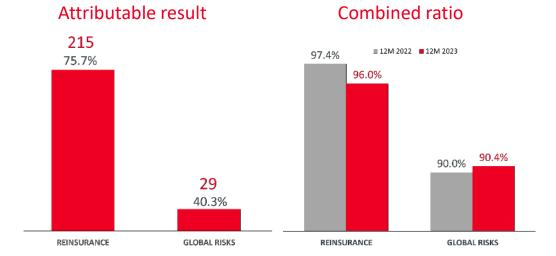
Consolidating RE as a pillar of growth and increasing earnings contribution

Premiums by region



Premiums by line



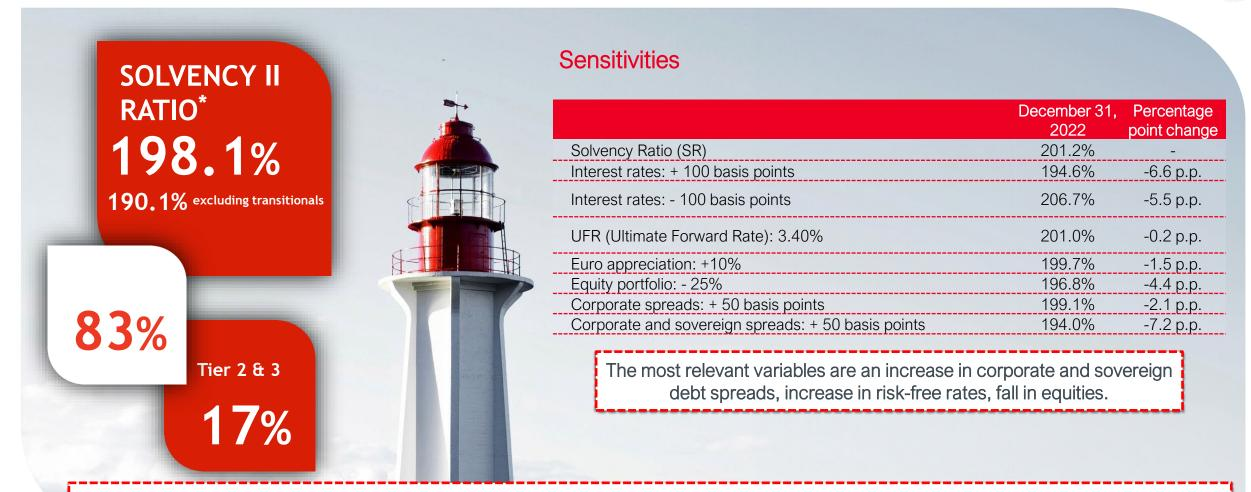


- Operating through a global network of specialized representative offices in the reinsurance and global risk business
- Among the top 20 reinsurers worldwide
- Robust profitability supported by positive pricing trends

Strategic priorities:

- Making the most of a new cycle
- Best year ever for premiums and earnings
- ➤ New technological capabilities
- > Strong technical and P&C capacity

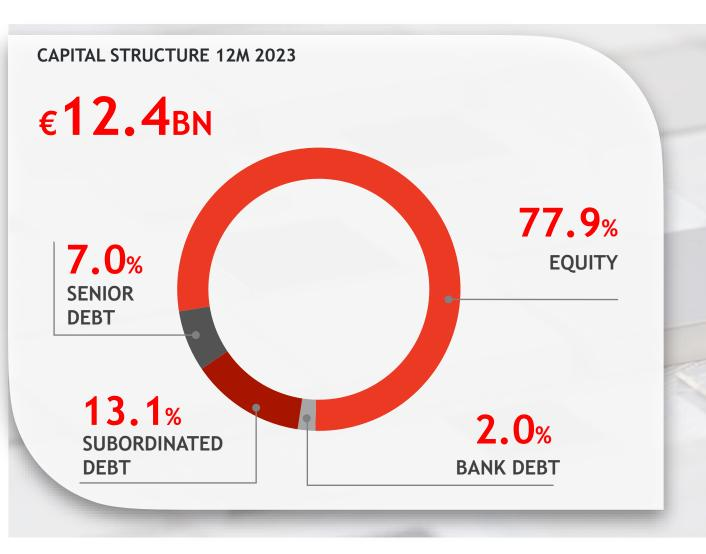
STRONG SOLVENCY POSITION & MANAGEABLE SENSITIVITIES



- Calculated under the standard formula, except for the longevity sub-risk in Spain, which uses a partial internal model approved by the General Directorate for Insurance and Pension Funds (DGSFP).
- Most entities are calculated under the accounting consolidation method, except for insurance companies based in USA, Mexico, and Brazil (equivalent countries), which are under the deduction and aggregation method.



STRONG FINANCIAL SITUATION AND RATINGS



RATINGS

Companies registered in Spain	S&P	Fitch	A.M. Best
MAPFRE S.A Issuer	A- (Stable)	A- (Stable)	-
MAPFRE S.A Senior debt	A-	BBB+	-
MAPFRE S.A Subordinated debt (Tier 2)	BBB	BBB-	-
MAPFRE S.A Subordinated debt (Tier 3)		BBB	-
Financial Strength			
- MAPFRE RE	A+ (Stable)	-	A (Stable)
- MAPFRE ESPAÑA	-	-	A (Stable)
- MAPFRE ASISTENCIA	-	A+ (Stable)	-

In March 2024, Fitch upgraded MAPFRE S.A.'s Tier 3 subordinated debt maturing in 2030 from "BBB-" to "BBB". In 2023, the main ratings agencies confirmed the credit ratings of MAPFRE S.A. and its main subsidiaries.

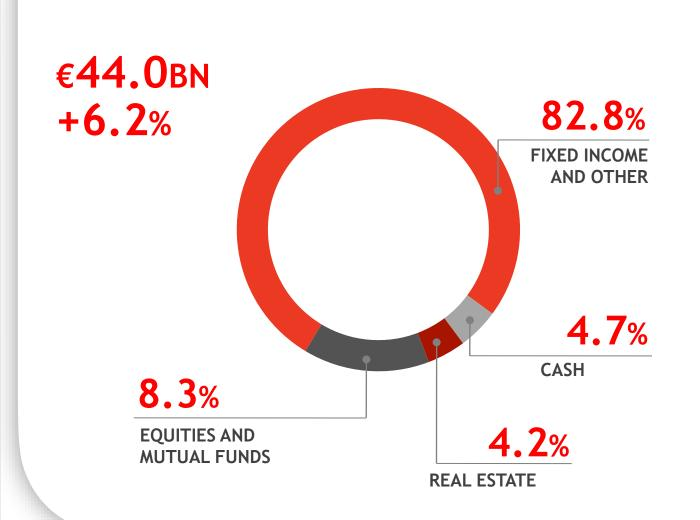
LEVERAGE RATIO

<23%



PRUDENT AND STABLE INVESTMENT STRATEGY

12M 2023 ASSETS UNDER MANAGEMENT





FIXED INCOME	30,873		
GOVERNMENT DEBT	22,675		
Spain	9,676		
Rest of Europe	4,175		
United States	1,748		
Brazil	3,347		
Latin America - Other	2,630		
Other countries	1,099		
CORPORATE DEBT	8,198		



IFRS 17&9 DUAL STANDARDS





IFRS 17&9 MAIN KPIs

IFRS 17&9 Local accounting*

	2022	2023	%∆	2022	2023	%∆
Premiums	-	-	-	24,540	26,917	9.7%
Insurance revenue**	22,717	24,781	9.1%	-	-	-
Net result	564	677	20.2%	642	692	7.7%
Total assets	52,197	54,947	5.3%	59,626	62,998	5.7%
Shareholders' equity	7,797	8,467	8.6%	7,289	8,071	10.7%
Technical provisions/ Insurance contract liabilities	35,565	38,362	7.9%	41,197	44,315	7.6%
CSM	2,304	2,600	12.8%	-	-	-
Combined Ratio***	96.5%	96.6%	0.1 p.p.	98.0%	97.2%	-0.8 p.p.
ROE	7.0%	8.3%	1.3 p.p.	8.2%	9.0%	0.9 p.p.

Comparison of reporting under IFRS 17&9 v local GAAP

We care about what matters to you

^{*}Homogenized local accounting

^{**}Includes insurance and accepted reinsurance revenue

^{***} Calculation methodology:

[•] Local accounting: (Net operating expenses – other technical revenue + other technical expenses) + (Net incurred claims for the year+ Net variation in other technical provisions + Profit sharing and returned premiums)/ Net premiums earned

[•] IFRS 17&9: (Other fulfillment expenses + Acquisition expenses) + (Claims + Losses in onerous contract groups and reversals of these losses + Changes in liability for incurred claims + Reinsurance revenue + Reinsurance service expenses)



Sustainability Plan



MAIN PUBLIC COMMITMENTS



2026: emission neutrality for 15 countries

2030: global neutrality

Inclusive labor policies: people with disabilities making up 3.9% of the workforce

100% of preferred providers approved with ESG criteria in 2026

Remuneration of senior management linked to the fulfillment of ESG objectives

96% ESG-rated investment portfolio in 2026

Gender equality: 36% of management positions held by women



PATH TO CARBON NEUTRALITY BY 2030

THE CORPORATE ENVIRONMENTAL FOOTPRINT PLAN 2021-2030

50% reduction of our Carbon Footprint for 2030

Purchase 100% of electricity from renewable sources

Implementation of 40% mobile working

20% reduction in business travel (air)

Convert vehicle fleet to 100% ECO



Carbon footprint



Energy efficiency



Sustainable construction



Sustainable mobility



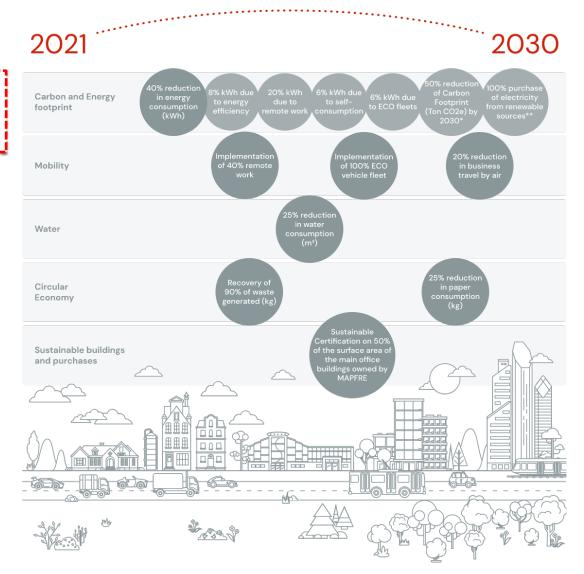
Waste management



Green procurement



Water management





INVESTMENT COMMITMENTS



MAPFRE will not invest in coal, gas and oil companies that are not committed to an energy transition plan² that allows global warming to be kept at approximately 1.5°C





COAL

- MAPFRE will not invest in companies where 20 percent or more of their revenues and/or generation comes from coalfired power³.
- MAPFRE will not invest in companies with coal-based energy expansion plans of more than 300 MW in place⁴.
- MAPFRE will not invest in companies that generate 20 percent or more of their revenues from the extraction and/or annual production of thermal coal in excess of 20 million tons.
- By 2040, MAPFRE will no longer hold investments in coalfired power plants or thermal coal mining.



OIL & GAS

 MAPFRE will not invest in companies where more than 15 percent of their revenues are directly or indirectly linked to oil sands activity.





COAL

Insurance for projects:

- MAPFRE will not insure the construction of new coal-fired electric plants or the operation of new coal mines.
- MAPFRE will not insure the construction of new infrastructure that exclusively service the construction and/or operation of thermal coal mines or thermal coal power plants.

Insurance for companies:

 MAPFRE will not insure companies that derive 20 percent or more of their revenues and/or power generation from thermal coal-produced energy?

- MAPFRE will not insure companies with thermal coal-based energy⁸ expansion plans of more than 300 MW.
- MAPFRE will not insure new mining companies that obtain 20 percent or more of their revenues from annual thermal coal extraction and/or production of more than 20 million tons.
- MAPFRE will not insure companies that derive 30 percent of their revenues from transporting thermal coal.

Decarbonization of the insurance company portfolio:

■ By 2030, MAPFRE's portfolio will no longer include insurance programs related to coal-fired power plants or the operation of thermal coal mines in OECD countries, or companies that have not implemented commitments pertaining to energy transition and decarbonization. Beginning in 2040, this commitment will also apply to the rest of the world, in all countries where MAPFRE operates.




MAPFRE will not insure coal, gas and oil companies that do not commit to an energy transition plan⁸ that allows global warming to be maintained at approximately 1.5° C.

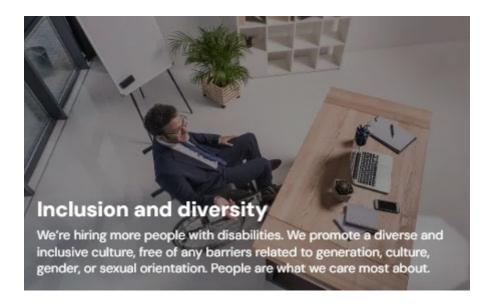




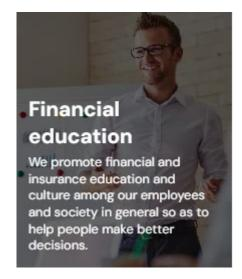



SOCIAL COMMITMENTS













INITIATIVES AND RANKINGS WHERE WE ARE PRESENT

#PlayingOurPart



UNITED NATIONS
GLOBAL COMPACT



2030 AGENDA AND SDGS



PARIS PLEDGE FOR ACTION



UN ENVIRONMENT PROGRAM FINANCE INITIATIVE



PRINCIPLES FOR SUSTAINABLE INSURANCE



PRINCIPLES FOR RESPONSIBLE INVESTMENT



UN WOMEN'S PRINCIPLES



BLOOMBERG GENDER EQUALITY INDEX



FTSE4GOOD INDEX SERIES

TASK FORCE ON

CLIMATE-RELATED

FINANCIAL DISCLOSURF



SUSTAINABILITY YEARBOOK 2024

Sustainability Yearbook

Climate Disclosure Project (CPD)



ILO GLOBAL BUSINESS AND DISABILITY NETWORK (GBDN)





UN LGTBI STANDARDS OF CONDUCT



NET-ZERO ASSET OWNER ALLIANCE







Who are we?

The Investor Relations team



Contact the Investor Relations team: <u>ir@mapfre.com</u>



Leandra Clark

Head of Investor Relations clarkle@mapfre.com



Leslie Hoffman

Investor Relations
Ihoffma@mapfre.com



Natalia Chavarría

Investor Relations chavar3@mapfre.com



Lidia Bermúdez

Investor Relations bclidi2@mapfre.com



This document is purely informative. Its content does not constitute, nor can it be interpreted as, an offer or an invitation to sell, exchange or buy, and it is not binding on the issuer in any way. The information about the plans of the Company, its evolution, its results and its dividends represents a simple forecast whose formulation does not represent a guarantee with respect to the future performance of the Company or the achievement of its targets or estimated results. The recipients of this information must be aware that the preparation of these forecasts is based on assumptions and estimates, which are subject to a high degree of uncertainty, and that, due to multiple factors, future results may differ materially from expected results. Among such factors, the following are worth highlighting: the development of the insurance market and the general economic situation of those countries where the Group operates; circumstances which may affect the competitiveness of insurance products and services; changes in the basis of calculation of mortality and morbidity tables which may affect the insurance activities of the Life and Health segments; frequency and severity of claims covered; effectiveness of the Groups reinsurance policies and fluctuations in the cost and availability of covers offered by third party reinsurers; changes in the legal environment; adverse legal actions; changes in monetary policy; variations in interest rates and exchange rates; fluctuations in liquidity and the value and profitability of assets which make up the investment portfolio; restrictions in the access to third party financing.

MAPFRE S.A. does not undertake to update or revise periodically the content of this document.

Certain numerical figures included in the Investor Presentation have been rounded. Therefore, discrepancies in tables between totals and the sums of the amounts listed may occur due to such rounding.

