

Contents

- MCEV analysis
- Willis Towers Watson opinion letter
- 3 Methodological appendix
- Statistical appendix
- **5** Glossary

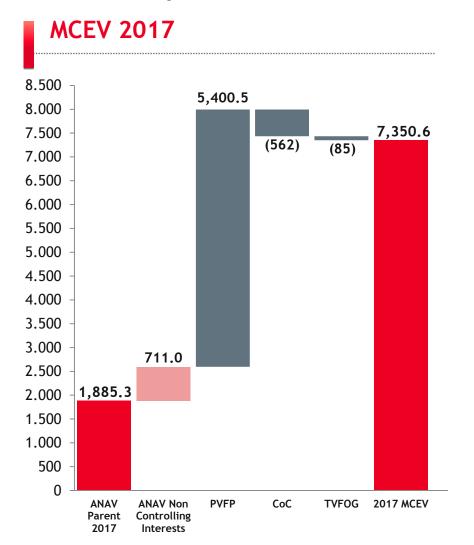
Development of the MCEV in 2018

	2018	△ %
Adjusted Net Asset Value (ANAV) ⁽¹⁾	2,126.1	-18.1%
Value of In-force Business (VIF) ⁽¹⁾	4,390.6	-7.6%
Market Consistent Embedded Value (MCEV) ⁽¹⁾	6,516.7	-11.3%
Attributable to the Parent Co	mpany 4,534.3	-5.2%
Attributable to Non Controllin	ng Interests 1,982.5	-22.7%
Return on Embedded Value (RoEV)	1.7%	-16.8 p.p.
Present Value of New Business Income (PVNBI) ⁽¹⁾	4,855.6	-28.6%
Value added by new business ⁽¹⁾	308.8	-36.9%
New business margin	6.4%	-0.8 p.p.

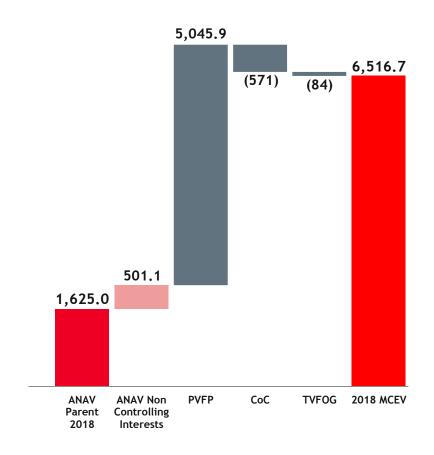
Key highlights

- Reduction of Adjusted Net Asset Value in Spain Life businesses by distribution of extraordinary dividends charged to reserves.
- Unfavorable effect due to exchange rate differences.

MCEV components and their variation in 2018



MCEV 2018



Breakdown of the 2018 MCEV

By business line

	€ mill.	%	△ %
Adjusted Net Asset Value	2,126.1	32.6%	-18.1%
Net PVFP ⁽¹⁾ - Life Assurance ⁽²⁾	3,082.5	47.3%	-9.5%
- PVFP	3,582.6		-8.3%
- CoC	(500.1)		-0.5%
Net PVFP ⁽¹⁾ - Burial Assurance	1,003.4	15.4%	3.4%
- PVFP	1,063.4		4.4%
- CoC	(60.1)		25.4%
Net PVFP ⁽¹⁾ - Mutual Funds	196.9	3.0%	-15.6%
- PVFP	199.5		-15.3%
- CoC	(2.6)		11 .7 %
Net PVFP ⁽¹⁾ - Pension Funds	191.7	2.9%	-16.4%
- PVFP	200.4		-15.9%
- CoC	(8.6)		-3.2%
TVFOG	(83.9)	-1.3%	-0.7%
MCEV 2018	6,516.7	100.0%	-11.3%

By distribution channel

	€ mill,	%	△ %
Adjusted Net Asset Value	2,126.1	32.6%	-18.1%
Net PVFP - Non bank channels	2,158.5	33.1%	19.6%
- PVFP	2,467.1		7.9%
- CoC	(308.6)		-35.9%
Net PVFP - Bank channels	2,316.0	35.5%	-23.7%
- PVFP	2,578.8		-17.2%
- CoC	(262.8)		228.0%
TVFOG	(83.9)	-1.3%	-0.7%
MCEV 2018	6,516.7	100.0%	-11.3%

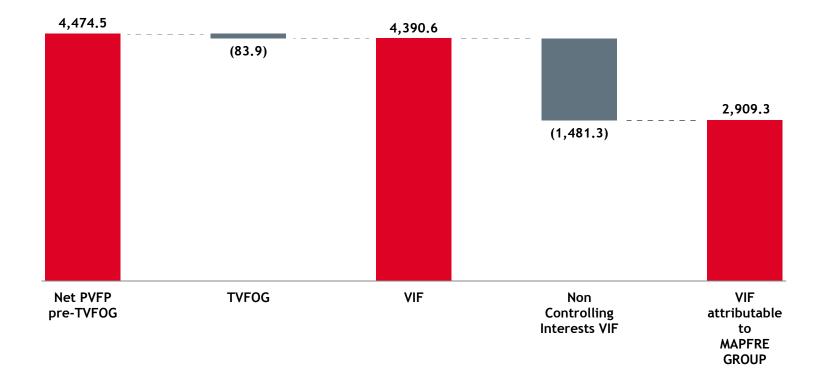
Initial capital used to calculate the CoC ⁽³⁾	1,672.0	-0.2%
--	---------	-------

By undertaking

	Spain - Life	Spain - Burial	Portugal - Life	Malta - Life	Brasil - Life	Perú - Life	México - Life	Total
Adjusted Net Asset Value	1,314.0	180.5	24.4	114.0	391.5	84.8	16.9	2,126.1
Net PVFP (1)	2,044.2	944.5	19.8	52.9	1,308.2	63.9	41.0	4,474.5
TVFOG	(77.0)	0.0	(1.1)	(5.7)	0.0	0.0	0.0	(83.9)
MCEV 2018	3,281.2	1,125.0	43.1	161.2	1,699.7	148.7	57.9	6,516.7
on Total MCEV	50.4%	17.3%	0.7%	2.5%	26.1%	2.3%	0.9%	100.0%

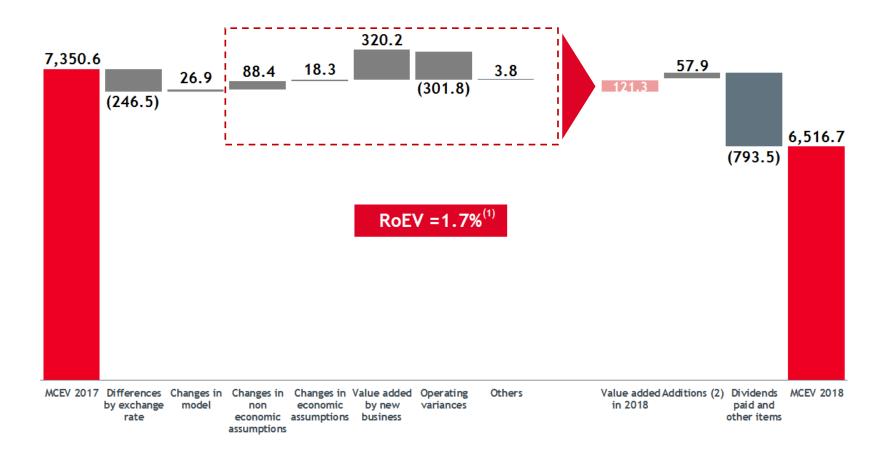
- (1) Net PVFP = PVFP CoC
- (2) Includes the in-force values of the Life assurance and Accidental Death insurance businesses.
- (3) CoC calculations based on an amount of capital equal to 100% of the solvency capital requirement, applying the new rules of Solvency II. Brazil's business is considered by third country equivalence.

Share of the parent company in the 2018 VIF



Value added in 2018

Change in Embedded Value



Analysis of the main variations in MCEV

Change

Description

Exchanges rates

• Changes in exchange rates in Brazil and Peru (-246.5 million euros).

Changes in assumptions

- In non economic assumptions, favorable behavior in claims and the release of capital costs for the passage of 1 year offset unfavorable behavior of the lapse rate and increase in maintenance expenses (total effect of +88.4 million euros).
- In economic assumptions, the joint effect due to variations in financial yields and the discount curve is +9 million euros. Changes in TVFOG have an impact of +9 million euros.

Dividends and other items

• Reduction in Adjusted Net Asset Value of MAPFRE Vida in Spain due to a voluntary decapitalization to adapt the capital ratio, with a charge to reserves and an issue premium (-228 million euros), and distribution of dividends (-566 million euros).

Analysis of the main variations in MCEV (contd.)

Change

Description

Value of New Business

■ It reflects the impact on the MCEV of the value of the new business underwritten in 2018 (+320.2 million euros).

Operating variances

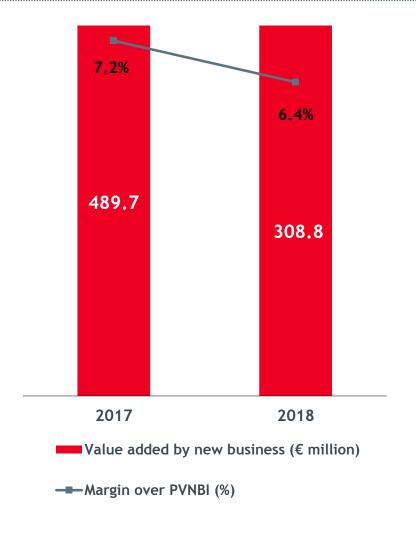
• It reflects the differences between the expected value and the real value (-301.8 million euros). Most of this variation comes from Brazil's risk businesses, due to changes in the expected behavior of the lapse rate and maintenance expenses.

Inclusions and exclusions

• Incorporation of the Life business of MAPFRE Mexico (+57.9 million euros).

Value added by new business (VNB)

Development of the value added



Key highlights

Decrease in the value of the new business in investment funds in Spain Life and burial business.



Decrease in the value of the new business in Brazil due to higher maintenance expenses.



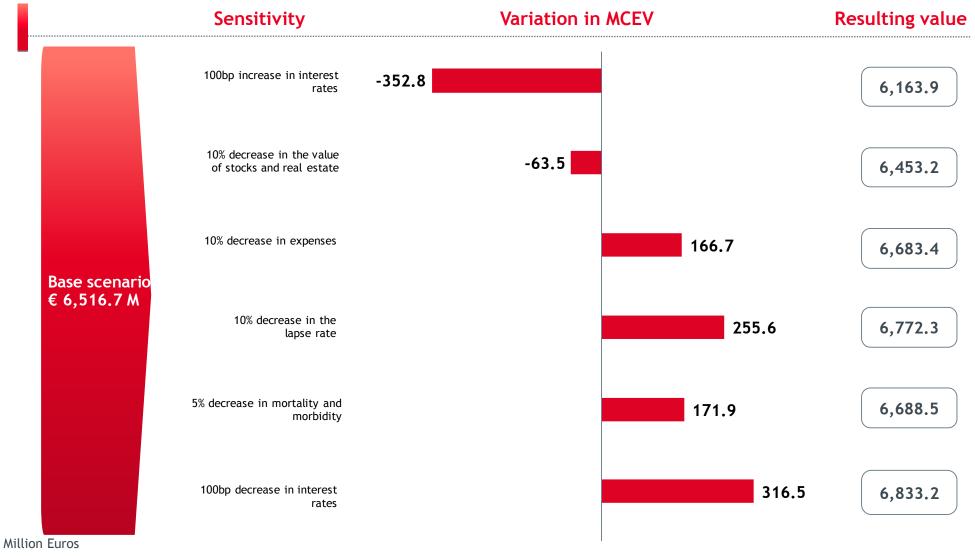
Increase in acquisition expenses other than commissions in MAPFRE Vida.



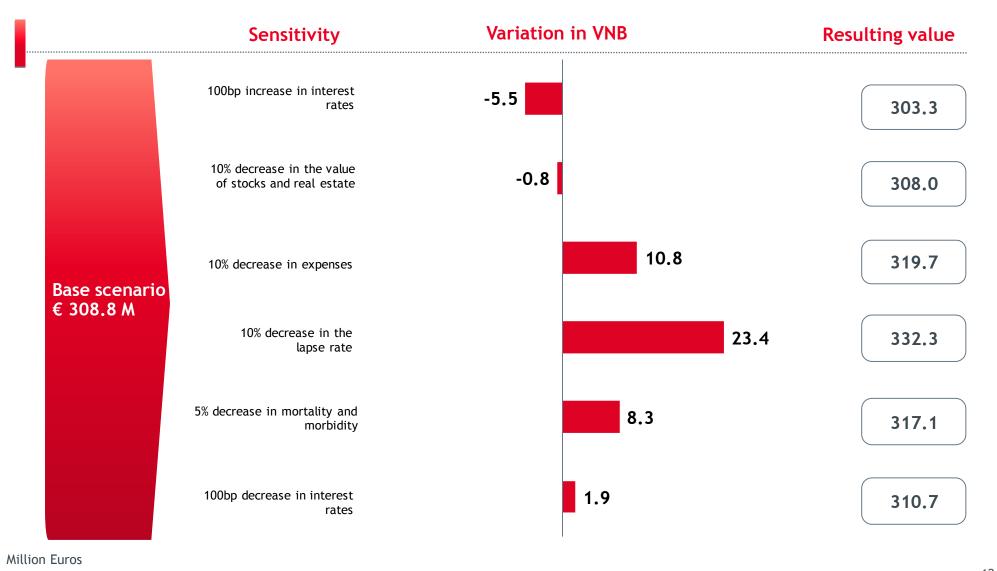
With constant exchange rates the value of the new business in 2018 would be 20.6 million euros higher (329.4 million euros).



Sensitivity analysis of the Market Consistent Embedded Value (MCEV)⁽¹⁾



Sensitivity analysis of the value added by new business (VNB)



Contents

- **EEV** analysis
- Willis Towers Watson opinion letter
- 3 Methodological appendix
- Statistical appendix
- **5** Glossary

WillisTowers Watson In I'll III

Felipe Gromez

T +04 91 590 3009

Calle Martinez Villergas 52 A Planta 5 2007 Madrid Repeña

10 May 2019

Mapfre S.A. Carretera de Pozuelo 52 Edificio 1 28222 Majadahonda (Madrid)

Dear Sirs,

Opinion letter - MCEV results of certain subsidiaries of Mapfre, S.A. as at 31 December 2018

- Towers Watson de España, S.A. ("Willis Towers Watson") has been appointed by Mapfre, S.A. to provide an actuarial opinion on the calculation of the embedded value ("EV") results of certain subsidiaries of Mapfre, S.A. as at 31 December 2018 for external use.
- The EV results have been prepared by Mapfre, S.A. to comply with the Market Consistent Embedded Value Principles and Guidance Issued by the CFO Forum dated April 2016 (the "MCEV Principles").
- 3. The EV results of Mapfre, S.A. cover the business of the following companies:
 - Mapfre Vida, S.A. de Seguros y Reaseguros sobre la Vida Humana ("Mapfre Vida") and its subsidiaries:
 - Bankia Mapfre Vida, S.A de Seguros y Reaseguros;
 - Mapfre Inversión S.V., S.A., consisting of Mapfre Inversión Dos, S.G.I.I.C., S.A. and Mapfre Vida Pensiones, E.G.F.P., S.A.;
 - c. Bankinter Seguros de Vida, SA de Seguros y Reaseguros;
 - CCM VIda y Pensiones S.A. de Seguros y Reaseguros.
 - Mapfre Seguros de Vida, S.A in Portugal;
 - Middlesea Valletta Life Assurance Co Ltd., business of Mapfre in Maita;
 - Funeral business of the property and casualty company of Mapfre in Spain, Mapfre España, S.A.;
 - Life and funeral business of Mapfre Peru Vida;
 - Life business for Mapfre in Brazil (MAPFRE Previdencia, BB MAPFRE SH1 Participações and MAPFRE BB SH2 Participações SA); and
 - Life business of Mapfre Tepeyac in México.

Willis Towers Watson I.I'I'I.I

Maphe 10 May 2019

This is referred to as the covered business. The non-covered business which is not included in the EV results consists of the life insurance business sold in other countries which represents around 5% of the total technical provisions of the life insurance of Mapfre as of 31 December 2018.

Scope

- 4. With the exception of the life business of Mapfre Tepeyao, the EV results have been prepared by Mapfre, S.A. and its subsidiaries and Willis Towers Watson has carried out a review of the methodology and assumptions used by Mapfre, S.A. to calculate the EV results against the requirements of the MCEV Principles. A summary of the key aspects of methodology and assumptions used by Mapfre, S.A can be found in Section 3 Methodological Appendix of Mapfre MCEV 2018 presentation.
- The EV results of the life business of Mapfre Tepeyac have been prepared by Willis Towers Watson, based on Solvency II projected cash-flows received from Mapfre, S.A., and its subsidiaries.
- Willis Towers Watson has also reviewed the 2018 EV and new business value results, the sensitivities and the EV earnings in 2018 prepared by Mapfre, S.A., as shown on pages 3-12 of Mapfre MCEV 2018 presentation.

Conclusions

- Willis Towers Watson has concluded that the methodology and assumptions used, together with the disclosure provided in this document, comply with the MCEV Principles and Guidance.
- This compliance has been achieved by aligning the MCEV basis to Mapfre, S.A. Solvency II
 methodology and assumptions, as permitted by the revised MCEV Principles and Guidance dated
 April 2016, except for the contract boundaries of the annual renewable products, where under
 MCEV methodology future renewals were projected, considering the assumed probability of
 cancellation, until the expiration of the contracts.
- Consistent with the above, the cost of capital was calculated on a theoretical required capital, which would correspond to applying that same limit of contract to the calculation of the risks.
- 10. Further, based on a high-level review of the results of the calculations, but without undertaking detailed checks on the models and processes involved, Willis Towers Watson considers that any issues discovered do not have a material impact on the 2018 embedded value, analysis of embedded value earnings, value of new business and sensitivity tests.
- Our work and this letter are subject to the reliances and limitations contained in paragraphs 12 to 18 of this letter. The work is based on information received up to and including 30 April 2019.

Reliances and limitations

- 12. The review was conducted on behalf of Mapfre, S.A. In accordance with instruction from the Directors of Mapfre, S.A. Our opinion is made solely to Mapfre, S.A. In accordance with the terms of Willis Towers Watson's engagement letter. To the fullest extent permitted by applicable law, Willis Towers Watson does not accept or assume any responsibility, duty of care or liability to anyone other than Mapfre, S.A. for or in connection with its review work, the opinions it has formed, or for any statement set forth in this letter.
- 13. Willis Towers Watson has prepared this Opinion letter for its Intended use by persons technically competent in financial and insurance matters and solely for the use of Mapfre, S.A. it should not be relied upon by any other party. No reference to Willis Towers Watson in any reports, accounts or other published documents is permitted without our prior written consent.

Writicheutclients/Maphre_65762920189EV 201806_Delivered/02_Final_DeliverabledLetterEV2016_Maphre_EN_Final.doox

Mapfre 10 May 2019

- 14. In carrying out our review we have relied without independent verification upon the accuracy and completeness of the data and information provided to us, both in written and oral form, by Mapfre, S.A. and its subsidiaries and we have been informed that the Directors of Mapfre, S.A. know of no other information or data which ought to have been made available to Willis Towers Watson that would materially affect the opinion set out herein.
- 15. We have not reviewed the compliance of Mapfre's Solvency II methodology and assumptions against Solvency II regulations and requirements. We have not reviewed neither the Solvency II projected cash flows provided for Mapfre Tepeyac.
- 16. Reliance has been placed upon, but not limited to, information regarding historical annual reports and accounts, life insurance and mutual and pension fund product characteristics and charges, asset allocations by product line, asset values, expense analyses, sales force commission scales, internal claim and discontinuance studies, levels of in-force premiums, number of policies, technical reserves, mutual and pension funds by product, terms of reinsurance agreements, electronic policy data bases, cash flow projections sby product, analyses of movement and analyses of sensitivities.
- 17. We have not attempted to assess the suitability, quality or value of the assets of Mapfre, S.A. and its subsidiaries, or to provide any warranty as to the adequacy of the technical reserves. We have also not investigated any claims against Mapfre, S.A. and its subsidiaries, other than those made by policyholders or fund participants under the normal terms of insurance, mutual fund or pension fund business. In particular, no account has been taken of liabilities in respect of pension entitlements, service contracts, leases and breaches of legislation, regulatory rules or guidance.
- 18. Assumptions are made about future experience, including economic and investment experience, tax, expenses, lapse rates, mortality and reinsurance. These assumptions have been made on the basis of reasonable estimates. However, actual future experience is likely to differ from these assumptions, due to random fluctuations, changes in the operating environment and other factors. Such variations in experience could have a significant effect on the results and conclusions of this letter. No warranty is given by Willis Towers Watson that the assumptions made in this letter will be reflected in actual experience.

Yours sincerely,

Felipe Gómez

Senior Director

Contents

- **EEV** analysis
- Willis Towers Watson opinion letter
- 3 Methodological appendix
- Statistical appendix
- **5** Glossary

Covered business

- The 2018 Embedded Value of the Life and Burial business generated by the companies with the highest business volume (measured in provisions) of the MAPFRE Group has been determined, consisting of the following business blocks:
 - Life assurance (including complementary) and Accidental Death insurance businesses sold through the agent channel in the IBERIA region (MAPFRE VIDA in Spain and MAPFRE SEGUROS DE VIDA in Portugal).
 - Life assurance business (including complementary) and Accidental Death insurance businesses in BANKIA MAPFRE VIDA.
 - Life assurance (including complementary), Accidental Death insurance businesses and Pension Funds businesses of CCM VIDA Y PENSIONES and BANKINTER SEGUROS DE VIDA (including business in Spain and Portugal).
 - Mutual fund and pension fund businesses of MAPFRE INVERSIÓN S.V., S.A., MAPFRE INVERSIÓN DOS, S.G.I.I.C., S.A. and MAPFRE VIDA PENSIONES, E.G.F.P., S.A. de Seguros, S.A. ("MAPFRE INVERSIÓN Y PENSIONES").
 - Burial business of MAPFRE ESPAÑA.
 - Life business of MIDDLESEA VALLETA in Malta.
 - Life and Burial business of MAPFRE PERU Vida.
 - Life business in Brazil of MAPFRE Previdencia, BBMAPFRE SH1 Participações y MAPFRE BB SH2 Participações S.A.
 - Life business in Mexico of MAPFRE Tepeyac.

Non-covered business

The MAPFRE Group operates in the Life insurance business in other countries that have not been included in the calculation scope of the MCEV 2018. These entities, out of reach in this information, represent around 5% of the total technical provisions of the life insurance of the MAPFRE Group as of 12/31/2018.

Methodology

- The embedded value of the Life assurance, Accidental Death insurance, Mutual funds and Pension funds businesses includes the adjusted net asset value and the value of in-force business, defined as follows:
 - Embedded value = Adjusted Net Asset Value + Value of In-Force Business
 - Adjusted Net Asset Value (ANAV) = Shareholders' equity at market value, adjusted to obtain the economic value of capital
 - Value of the In-Force Business (VIF) = PVFP TVFOG CoC
- The calculation methodology for 2018 follows the Market Consistent Embedded Value (MCEV) criteria and principles.
- According to the latest version of the MCEV principles, a methodology aligned with Solvency II criteria has been chosen, except for:
 - Contract limits: in annual renewable products in which solvency II criterion establishes that the contract limit for valuation purposes is at the end of the current annuity, the criterion applied in the MCEV has been to project the successive renewals, considering the probability of cancellation, until the expiration of the contracts.
 - Consistent with the above, the cost of capital has been calculated on a theoretical required capital, which would correspond to applying that same limit of contract to the calculation of the risks.

In particular, Solvency II criteria have been followed in:

- <u>Discount Curves</u>: Risk-free reference rates published by EIOPA at the valuation date have been used, including volatility adjustments or matching adjustments (by product).
- Risk Margin methodology has been followed for the cost of capital, including the factor of 6% per annum (before taxes).

Apéndice metodológico

Methodology (contd.)

Adjusted Net Asset Value (ANAV):

 Adjusted Net Asset Value or "ANAV" is equal to equity in accordance with IFRS adjusted by: committed donations and dividends; goodwill; deferred expenses; and any other element necessary to obtain the economic value of capital.

Present Value of Future Profits (PVFP):

- The Present Value of Future Profits or "PVFP" is equal to the present value of expected future accounting profits of the portfolio in force at the valuation date, after tax and discounted to the reference curve. The financial performance of the business in force has been calculated on the basis of interest rates on the reference curve, except for fixed interest rate assets related to Life-Savings insurance, where book yields have been used with an adjustment for credit risk based on the market value of the assets. The PVFP includes the "intrinsic value" of the FOG granted to the insured.
- The financial performance of future investments has been calculated based on interest rates of the reference curve.

Time Value of Financial Options and Guarantees (TVFOG):

- Under MCEVP, FOG (Financial Options and Guarantees) are defined as those features of the covered business conferring potentially valuable underlying guarantees, or options to change, the level or nature of policyholders' benefits and exercisable at the discretion of policyholders, whose potential value is impacted by the performance of financial variables.
- The cost of FOG is valued through the measurement of two different elements:
 - intrinsic value: the cost of FOG under existing conditions at the valuation date
 - time value: the change in the cost of FOG resulting from potential changes in policyholders' benefits that may occur throughout the life of the policy
- The intrinsic value of FOG is already recognised implicitly in the calculation of the PVFP. It is therefore necessary to include the additional cost arising from the time value of FOG (TVFOG).
- TVFOG was calculated for the main FOG in the covered Life business. Specifically, the calculation focused on the TVFOG corresponding to the guaranteed interest rate in with-profits products, as well as in other products with variable interest rates and minimum guaranteed returns.
- The calculation of TVFOG assumed the realisation of gains/losses on equity and property investments to:
 - minimise the impact of profit sharing on the Company's results; and
 - keep the asset mix close to its breakdown as at 31.12.2018.
- TVFOG is based on stochastic simulations of market-consistent financial assumptions (between 1,000 and 2,000, depending on the entity) and is equal to the difference between the value of in-force business calculated under a deterministic approach and the average value of the in-force business calculated stochastically.

Cost of Capital (CoC):

- In line with the Risk Margin Solvency II calculation, the CoC used in the 2018 MCEV has been measured by applying a fixed rate of 6% (gross of taxes) to the required solvency capital, excluding market risks. The same criterion of contract limits has been considered as in the calculation of the PVFP.
- It is an adjustment for frictional costs and non-hedgeable risks, not considered in the Present Value of Future Profits.
- To calculate the CoC, the required capital has been projected into the future based on the most appropriate drivers for each line of business.

With-profits business:

- MAPFRE's with-profits in-force business in Spain comprises products with the following features that are common in the Spanish insurance market:
 - A minimum return guarantee, ranging between 0.5% and 6.0% in MAPFRE's case.
 - A profit-sharing mechanism defined as: X% of (Financial return minimum guaranteed return expense loadings) over the average mathematical reserve, which cannot be negative under any circumstance. X% varies by product, although it is equal to 90% in most cases. Financial returns and their volatility depend on the book returns of the assets backing the product, and is subject to some degree of discretion by management including, for instance, decisions on the realisation of gains/losses and on the asset mix.
- The combination of a minimum return guarantee and a profit-sharing mechanism that cannot yield negative results generates asymmetric flows for shareholders and, as a consequence, a positive time value of FOG.
- The profit-sharing business in Malta consists of products with flexible future discretionary participation with characteristics similar to those in the English market.
- Peru's with-profits business functions similarly to the business in Spain.

Look through MCEVP:

- In order to correctly assign revenues and expenses to the businesses that generate them and measure the value of each block of business more consistently with its economic reality, the following adjustments were made:
 - The Mutual Funds business, as well as a part of Pension Funds and Accidental Death businesses, are sold through the distribution network of MAPFRE VIDA. The MCEV and VNB of the aforementioned Mutual Funds, Pension Funds and Accidental Death businesses have been adjusted in order to include the net present value of the future profits/losses expected to arise in the distribution company from this business.
 - The assets of the Life assurance business are managed by MAPFRE INVERSIÓN Y PENSIONES. The MCEV
 and VNB of the aforementioned Life assurance business have been adjusted in order to include the net
 present value of the future profits/losses expected to arise in the asset management company from this
 business.

Sensitivity:

- In interest rates downward sensitivity, where the shift of 100 basis points drops rates below 0%, they are floored at zero according to the MCEV Guidance. Where the base rates are already negative they are not further reduced.

Value added by New Business (VNB):

- In Life assurance and Burial insurance, new business is defined as single, extraordinary and regular premiums written in the year, as well as extraordinary contributions to existing policies not already considered in the valuation of the in-force business. In the Mutual Funds business, new business is defined as new contributions. In the Pension Funds business, new business is defined as single, extraordinary and regular contributions from new participants, as well as extraordinary contributions from existing participants.
- The value added by new business is the intrinsic value added by new business in the period, net of acquisition expenses, TVFOG and CoC, valued at year-end using the assumptions applicable at that point in time.

Statement of Directors:

- The Board of Directors of MAPFRE, S.A. confirms that the results shown in this document have been prepared in all material respects in accordance with the Market Consistent Embedded Value Principles issued by the European Insurance CFO Forum in April 2016.
 - This document presents the results, methodology and underlying assumptions used to calculate the 2018 MCEV for all the covered business.
 - Willis Towers Watson has been engaged to review the calculation of the embedded value results. The scope and conclusions of this review are stated in the Willis Towers Watson opinion letter.

Assumptions

MCEV 2017

Discount rate	Risk free rates	as 31/12/20	18				
	1 año	Euro -0,36%	Brasil 6,75%	Perú 3,29%			
		,	,	,			
	5 años	0,21%	9,49%	3,94%			
	10 años	,	10,20%	4,63%			
	15 años	,	10,00%	5,13%			
	20 años	1,36%	9,46%	5,20%			
Financial returns	Interest rates	on the FIORA	curve ⁽¹⁾ , except	for the			
- Existing assets	existing fixed-			Tor the			
	Saving, for wh						
	-	-	ustment based o	n .			
	the market val	,	astillelle based c	711			
- Reinvestment yield	Based on the risk-free curve Risk at 12/31/2017						
Maintenance expenses	- Based on inte						
	- Expressed in		icy				
	- Indexed to in						
	- There are no	exceptional e	expenses to be e	excluded			
Fees and comissions	In line with the	existing fee	structure				
Mortality, disability,	Tables based o	n the compan	ıy's				
surrenders and turnovers	own experience	e					
Cost of Capital							
- Capital requirement	100% SCR Solve	ency II (witho	ut limit of contr	act)			
- Annual cost	6% per annum	before taxes					
Tax rate	The one corres	ponding to th	e country and y	ear			
Stochastic asset	Consistent witl	h the market	using				
model (TVFOG)	implied volatili	ties in option	s on				
	swaps as of 12	/31/2017					
Exchange rate	Brazilian Real ((0.2515), Peru	uvian Sol (0.257	3)			

MCEV 2018

Risk free rates as 31/12/2018

	Euro	Brasil	Perú	México
1 año	-0,33%	6,35%	3,99%	8,80%
5 años	0,10%	8,61%	4,54%	8,55%
10 años	0,73%	9,02%	4,98%	8,93%
15 años	1,11%	8,75%	5,08%	9,34%
20 años	1,28%	8,33%	5,02%	9,72%

Interest rates on the EIOPA curve⁽¹⁾, except for the existing fixed-income assets
Saving, for which yields have been used in

Books with a credit risk adjustment based on the market value of assets

Based on the risk-free curve

Risk at 12/31/2018

- Based on internal studies
- Expressed in euros per policy
- Indexed to inflation
- There are no exceptional expenses to be excluded

In line with the existing fee structure

Tables based on the company's own experience

100% SCR Solvency II (without limit of contract) 6% per annum before taxes

The one corresponding to the country and year

Consistent with the market using implied volatilities in options on swaps as of 12/31/2018

Brazilian Real (0.2249), Peruvian Sol (0.2591) and Mexican peso (0.0444) to 12/31/2018

to 12/31/2017

Contents

- **EEV** analysis
- Willis Towers Watson opinion letter
- 3 Methodological appendix
- **4** Statistical appendix
- **5** Glossary

4

Breakdown of the value added by new business (VNB)

Breakdown by business line

	PVNB	PVNBI ⁽¹⁾		(2)	VNB/PVNBI		
	2017	2018	2017	2018	2017	2018	
Life Assurance:	3,975.4	3,832.7	391.0	309.2	9.8%	8.1%	
- Non bank channels	1,467.0	1,476.4	27.5	4.8	1.9%	0.3%	
- Bank channel	2,508.5	2,356.3	363.5	304.4	14.5%	12.9%	
Burial Assurance	121.0	56.5	37.1	-2.5	30.7%	-4.4%	
Mutual Funds	1,589.7	319.4	46.3	-1.4	2.9%	-0.4%	
Pension Funds	1,117.0	646.9	15.4	3.5	1.4%	0.5%	
- Non bank channels	588.8	348.1	2.9	-2.8	0.5%	-0.8%	
- Bank channel	528.3	298.8	12.5	6.4	2.4%	2.1%	
TOTAL	6,803.2	4,855.6	489.7	308.8	7.2%	6.4%	

Breakdown by distribution channel

	PVNBI ⁽¹⁾		VN	B ⁽²⁾	VNB/PVNBI		
	2017	2018	2017	2018	2017	2018	
Non bank channels	3,766.5	2,200.5	113.7	-2.0	3.0%	-0.1%	
Bank channels	3,036.7	2,655.1	375.9	310.8	12.4%	11. 7 %	
TOTAL	6,803.2	4,855.6	489.7	308.8	7.2%	6.4%	

⁽¹⁾ Present Value of New Business Incomes

⁽²⁾ Value added by New Business.



Breakdown of 2018 change in MCEV between ANAV and VIF⁽¹⁾

	ANAV	Value of in-force business ⁽¹⁾	TOTAL
Value in 2017 - Attributable to MAPFRE Group	1,885.3	2,899.8	4,785.1
Non controlling interests	711.0	1,854.5	2,565.5
Value in 2017	2,596.3	4,754.3	7,350.6
Changes in non economic assumptions	0.0	88.4	88.4
Changes in economic assumptions	13.0	5.3	18.3
Value added by new business	-66.6	386.8	320.2
Deviation of actual value from expectations	419.2	-720.9	-301.8
Others	-28.9	25.1	-3.8
Value added in 2018	336.7	-215.4	121.3
Changes in the model	19.1	7.9	26.9
Additions	16.9	41.0	57.9
Dividends paid and other items	-793.5	0.0	-793.5
Changes in exchange rates	-49.4	-197.1	-246.5
Value in 2018	2,126.1	4,390.6	6,516.7
Non Controlling Interests	501.1	1,481.4	1,982.4
Value in 2018 - Attributable to MAPFRE Group	1,625.0	2,909.3	4,534.3
RoEV ⁽²⁾			1.7%

Breakdown of the sensitivity analysis

Sensitivity of the Market Consistent Embedded Value

	SPAIN LIFE	SPAIN BURIAL	MALTA MSV	BRASIL LIFE	PERU LIFE	PORTUGAL LIFE	MÉXICO LIFE
Impact of:							
- 100bp increase in interest rates	-172.2	-87.3	-1.6	-85.3	-2.9	-1.6	-2.0
- 10% decrease in the value of stocks and real estate	-53.2	0.0	-4.7	1.0	-5.8	-0.7	0.0
- 10% decrease in expenses	66.7	70.2	1.7	22.6	3.8	1.1	0.6
- 10% decrease in the lapse rate	179.3	64.3	0.6	1.3	3.9	2.7	3.5
- 5% decrease in mortality and morbidity	-2.0	117.8	2.0	52.1	1.0	0.4	0.5
- 100bp decrease in interest rates	134.7	90.1	-4.1	91.8	2.0	0.6	1.6

Sensitivity of the value added by new business

	SPAIN LIFE	SPAIN BURIAL	MALTA MSV	BRASIL LIFE	PERU LIFE	PORTUGAL LIFE	MÉXICO LIFE
Impact of:							
- 100bp increase in interest rates	-9.1	0.3	0.3	0.8	1.8	0.2	0.2
- 10% decrease in the value of stocks and real estate	0.0	0.0	-0.8	0.0	0.0	0.0	0.0
- 10% decrease in expenses	7.7	0.0	0.1	2.0	0.7	0.2	0.1
- 10% decrease in the lapse rate	21.4	0.2	0.1	0.2	0.7	0.7	0.2
- 5% decrease in mortality and morbidity	3.1	0.1	-0.3	5.1	0.1	0.2	0.1
- 100bp decrease in interest rates	7.6	-0.6	-1.4	-0.8	-2.4	-0.2	-0.2



Reconciliation of the Adjusted Net Asset Value (ANAV)

Consolidated shareholders equity for MAPFRE Group ⁽¹⁾ as at 31/12/2018 (IFRS)	2,754.1
Unrealised gains (losses)	-72.6
- of which: property	78.6
- of which: financial assets	-151.1
Donations and dividends	-33.3
Intangible assets	-558.3
Commissions and other acquisition costs net of taxes	-24.9
Other	61.1
Consolidated Adjusted Net Asset Value for MAPFRE Group as at 31/12/18 (2)	2,126.1
Non Controlling Interests	501.1
Consolidated adjusted shareholders' equity for MAPFRE Group as at 31/12/18	1,625.0

¹⁾ It refers to the Own Funds of the covered business included in the MCEV, not to the total of Own Funds of the MAPFRE Group.

Statistical appendix



Share of the parent company in the MCEV

	MAPFRE Group	Non Controlling Interests
ANAV		
ANAV	1,625.0	501.1
VIF		
NON BANK CHANNELS	2,046.5	20.9
BANK CHANNELS	862.8	1,460.4
TOTAL	2,909.3	1,481.3
MCEV 2018	4,534.3	1,982.4

Share of the parent company in the Value added by New Business (VNB)

	MAPFRE Group	Non Controlling Interests
Value added by new business		
NON BANK CHANNEL	5.9	1.4
BANK CHANNELS	99.5	202.0
VNB 2018	105.4	203.4

Content

- **EEV** analysis
- Willis Towers Watson opinion letter
- 3 Methodological appendix
- Statistical appendix
- **5** Glossary

- The Market Consistent Embedded Value Principles or "MCEVP" are the principles that establish the methodology that must be applied in order to calculate the Market Consistent Embedded Value. The MCEVP were agreed upon by the CFOs of the multinational European insurers belonging to the "CFO Forum" in order to increase the comparability and transparency of the embedded value calculations carried out by insurance companies. The document that contains the MCEVP can be obtained at the following Internet address: www.cfoforum.nl.
- The Adjusted Net Asset Value or "ANAV" is equal to the shareholders' equity as defined under IFRS adjusted for: unrealised gains or losses belonging to shareholders; committed donations and dividends; goodwill; deferred expenses; and any other item needed to calculate the economic capital.
- Financial Options and Guarantees or "FOG" are those features of the covered business conferring potentially valuable guarantees underlying, or options to change, the level or nature of policyholders' benefits and exercisable at the discretion of policyholders, whose potential value is impacted by the performance of financial variables.
- The Value of an Option is composed of two elements: the Intrinsic Value and the Time Value. In the case of a call option, the intrinsic value is equal to the difference between the price of the underlying asset and the strike price of the option (in the case of a put option the order of the difference is inverted). The intrinsic value cannot be less than zero. The time value is equal to the difference between the total value and the intrinsic value and it is ascribed to the potential for benefits under the option to increase in value prior to expiry.
- The Present Value of Future Profits or "PVFP" is determined as the present value of future statutory profits which are expected to be generated from the existing business in force at the valuation date, after tax and discounted using the risk free curve. Investment returns for existing business have been calculated on the basis of the risk free curve, except for existing fixed interest assets backing Life-Savings business, where book returns adjusted for credit risk and defaults rates have been used. PVFP includes the intrinsic value of financial options and guarantees granted to the insured.

- The Cost of Capital or "CoC" represents an allowance for frictional costs, non-hedgeable risks as well as unexpected credit risk which has not been considered in the value of in-force business. The CoC used in the calculation of the MCEV was measured on the basis of an amount of capital equal to 100% of the minimum regulatory requirement.
- The Value of In-force Business or "VIF" is equal to: PVFP TVFOG CoC
- The Market Consistent Embedded Value or "MCEV" is the embedded value calculated in accordance with "Market Consistent Embedded Value Principles". MCEV is equal to: ANAV + VIF
- Changes in Assumptions are changes in the future experience assumed in the calculation of the present value of in-force business, including economic, expense, lapse and mortality assumptions.
- The Expected Return on the Beginning of the Year Embedded Value is equal to the actual after-tax investment return on the beginning-of-the-year adjusted net asset value less the cost of capital, plus the return, at the discount rate, on the beginning-of-the-year value of the in-force business and capital.
- The Deviation of Actual Value from Expectations arises mainly from the variance between the actual experience and the assumed experience used to calculate the beginning-of-the-year embedded value.
- The Return on Embedded Value or "RoEV" is obtained by dividing the value added in the year by the embedded value at the close of the previous year, adjusted for changes in the model.

- New Business is defined as: in the case of Life assurance, single, extraordinary and regular premiums from policies written in the year, as well as extraordinary contributions to existing policies not already considered in the valuation of the in-force business; in the case of mutual funds, new contributions; in the case of pension funds, single, extraordinary and regular contributions from new participants, as well as extraordinary contributions from existing participants.
- The Present Value of New Business Income or "PVNBI" corresponds to: in the case of Life assurance, the present value of received and expected premiums from new business; in the case of mutual funds, contributions received in the year; and in the case of pension funds, contributions received in the year and expected from new business.
- The Value added by New Business or "VNB" is the intrinsic value added by new business in the period, net of acquisition expenses, TVFOG and CoC, valued at year-end using the assumptions applicable at that point in time.



Disclaimer

This document is purely informative. Its content does not constitute, nor can it be interpreted as, an offer or an invitation to sell, exchange or buy, and it is not binding on the issuer in any way. The information about the plans of the Company, its evolution, its results and its dividends represents a simple forecast whose formulation does not represent a guarantee with respect to the future performance of the Company or the achievement of its targets or estimated results. The recipients of this information must be aware that the preparation of these forecasts is based on assumptions and estimates, which are subject to a high degree of uncertainty, and that, due to multiple factors, future results may differ materially from expected results. Among such factors, the following are worth highlighting: the development of the insurance market and the general economic situation of those countries where the Group operates; circumstances which may affect the competitiveness of insurance products and services; changes in the basis of calculation of mortality and morbidity tables which may affect the insurance activities of the Life and Health segments; frequency and severity of claims covered; effectiveness of the Groups reinsurance policies and fluctuations in the cost and availability of covers offered by third party reinsurers; changes in the legal environment; adverse legal actions; changes in monetary policy; variations in interest rates and exchange rates; fluctuations in liquidity and the value and profitability of assets which make up the investment portfolio; restrictions in the access to third party financing.

It is possible that for reasons of rounding there is some mismatch in the first decimal between different tables or graphs throughout the presentation.

MAPFRE S.A. does not undertake to update or revise periodically the content of this document.