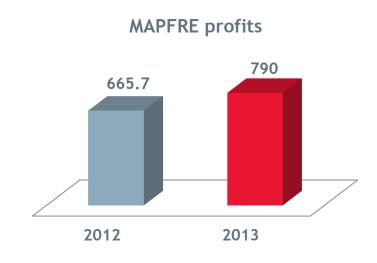




#### MAPFRE's results are excellent: 790 million euros in profits

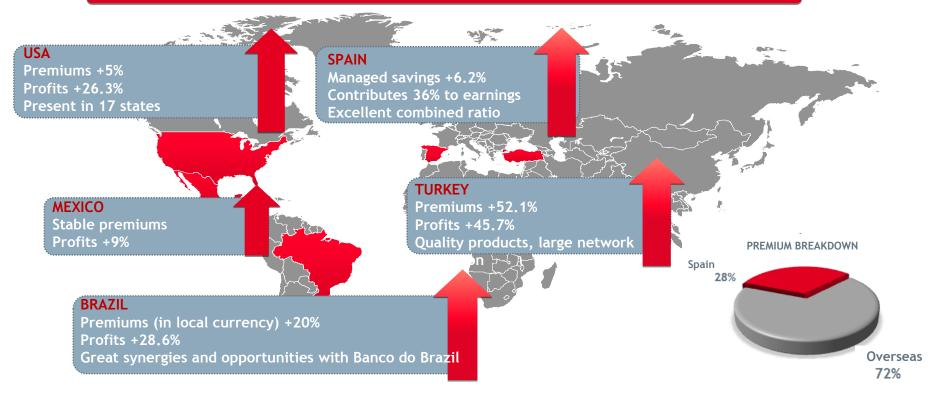
	2012	2013	▲%
Consolidated revenues	25,301.2	25,889.3	+2.3
Premiums	21,579.8	21.835.5	+1.2
Attributable profit	665.7	790.5	+18.7
Combined ratio*	95.4	96.1	+ 0.7 p.p.



In constant currency terms, premiums would have risen 8.1% and earnings 26.3%



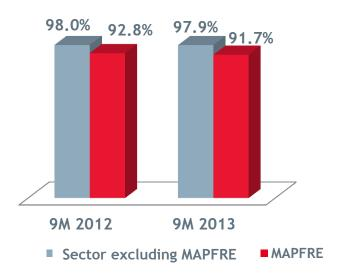
### MAPFRE is growing in its principal markets



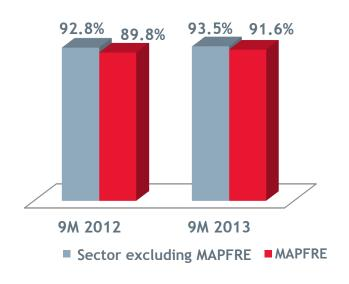


### Spain: The MAPFRE model maintains its leadership in profitability and costs

#### Automobile combined ratio



#### **Total Non-Life combined ratio**





### Quality growth: Managed savings have increased



#### Total assets





#### Excellent results in a year marked by a difficult economic environment

- Growth slowed in some markets
- Appreciation of euro against other currencies
- Sixth consecutive year of sustained contraction in the insurance market and intense competitive pressure in Spain

Decline slows in Spain at the start of the third quarter...



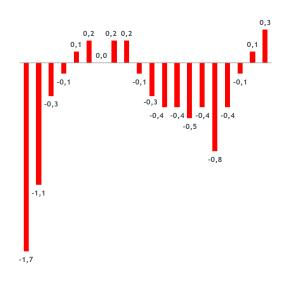
Several indicators suggest that the economic recovery is taking hold

**GDP** 

GDP has changed direction

Employment is no longer falling

The markets are regaining their confidence in the Spanish economy (risk premium <200)





# Premiums: Non-Life market shares

Countries	%
USA (Massachusetts)	29.0
Spain	15.3
Brazil	14.7
Peru	14.7
Puerto Rico	14.1
Chile	11.2
Turkey	5.0



#### Excellent results that will benefit shareholders

- The dividend for 2013 will rise by 18%
- More than 400 million euros in dividends will be distributed against the 2013 results
- With one of the highest payouts (50.6%) in MAPFRE's history





#### **Institutional Acknowledgements and Distinctions**



Among the most admired companies in the world:

Forbes - ranked 399

Fortune - ranked 405



Named in the MERCO Report (Spain) as one of the 10 most valued companies (position 8), and among the top 20 companies to work for, (position 16)

# **Interbrand**

MAPFRE is the Spanish brand that has gained the most value according to Interbrand

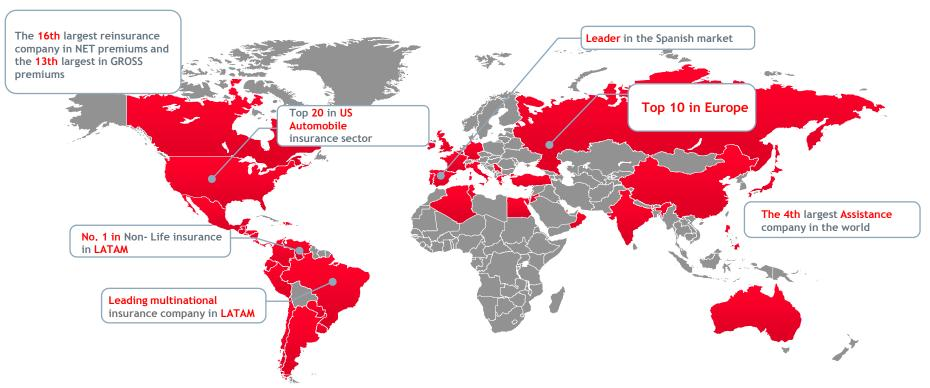




Forms part of the Dow Jones Sustainability (DJSI) index and the FTSE4GOOD and FTSE4GOOD IBEX indices



# GLOBAL INSURANCE COMPANY: FIVE CONTINENTS - 47 COUNTRIES - MORE THAN 23 MILLION CLIENTS





# MAPFRE has achieved solid results in a complex environment

- MAPFRE's leadership and global strategy have strengthened its results
- Growth in all main markets despite the crisis in Spain and the appreciation of the euro against other currencies
- Excellent combined ratio (96.1%)
- Highly profitable group investment
- Strength and growth





# How have we managed it?

#### Thanks to our business model

- New strategies for new challenges
- Focused on clients
- Globalization of the MAPFRE model to improve efficiency
- Simplification of corporate structure





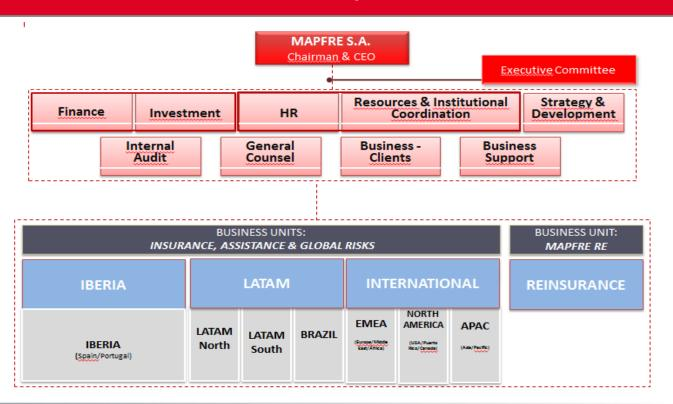
# New structure means a stronger competitive edge...

- Reinforcement and creation of new corporate areas:
  Business & Clients and Operations
- Regionalization of the business
- Optimization and flexibility
- Focus on the insurance business





# ... and simplification





#### This will allow us to:

Consolidate our leadership in Spain





Grow in strategic markets such as the USA, Mexico, Brazil and Turkey

Maximize growth
potential in areas such
as Europe and Southeast
Asia





# and place us in a prime position to continue expanding in 2014

- Well placed to partner clients on the road to recovery
- Firm commitment and business development plan in the world's largest market: the USA
- Strength in the bancassurance channel:
  Banco do Brasil
  Bankia





# **BANKIA:** Greater capacity to reach clients

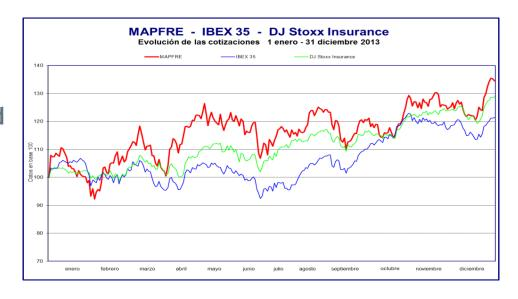
- MAFPRE: exclusive bancassurance provider
- Every line of business
- Joint business plan
- **1,900** offices
- Operation financed with own resources





# Constantly creating value for our shareholders

- Dividend growth of 18% in 2013
- Shares gain 34.5% compared with IBEX average of 21.4%





# Vision, Mission and Values

MAPFRE aims to be the most trusted global insurance company.

We are a multinational team that strives constantly to improve services and develop the best possible relationship with our clients, distributors, suppliers, shareholders and society in general.

Our values are: solvency, integrity, excellence in service, innovation for leadership and a committed team.





#### Disclaimer

This document is purely informative. Its content does not constitute, nor can it be interpreted as, an offer or an invitation to sell, exchange or buy, and it is not binding on the issuer in any way. The information about the plans of the Company, its evolution, its results and its dividends represents a simple forecast whose formulation does not represent a guarantee with respect to the future performance of the Company or the achievement of its targets or estimated results. The recipients of this information must be aware that the preparation of these forecasts is based on assumptions and estimates, which are subject to a high degree of uncertainty, and that, due to multiple factors, future results may differ materially from expected results. Among such factors, the following are worth highlighting: the development of the insurance market and the general economic situation of those countries where the Group operates; circumstances which may affect the competitiveness of insurance products and services; changes in the basis of calculation of mortality and morbidity tables which may affect the insurance activities of the Life and Health segments; frequency and severity of claims covered; effectiveness of the Groups reinsurance policies and fluctuations in the cost and availability of covers offered by third party reinsurers; changes in the legal environment; adverse legal actions; changes in monetary policy; variations in interest rates and exchange rates; fluctuations in liquidity and the value and profitability of assets which make up the investment portfolio; restrictions in the access to third party financing.

MAPFRE S.A. does not undertake to update or revise periodically the content of this document.





# **Contents**

MAPFRE in 2013

......

2013 PROGRESS



# A few basic figures: Results

	2012	2013	%
CONSOLIDATED REVENUES	25,301.2	25,889.3	+ 2.3
PREMIUMS	21,579.8	21,835.5	+ 1.2
ATTRIBUTABLE PROFIT	665.7	790.5	+ 18.7
NON-LIFE COMBINED RATIO	95.4	96.1	+ 0.7 p.p.



# A few basic figures: Balance Sheet and Managed Savings

	2012	2013	%
NET EQUITY <sup>(1)</sup>	10,136.3	9,893.7	- 2.4
TOTAL ASSETS	56,983.2	56,825.8	- 0.3
MANAGED SAVINGS (2)	31,035.1	-	+ 8.4
SOLVENCY MARGIN	261.0%	246.5%	

<sup>1)</sup> Includes minority interests

<sup>2)</sup> Includes technical provisions for Life Insurance, Mutual Funds and Pension Funds



#### Investments at Market Value

		% of total	_0.0	
Treasury	1,018.0	2.6	1,162.8	2.9
Real Estate	2,414.3	6.1	2,330.9	5.8
Equity and Mutual Funds	1,873.9		2,165.4	5.4
Fixed Income	31,238.6	78.6	31,200.0	77.2
Other Investments	3,219.0	8.0	3,515.7	8.7
TOTAL	39,763.7		40,374.8	100.0



# Highlights in 2013

Growth in Non-Life insurance, and an excellent combined ratio, reflecting strong cost reduction in Spain.

Improved Life insurance technical financial result in a context of reduced volume.

Significant reduction in non-recurring items.

Balance sheet diversification has facilitated mitigating against strong euro appreciation, particularly in relation to Latin American currencies and the Turkish lira.

- Financial debt has been reduced, bringing the Net Equity/Debt ratio to almost 6x.
- Clear financial horizon: syndicated loan facilities of 750 million euros readily available, repayable in June 2018.



# **Broad international penetration**

	SPAIN	OTHER COUNTRIES	TOTAL
COUNTRIES	1	46	47
EMPLOYEES	10,503	25,777	36,280
MAPFRE OFFICES	3,114	2,409	5,523
BANCASSURANCE OFFICES	3,273	5,503	8,776
INTERMEDIARIES	13,767	54,440	68,207



# **Contents**

MAPFRE in 2013

......

**2** 2013 PROGRESS



# Revenues (1)

	2012	2013	%
Premiums	19,081	18,914.9	- 0.9
Accepted Reinsurance Premiums	2,498	2,920.6	+ 16.9
Investment Income	3,007	3,288.1	+ 9.3
Other	715	765.7	+ 7.1
TOTAL REVENUES	25,301	25,889.3	+ 2.3
Contributions to Pension Funds (2)	620	677.0	+ 9.3
TOTAL OPERATIONS	25,921	26,566.3	+ 2.5

<sup>1)</sup> Consolidated Revenues

<sup>2)</sup> Includes Bancassurance agreements



# Breakdown of Premiums (1)

	2012	% of total	2013	% of total
Overseas	15,556.7	67.4	16,846.3	71.5
Spain	7,507.6	32.6	6,707.7	28.5
TOTAL	23,064.3	100.0	23,554	100.0

# Spain Insurance: Non-Life Entities

PREMIUMS	2012	2013	%
FAMILIAR	3,715.1	3,693.2	- 0.6
Car	2,224.5	2,056.4	- 7.6
Home	638.2	637.0	- 0.2
Health	402.0	399.8	- 0.5
Burial	270.4	279.7	+ 3.4
Other	180.0	183.6	+ 2.0
EMPRESAS	715.0	642.8	- 10.1
TOTAL NON-LIFE	4,430.1	4,336.0	- 2.1

# Spain Insurance: Life and Savings Entities

	2012	2013	%
PREMIUMS			
Life	3,077.5	2,508.4	- 18.5
MANAGED SAVINGS			
Life Technical Provisions	18,634.4	19,503.5	+ 4.7
Pension Funds	5,105.9	5,372.3	+ 5.2
Mutual Funds and Managed Portfolios	2,543.2	3,027.2	+ 19.0
TOTAL	26,283.5	27,903.0	+ 6.2



# Premiums: market shares in Spain

	2013
Automobile	20.5%
Health	18.8%
Other Non-Life	16.3%
TOTAL NON-LIFE	15.3%
LIFE	9.6%
TOTAL MARKET	12.7%



# Managed savings: market share in Spain

	2013
Life Provisions	11.3%
Mutual Funds	1.3%
Pension Funds	5.8%



#### International Insurance

PREMIUMS	2012	2013	%
MAPFRE AMÉRICA	8,649.1	8,886.9	+ 2.7
MAPFRE INTERNACIONAL (1)	2,184.8	2,532.1	+ 15.9
INTERNATIONAL INSURANCE	10,833.9	11,419.0	+ 5.4

#### Main Markets:

BRAZIL	4,761.4	5,036.1	+ 5.8 (20.4% in local currency)
UNITED STATES	1,513.9	1,543.2	+ 1.9 (5.0% in local currency)



# **Global Businesses**

PREMIUMS	2012	2013	%
MAPFRE GLOBAL RISKS	1,115.2	1,118.8	+ 0.3
MAPFRE RE	2,844.5	3,253.7	+ 14.4
MAPFRE ASISTENCIA (1)	928.2	1,130.2	+ 21.8
GLOBAL BUSINESSES	4,887.9	5,502.7	+ 12.6



# Premiums: Market shares in principal markets

Country	%
USA (Massachusetts)	29.0
Spain	15.3
Brazil	14.7
Puerto Rico	14.7
Peru	14.1
Chile	11.2
Turkey	5.0





#### Disclaimer

This document is purely informative. Its content does not constitute, nor can it be interpreted as, an offer or an invitation to sell, exchange or buy, and it is not binding on the issuer in any way. The information about the plans of the Company, its evolution, its results and its dividends represents a simple forecast whose formulation does not represent a guarantee with respect to the future performance of the Company or the achievement of its targets or estimated results. The recipients of this information must be aware that the preparation of these forecasts is based on assumptions and estimates, which are subject to a high degree of uncertainty, and that, due to multiple factors, future results may differ materially from expected results. Among such factors, the following are worth highlighting: the development of the insurance market and the general economic situation of those countries where the Group operates; circumstances which may affect the competitiveness of insurance products and services; changes in the basis of calculation of mortality and morbidity tables which may affect the insurance activities of the Life and Health segments; frequency and severity of claims covered; effectiveness of the Groups reinsurance policies and fluctuations in the cost and availability of covers offered by third party reinsurers; changes in the legal environment; adverse legal actions; changes in monetary policy; variations in interest rates and exchange rates; fluctuations in liquidity and the value and profitability of assets which make up the investment portfolio; restrictions in the access to third party financing.

MAPFRE S.A. does not undertake to update or revise periodically the content of this document.