An introduction to







Key aspects

Appendix

Calendar and contacts





A profile of MAPFRE



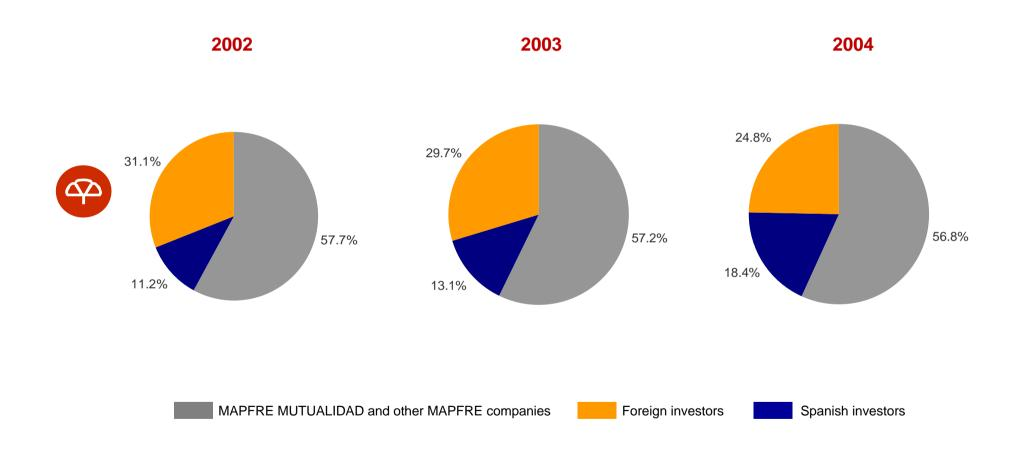
- Spain's leading insurance group, with a 14.3% market share⁽¹⁾.
- Strongest brand name and widest distribution network of any Spanish insurer.
- One of the largest insurance groups in Latin America, present in 12 countries.
- Strategic alliance with CAJA MADRID, Spain's 4th largest financial institution.
- Financial strength ratings of 'A+ (superior)/positive outlook' by AM Best and 'AA/stable outlook' by Standard & Poor's.
- CORPORACIÓN MAPFRE, the Group's main listed holding company, allows investors to share in MAPFRE's growth.

1) Source: ICEA, figures as of December 2004.



CORPORACIÓN MAPFRE: Shareholding structure







MAPFRE MUTUALIDAD



- MAPFRE MUTUALIDAD is the main shareholder of CORPORACION MAPFRE and, together with it and their respective subsidiaries, forms MAPFRE, the leading insurance group in the Spanish market.
- It is the largest Motor insurer in Spain, with an 18.9% market share in 2004 (20.2% taking into account MAPFRE as a whole).
- It is distinguished by its focus on technical profitability, which is based on:
 - Tariffs that reflect risks underwritten;
 - The internalisation of activities such as adjusting and medical services;
 - CESVIMAP, its research center for the study of methods to ensure top-quality car repairs at the lowest possible cost.
- MAPFRE MUTUALIDAD has consistently achieved an underwriting profit.
- In 2004, its solvency margin was equal to 6.5x the minimum legal requirement.

	2002	2003	2004	% 04/03
Premiums written	1,713.9	1,866.5	2,167.9	16.1%
Gross Result ⁽¹⁾	156.8	256.6	345.4	34.6%
Net Result	120.3	200.8	276.6	37.7%
Capital and reserves	900.5	1,104.3	1,417.3	28.3%
Loss ratio	77.1	76.0	74.5	
Expense ratio	14.5	14.4	14.3	
Combined ratio	91.6	90.4	88.8	
ROE	14.3	20.0	21.9	

 Before taxes, minority interest and amortisation of goodwill and portfolio acquisition costs.

Million euros

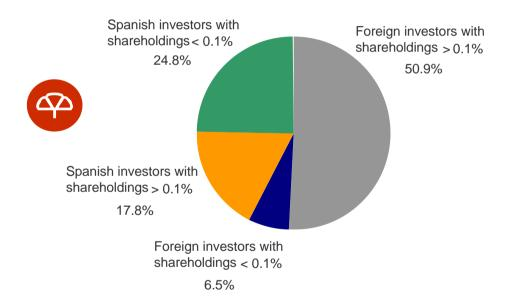


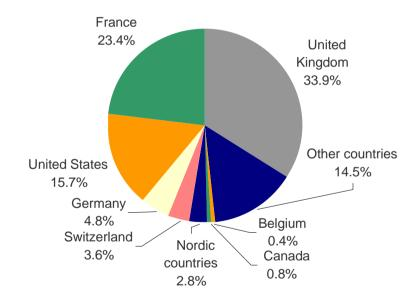




Breakdown of free float (43.2% of shareholders' equity as at 31.12.04)

Breakdown of foreign shareholdings by country (24.8% of equity as at 31.12.04)









CORPORACIÓN MAPFRE: International presence

AFRICA	Direct Insurance	Reinsurance	Assistance
Tunisia			
ASIA	Direct Insurance	Reinsurance	Assistance
Bahrain			
China			
Philippines			
EUROPE	Direct Insurance	Reinsurance	Assistance
Andorra			
Belgium			
France			
Germany			
Greece			
Hungary			
Irland			
Italy			
Luxembourg			
Portugal			
Russia			A
SPAIN	•		A
Turkey			
United Kingdom			

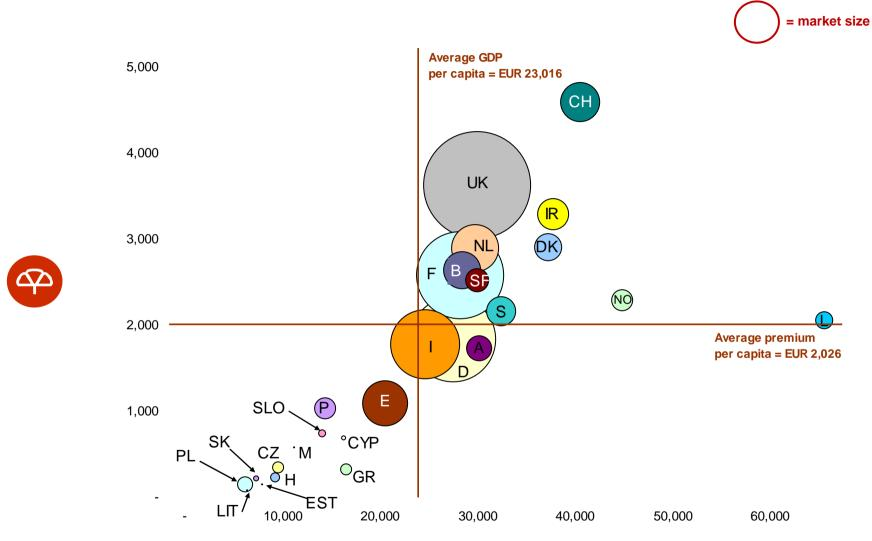
AMERICA	Direct Insurance	Reinsurance	Assistance
Argentina			
Bolivia			
Brazil			
Canada			
Chile			
Colombia			
Costa Rica			
Dominican Republic			
Ecuador			
El Salvador			
Guatemala			
Honduras			
Mexico			
Nicaragua			
Panama			
Paraguay			
Peru			
Puerto Rico			
U.S.A.			
Uruguay			
Venezuela			



Key aspects 7

A comparison of the European insurance markets





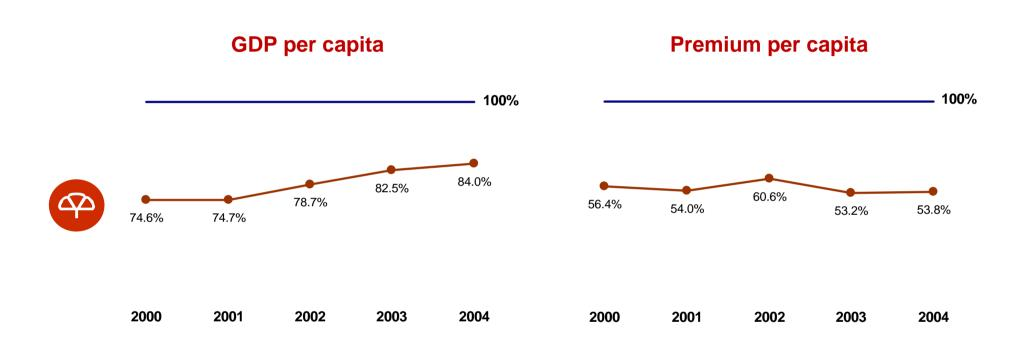
UK: United Kingdom; D: Germany; F: France; I: Italy; NL: Netherlands; E: Spain; CH: Switzerland; B: Belgium; S: Sweden; IR: Ireland; DK: Denmark; A: Austria; SF: Finland; NO: Norway; P: Portugal; L: Luxemburg; PL: Poland; GR: Greece; CZ: Czech Republic; H: Hungary; SLO: Slovenia; SK: Slovakia; CYP: Cyprus; M: Malta; LIT: Lithuania; EST: Estonia; Latvia: figures not available.

Source: own calculations using SIGMA 2/2005 data.



Spain: convergence with the EU/EEA





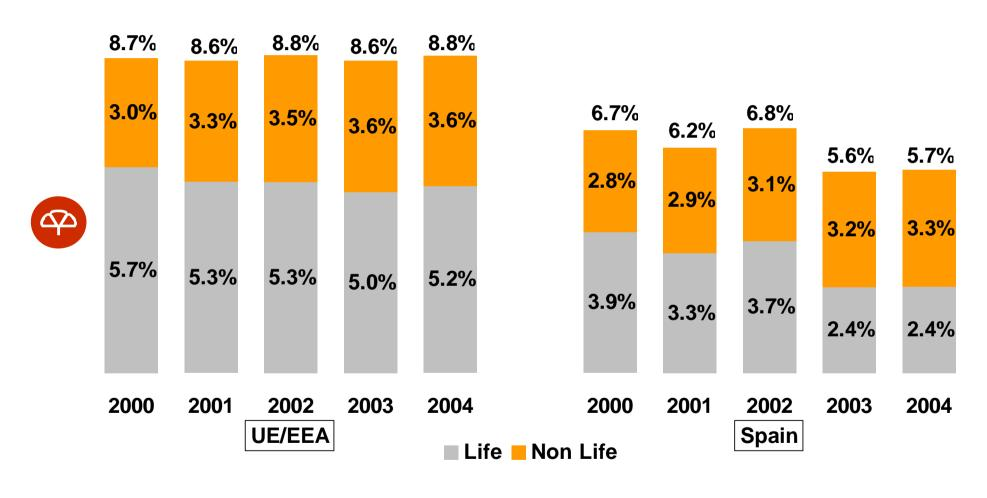
Spain as a % of the EU/EEA average

Source: own calculations using SIGMA data.



Spanish Market vs. EU/EEA: Penetration (premiums as a % of GDP)



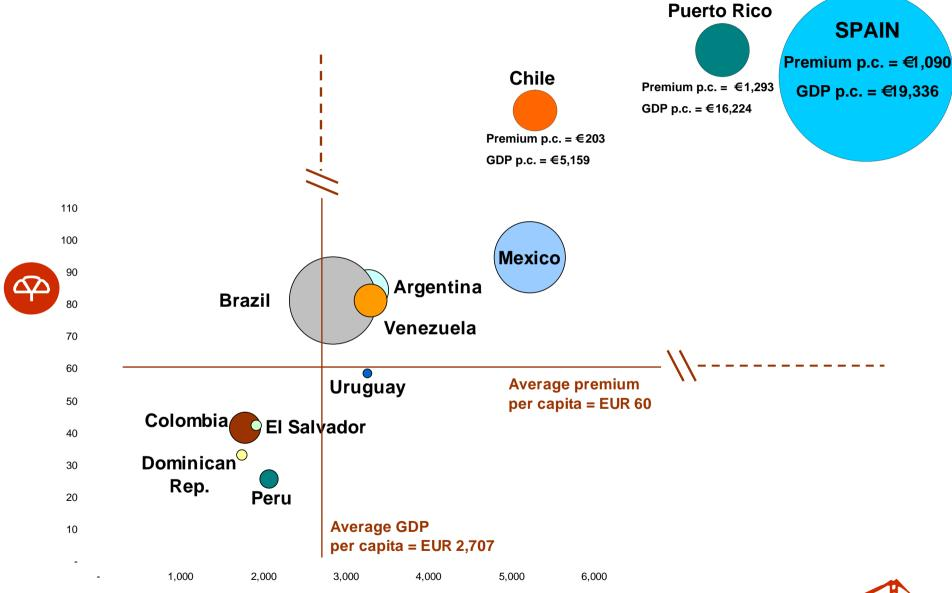


Source: own calculations using SIGMA data.



© CORPORACIÓN MAPFRE

A comparison of the Latin American insurance markets

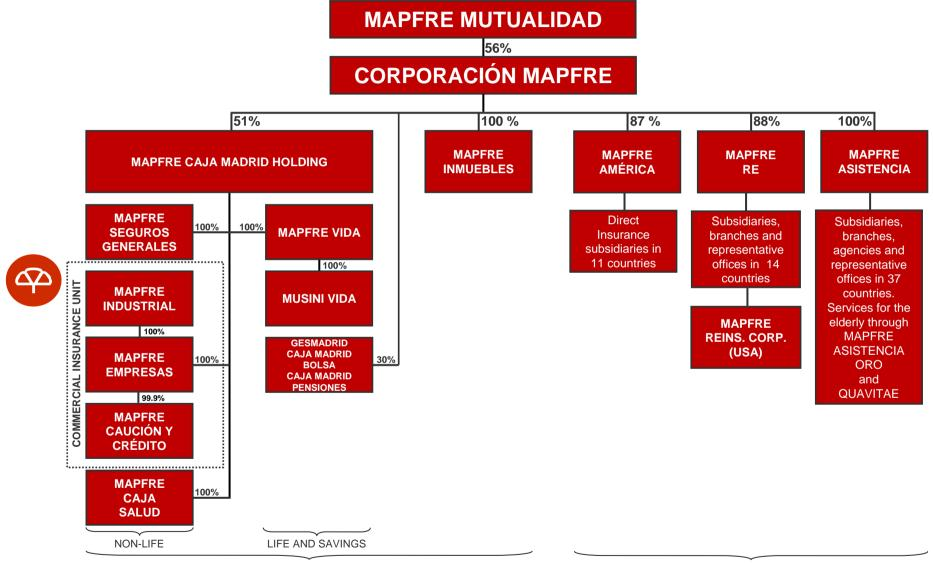


Source: own calculations using SIGMA 2/2005 data.



MAPFRE: Organisation chart



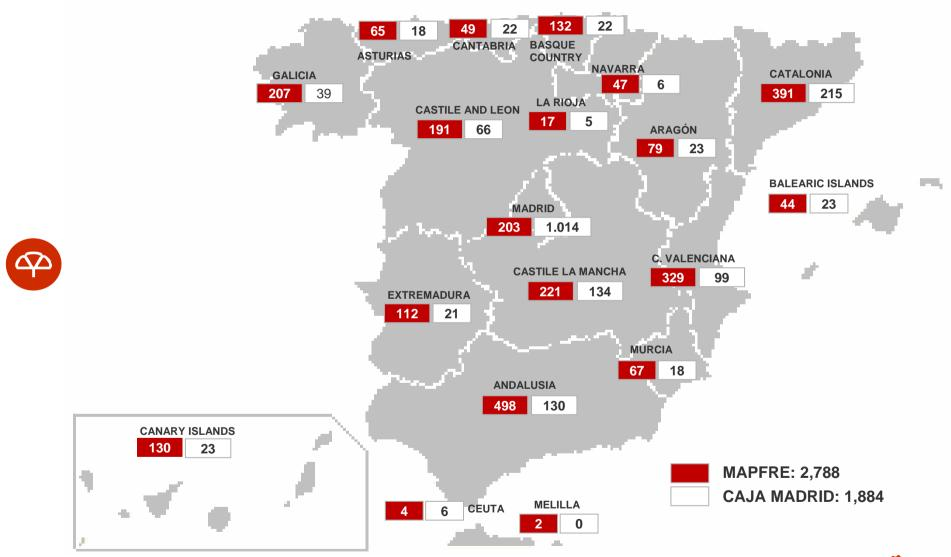


DOMESTIC BUSINESS

INTERNATIONAL BUSINESS

MAPFRE: Spanish distribution network - 2004

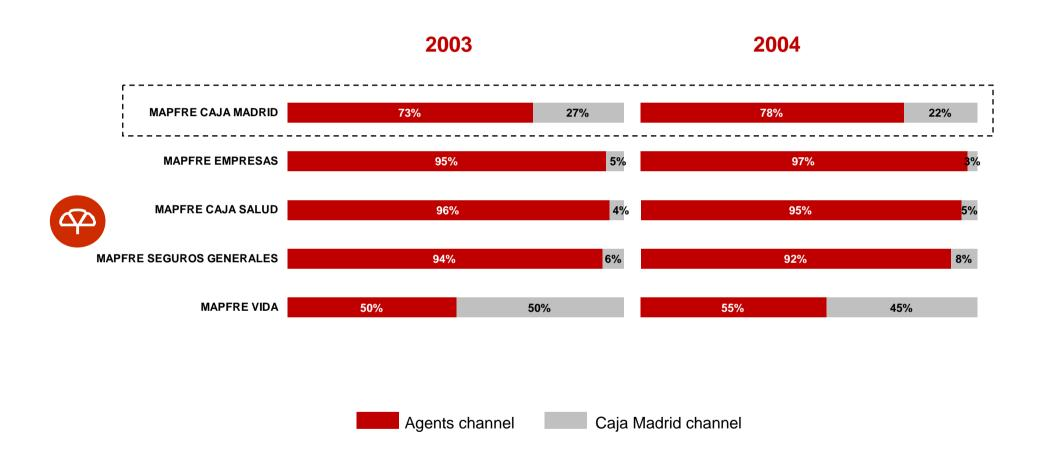






CORPORACIÓN MAPFRE:Sales by distribution channel in Spain







CORPORACIÓN MAPFRE:Distribution network in Latin America - 2004

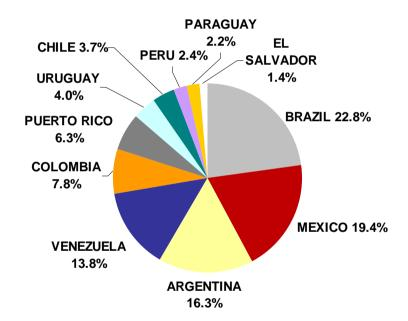


Breakdown of branches by type



	Direct	Delegated	Total
ARGENTINA	51	99	150
BRAZIL	94	116	210
CHILE	20	14	34
COLOMBIA	42	30	72
EL SALVADOR	4	9	13
MEXICO	51	128	179
PARAGUAY	9	11	20
PERU	17	5	22
PUERTO RICO	26	32	58
URUGUAY	6	31	37
VENEZUELA	88	39	127
TOTAL	408	514	922

Breakdown of branches by country

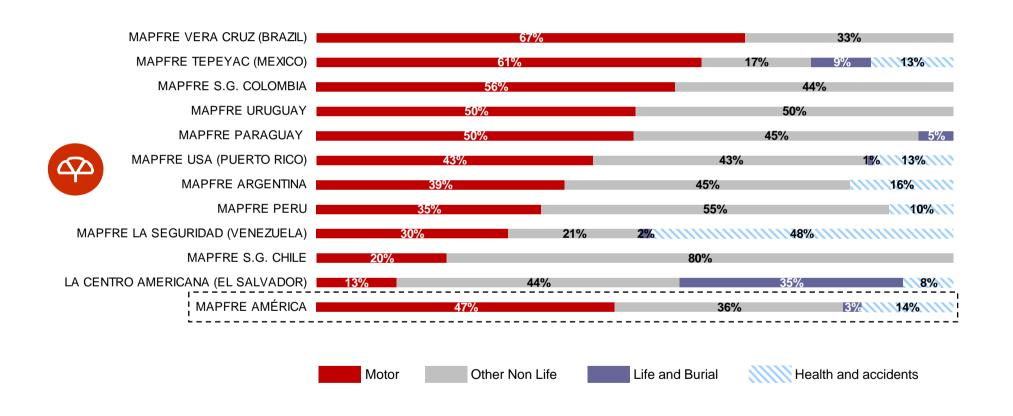




CORPORACIÓN MAPFRE:



Breakdown of premiums by class of business in Latin America - 2004

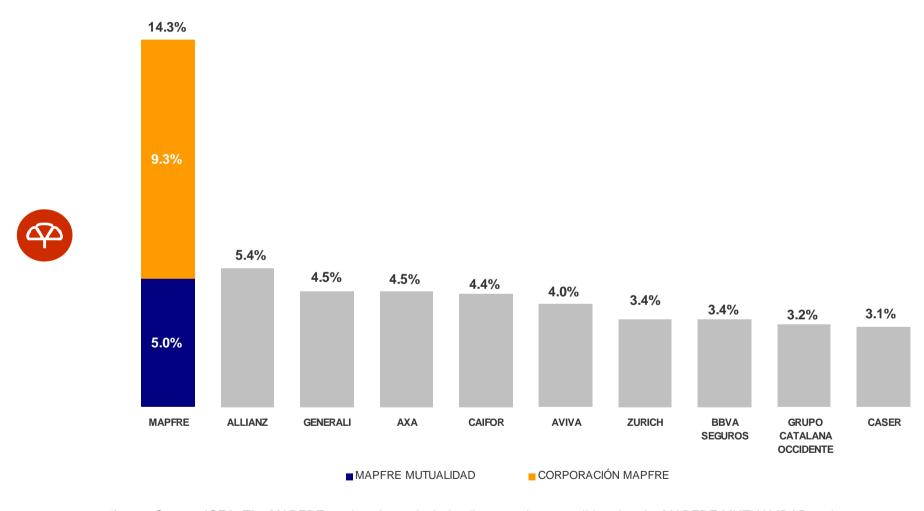




Key aspects 16

Market shares in Spain: Total Direct Insurance⁽¹⁾ - 2004



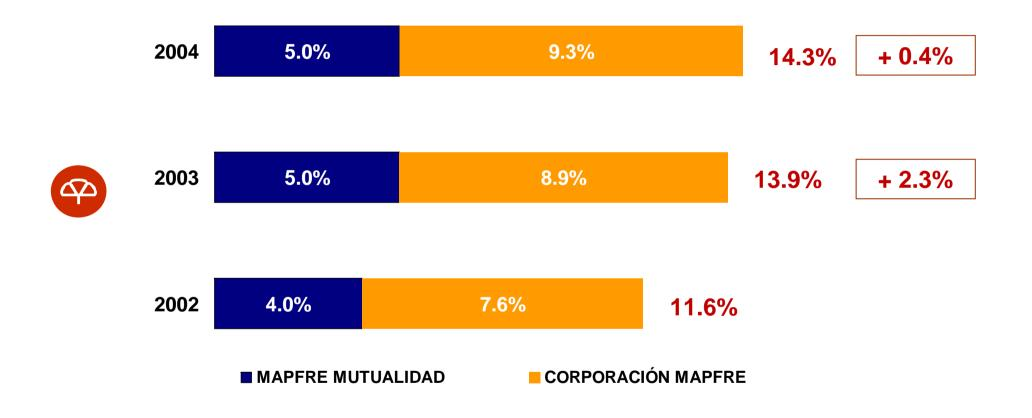


1) Source: ICEA. The MAPFRE market shares include all companies consolidated under MAPFRE MUTUALIDAD and CORPORACIÓN MAPFRE, respectively.



MAPFRE: Market share in Spain⁽¹⁾





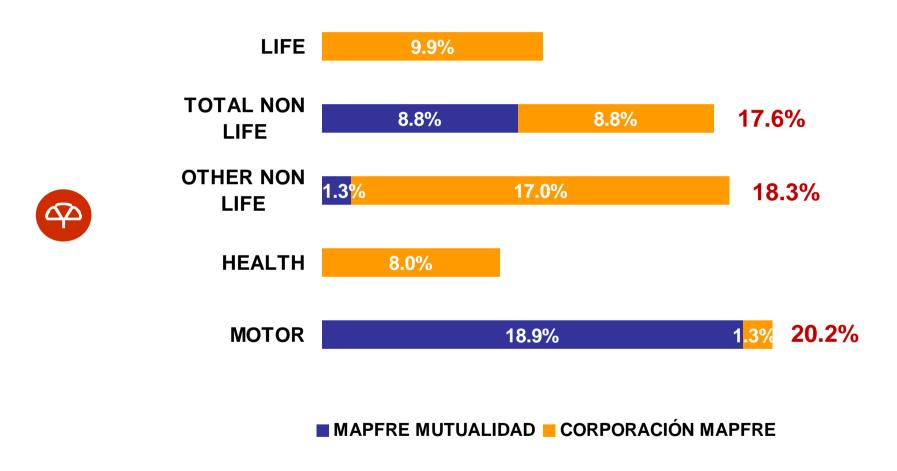
¹⁾ Source: ICEA. The MAPFRE market shares include all companies consolidated under MAPFRE MUTUALIDAD and CORPORACIÓN MAPFRE, respectively.



MAPFRE:

(A) CORPORACIÓN MAPERE

Market shares by branch of business in Spain in 2004⁽¹⁾

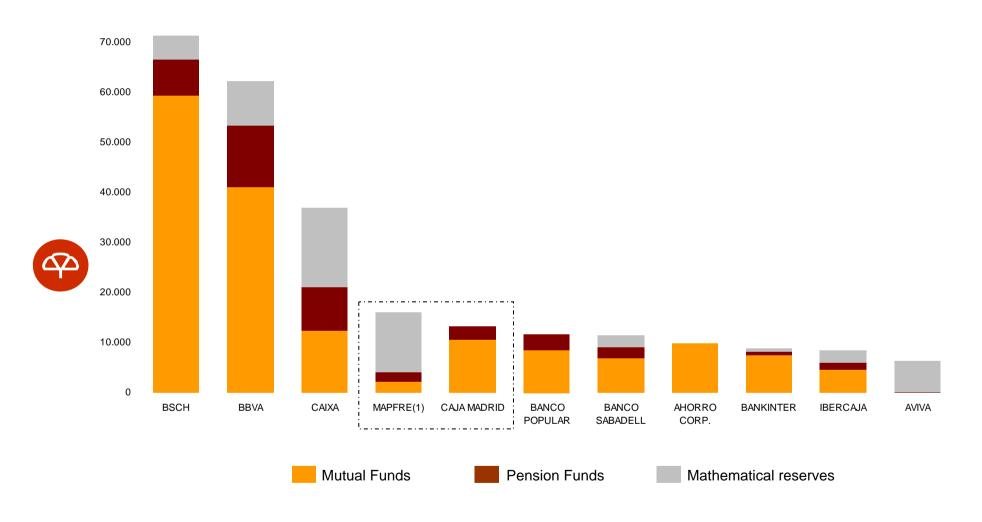


¹⁾ Source: ICEA. The MAPFRE market shares include all companies consolidated under MAPFRE MUTUALIDAD and CORPORACIÓN MAPFRE, respectively.



Funds under management: Ranking by groups - 2004





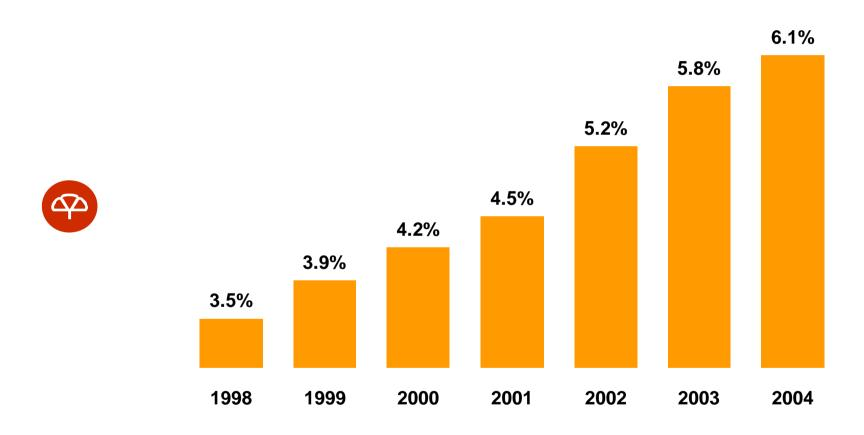
1) CORPORACIÓN MAPFRE has an indirect 51% stake in MAPFRE VIDA and its asset management subsidiaries and a direct 30% stake in CAJA MADRID's asset management subsidiaries.

Source: own calculations using ICEA and INVERCO data.



MAPFRE AMÉRICA: Share of the Latin American Non-life insurance market





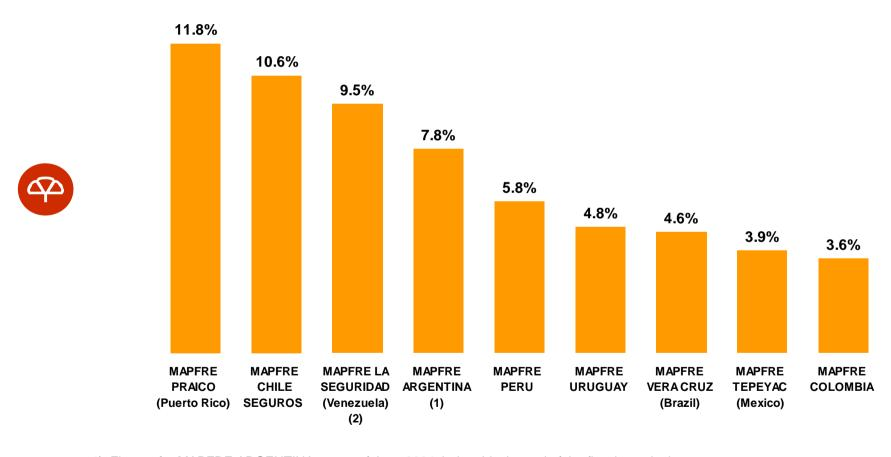
Source: Fundación MAPFRE Estudios. Figures for the countries in which MAPFRE AMÉRICA operates.



MAPFRE AMÉRICA:

CORPORACIÓN MAPERE

Non-life insurance market shares in Latin America - 2004

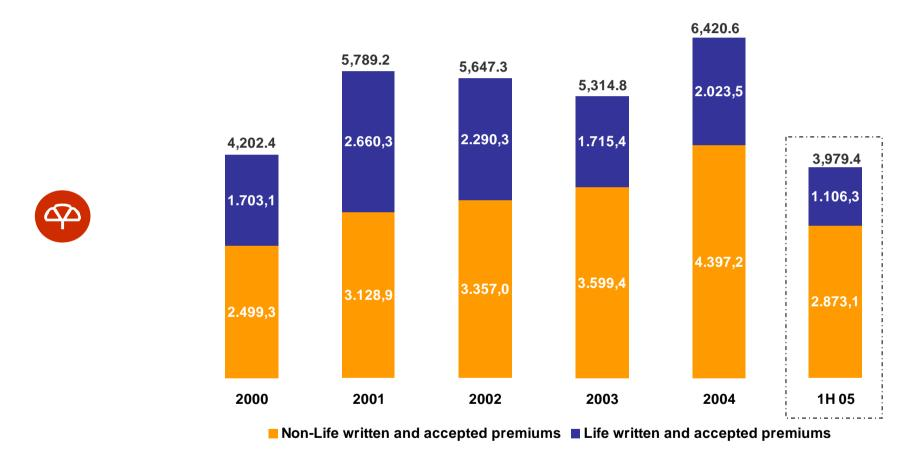


- 1) Figures for MAPFRE ARGENTINA are as of June 2004, being this the end of the fiscal year in that country.
- 2) Total market share (Life and Non-life)



CORPORACIÓN MAPFRE: Premiums



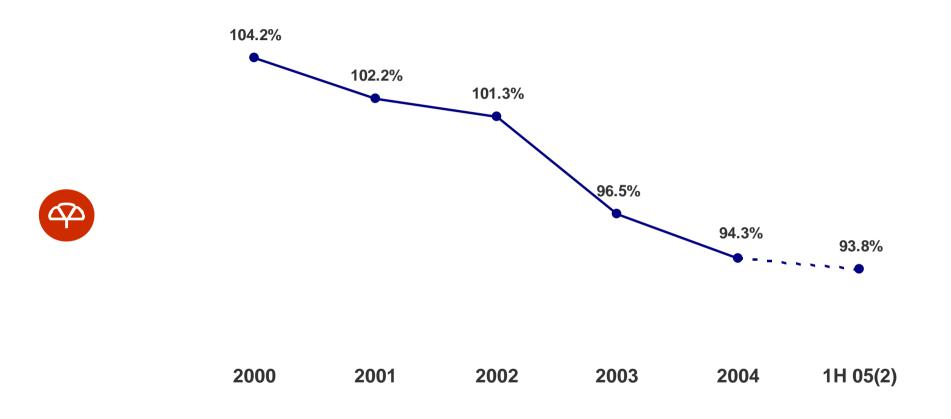




Key aspects 23

CORPORACIÓN MAPFRE: Combined ratio⁽¹⁾





Key aspects

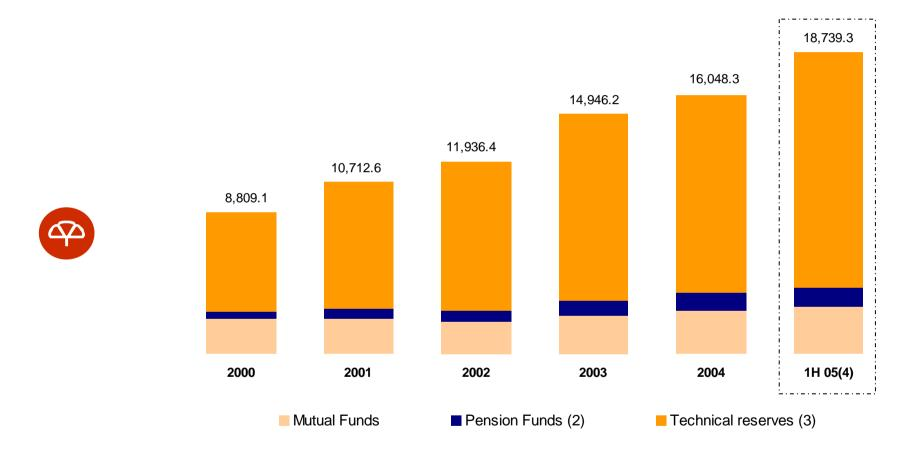
24

^{1) (}Net claims incurred + variation of other technical reserves + net operating expenses + profit sharing and returns – other technical income + other technical expenses) / Net premiums earned. Figures for the Non-life Technical account.

²⁾ Calculated under IFRS.

CORPORACIÓN MAPFRE: Managed savings⁽¹⁾





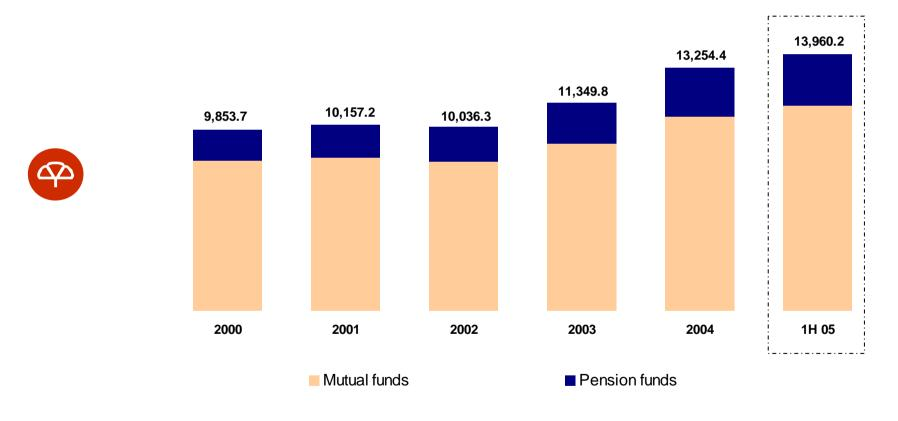
- Figures do not include funds managed by the asset management subsidiaries of CAJA MADRID.
- 2) Pension funds do not include 635.4, 663.8, 704.3 and 733.7 million euro in 2001, 2002, 2003 and 2004 respectively, corresponding to defined benefit funds entered into through a Life insurance contract.
- 3) Life insurance technical reserves.
- 4) Life insurance technical reserves calculated under IFRS.

Million euros



CAJA MADRID: Mutual and pension funds⁽¹⁾



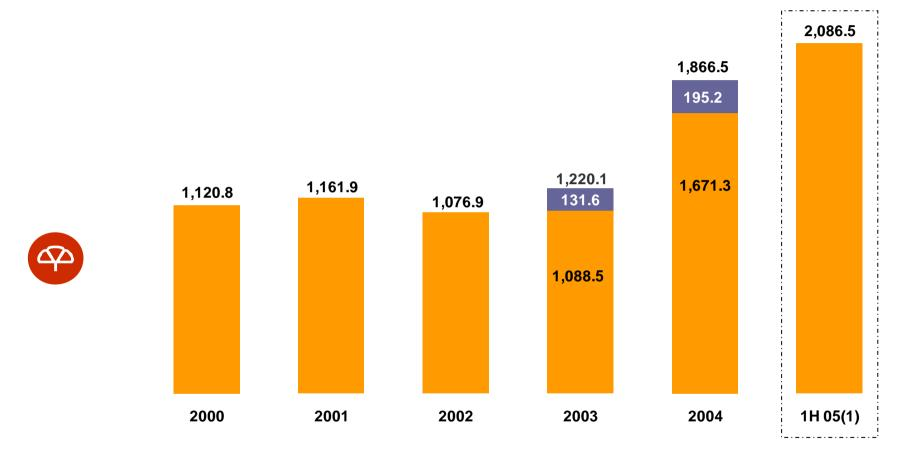


¹⁾ Funds managed by the asset management subsidiaries of CAJA MADRID in which CORPORACIÓN MAPFRE has a 30% direct shareholding.



CORPORACIÓN MAPFRE: Shareholders' equity





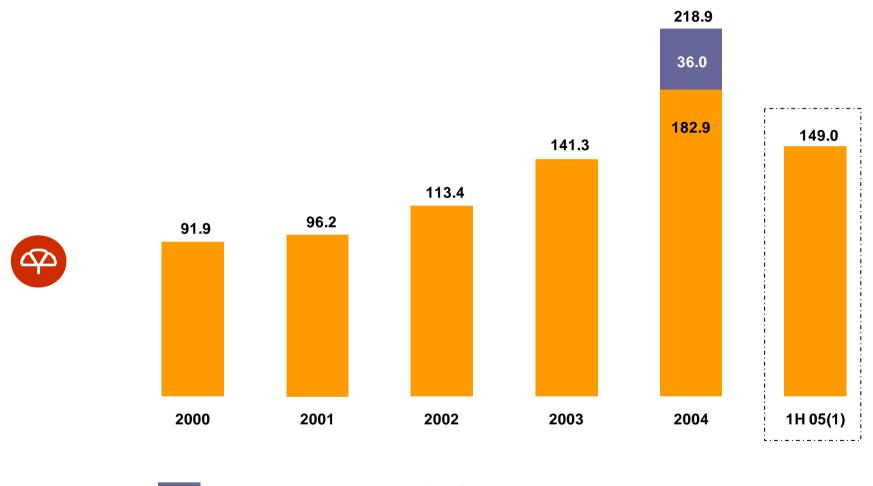
Increase due to the adoption of IFRS

Calculated under IFRS.

Million euros

CORPORACIÓN MAPFRE: Net profit





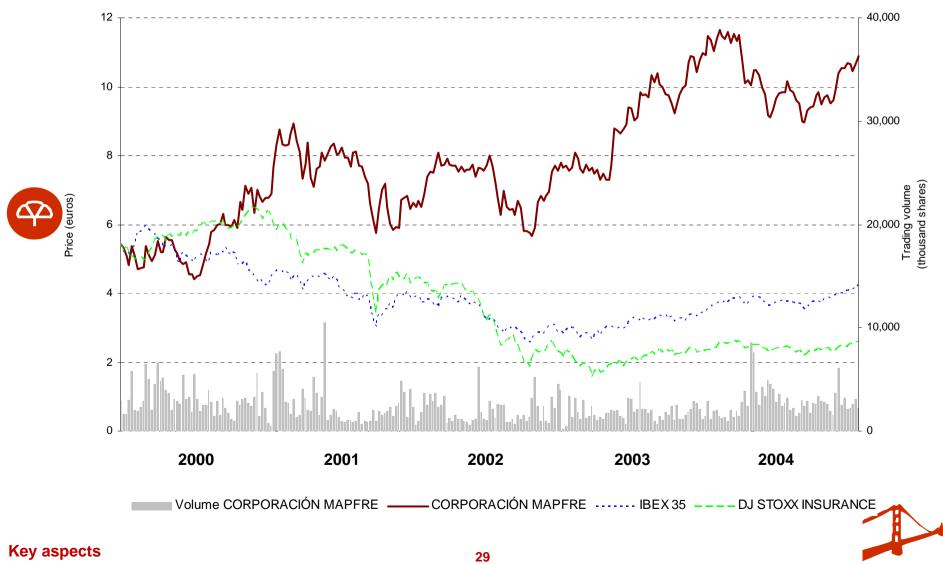
Increase due to the adoption of IFRS

Calculated under IFRS.

Million euros

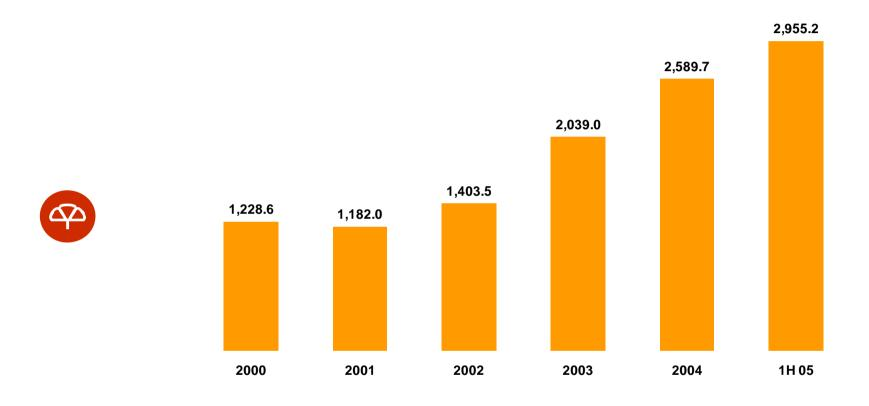
Share price





CORPORACIÓN MAPFRE: Market capitalisation



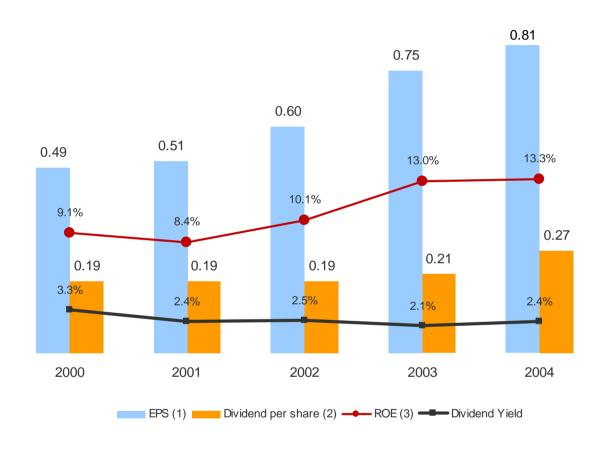




CORPORACIÓN MAPFRE: Return to shareholders







- (1) EPS in previous years has been adjusted through a correction factor, in accordance with IAS 33, to take into account the impact of the rights issue carried out in April 2004.
- (2) Dividend paid out of result for the year
- (3) Result net of taxes and minorities/ average shareholders' equity

Figures in euros (except ROE and dividend yield)



Strategy



- The strategy of SISTEMA MAPFRE aims to achieve the following goals:
 - increase its competitiveness, growth potential and results as an independent insurance group;
 - consolidate its position as the leading insurer in Spain;
 - lay the grounds for a presence in direct insurance in the Western European markets;
 - strengthen its position in Latin America as one of the largest international insurers in that continent;
 - lay the grounds for a presence in direct insurance in other emerging markets with attractive growth perspectives;
 - expand its multinational focus through the Reinsurance and Assistance Operating Units;
 - improve continuously the quality and training of human resources to achieve growing levels of efficiency and personal development;
 - promote a management system focussed on improving corporate social responsibility;
 - enhance the development and contribution to society of the activities of the MAPFRE Foundations.







Corporate Governance and Social Responsability

- The sense of social responsibility has been inseparable from the development of MAPFRE for many years and forms part of the institutional principles of action laid down in its Code of Good Governance, which establishes that 'the activity of SISTEMA MAPFRE and all those who are involved in its management at any level must be inspired by a general sense of service to society, by recognising their duty and responsibility to ensure its proper development and advancement'.
- In 2004 MAPFRE has set up a Communication and Social Responsability Area, whose goal is to advance in the planning, coordination and control of the socially responsible activities carried out by SISTEMA MAPFRE companies, based on the Global Reporting Initiative (GRI) indicators.
- MAPFRE is a signatory to the following United Nations pacts:
 - UNEP III
 - Global Compact
- Furthermore, for more than twenty years MAPFRE has been allocating part of its net profit to financing non-profit activities of social interest through six private foundations. In 2004, these foundations devoted €19.4 million to carrying out their activities. During 2005, the various MAPFRE companies will make donations for a total amount of €25.3 million to these foundations, out of the profits for 2004.





Corporate Governance and Social Responsability

- Additional information can be found in:
 - The Annual Corporate Governance Report, included in pages 192 to 229 of CORPORACION MAPFRE's 2004 Annual Report, that can be downloaded from the MAPFRE web page (www.mapfre.com, by clicking on Shareholders and Investors, Financial Information, Annual Reports, 2004 Annual Report).
 - 'Corporate Governance' section in the MAPFRE web page (<u>www.mapfre.com</u>, by clicking on Shareholders and Investors, Corporate Governance).





CORPORACIÓN MAPFRE: Employees as at 31.12.04



Number of employees: 15,023

Average age: 34.2

Breakdown by gender



MEN	WOMEN
54.1%	45.9%

Breakdown by geographical area

SPAIN	AMERICA	OTHER
39.4%	55.8%	4.8%

Breakdown by category

SALES	CLERICAL	TECHNICAL & OTHER	MANAGERS
25.3%	39.4%	30.0%	<mark>5.3%</mark>





Key aspects

Appendix

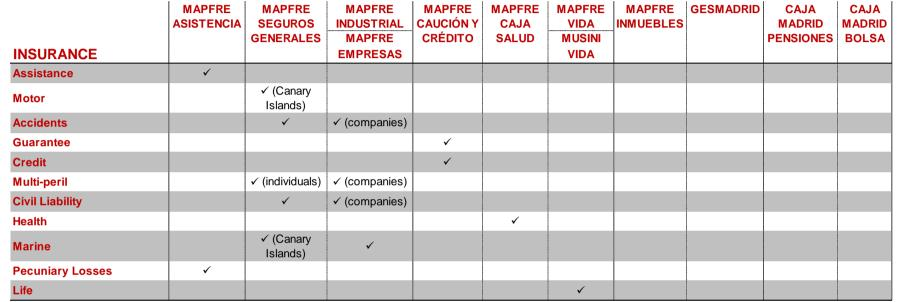
Calendar and contacts





CORPORACIÓN MAPFRE:Business areas in Spain by company







OTHER ACTIVITIES

Real Estate activities	***************************************				✓			
Travel Agency	✓							
Mutual Funds	00000000000	✓		✓		✓		
Pension Funds		✓		✓			✓	
Brokerage	000000000000000000000000000000000000000							✓
Services for the elderly	✓							
Services for companies	√	✓						



CORPORACIÓN MAPFRE:Consolidated profit and loss account





	2002	2003	2004	% 04/03
N/L gross premium written and accepted	3,357.0	3,599.4	4,397.2	22.2%
N/L net premiums earned	2,568.3	2,745.3	3,207.2	16.8%
Claims	-1,783.7	-1,826.7	-2,116.8	15.9%
Variation, other technical provisions	-27.3	-35.2	-32.1	-8.8%
Operating Expenses	-747.4	-734.3	-830.7	13.1%
Net other technical income	-43.0	-52.9	-43.4	-18.0%
Result, Non-Life technical account	-33.1	96.2	184.2	91.5%
Net Inv. Income, Non-life Account	232.8	174.0	160.6	-7.7%
Variation, stabilisation/equalisation reserve	-10.0	-31.4	-31.7	1.0%
Technical-Financial Result, Non-Life	189.7	238.8	313.1	31.1%
Life gross premium written and accepted	2,290.3	1,715.4	2,023.5	18.0%
Life net premiums earned	2,233.4	1,665.0	1,935.0	16.2%
Net operating expenses	-133.3	-139.0	-171.9	23.7%
U/W Result, Life	-329.8	-456.9	-549.2	20.2%
Net Life financial income	410.9	561.1	653.5	16.5%
Technical-Financial Result, Life	81.1	104.2	104.3	0.1%
Technical Result	270.8	343.0	417.4	21.7%
Goodwill amortisation	-27.5	-25.6	-32.1	23.7%
Net investment income	38.2	37.8	48.7	28.8%
Other non-tecnical items	-21.7	-21.2	-29.3	38.2%
Net extraordinary income	-0.8	-13.4	-1.3	-90.3%
Result before tax and minority shareholders	259.0	320.6	403.4	25.8%
Taxes	-67.6	-92.4	-118.4	28.1%
Result after tax	191.4	228.2	285.0	24.9%
Result attributable to minority shareholders	-78.0	-86.9	-102.0	17.4%
Net attributable profit	113.4	141.3	182.9	29.4%
Non-life Loss Ratio (1)	70.5%	67.8%	67.0%	
Non-life Expense Ratio (1)	30.8%	28.7%	27.3%	
Non-life Combined Ratio (1)	101.3%	96.5%	94.3%	
Life Expense Ratio (2)	1.6%	1.4%	1.4%	

¹⁾ Ratios calculated over net premiums earned. Figures for the Non-life Technical Account.



^{2) (}Net operating expenses + profit sharing and returns – other technical income + other technical expenses) / average Life and unit-linked reserves

CORPORACIÓN MAPFRE: Cash earnings



Cash earnings	188.8	211.8	274.8	29.7%
Amortisation of goodwill and portfolio acquisition expenses	37.6	30.3	44.9	48.2%
Depreciation	37.8	40.2	47.0	16.9%
Net result, group share	113.4	141.3	182.9	29.4%
	2002	2003	2004	% 04/03





¹⁾ Figures are not adjusted for taxes and minority shareholders.

CORPORACIÓN MAPFRE:Consolidated balance sheet



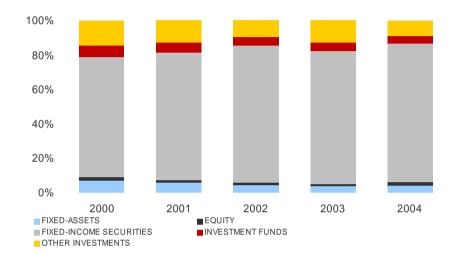
	2000	2001	2002	2003	2004	%04/03
ASSETS						
Uncalled Share Capital	0.9					
Fixed Assets	76.3	90.8	93.9	91.4	195.9	114.3%
Investments	7,985.5	10,260.3	11,558.1	14,736.5	16,066.0	9.0%
Consolidation goodwill	290.7	415.2	403.4	456.4	343.8	-24.7%
Investments on account of policyholders assuming risk	509.7	739.4	574.7	446.1	361.1	-19.1%
Participation by reinsurance in technical reserves	409.0	477.7	526.4	1,041.3	1,166.4	12.0%
Credits, other assets and accruals	1,933.2	2,037.3	2,081.2	2,302.7	2,873.2	24.8%
TOTAL ASSETS	11,205.3	14,020.7	15,237.7	19,074.4	21,006.4	10.1%
LIABILITIES						
Shareholders' Equity	1,120.8	1,161.9	1,076.9	1,088.5	1,671.3	53.5%
Minority interests	607.0	649.2	624.3	675.7	731.4	8.2%
Negative difference on consolidation	4.0	3.0	2.9	3.0	3.1	3.3%
Deferred income	7.0	21.0	14.7	9.4	13.4	42.6%
Technical reserves	8,032.3	9,943.2	11,433.5	14,883.6	16,180.9	8.7%
- Life	5,695.9	7,163.0	8,671.4	11,133.5	11,791.6	5.9%
- Non Life	2,336.4	2,780.2	2,762.1	3,750.1	4,389.3	17.0%
Technical reserves when inv. risk is assumed by policyholders	509.7	739.4	574.7	446.1	361.1	-19.1%
Reserves for risks and expenses	70.6	105.0	96.9	111.5	111.5	0.0%
Deposits received on ceded reinsurance	69.5	79.2	93.9	112.1	147.7	31.8%
Debts and accrued liabilities	784.4	1,318.8	1,319.9	1,744.5	1,786.0	2.4%
TOTAL LIABILITIES	11,205.3	14,020.7	15,237.7	19,074.4	21,006.4	10.1%



CORPORACIÓN MAPFRE:Consolidated investments breakdown



	2000	2001	2002	2003	2004
FIXED-ASSETS	535	567	514	528	639
EQUITY	161	173	143	201	304
FIXED-INCOME SECURITIES	5,585	7,610	9,217	11,411	12,970
INVESTMENT FUNDS	539	605	587	700	759
OTHER INVESTMENTS	1,165	1,305	1,097	1,897	1,394
TOTAL	7,986	10,260	11,558	14,737	16,066





CORPORACIÓN MAPFRE:Premiums for the main subsidiaries





	2002	2003	2004	% 04/03
MAPFRE VIDA	2,229.6	1,651.4	1,843.1	11.6%
MAPFRE SEGUROS GENERALES	786.6	895.9	1,021.1	14.0%
MAPFRE INDUSTRIAL	346.4	444.3	544.0	22.4%
MAPFRE CAUCIÓN Y CRÉDITO	85.3	104.6	118.0	12.8%
MUSINI, S.A.			419.9	
MAPFRE CAJA SALUD	246.1	277.1	317.3	14.5%
MAPFRE AMERICA	1,341.1	1,235.9	1,296.2	4.9%
MAPFRE RE	760.1	866.4	1,132.6	30.7%
MAPFRE ASISTENCIA	127.5	131.3	189.9	44.6%



CORPORACIÓN MAPFRE: Expense and loss ratios



_	EXPEN	SE RATIO (%	6)⁽¹⁾	LOSS	S RATIO (%) ⁽²	2)	COMBI	COMBINED RATIO (%)(3)		
COMPAÑIA	2002	2003	2004	2002	2003	2004	2002	2003	2004	
MAPFRE SEGUROS GENERALES (4)	30.2%	29.4%	28.4%	62.0%	65.7%	64.9%	92.2%	95.1%	93.3%	
MAPFRE INDUSTRIAL	21.4%	21.6%	17.8%	71.8%	71.4%	73.3%	93.2%	93.0%	91.1%	
MAPFRE CAUCION Y CREDITO (5)	16.8%	11.1%	-4.5%	85.3%	74.2%	72.5%	102.1%	85.3%	68.0%	
MUSINI, S.A.			-11.6%			88.8%			77.2%	
MAPFRE CAJA SALUD	17.0%	17.0%	16.9%	80.4%	80.6%	82.5%	97.4%	97.6%	99.4%	
MAPFRE RE	37.4%	34.1%	33.3%	60.9%	58.4%	58.5%	98.3%	92.5%	91.8%	
MAPFRE ASISTENCIA (5)	12.9%	14.8%	17.7%	77.3%	76.5%	74.4%	90.2%	91.3%	92.1%	
MAPFRE AMERICA	35.7%	32.9%	33.3%	76.8%	69.3%	65.9%	112.5%	102.2%	99.2%	
CORPORACION MAPFRE (Cons.)	30.8%	28.7%	27.3%	70.5%	67.8%	67.0%	101.3%	96.5%	94.3%	



Given the importance of services activities for these subsidiaries, their expense ratios are adjusted to include the net other non-technical income.



^{1) (}Acquisition expenses + administration expenses + profit sharing and returns – other technical income + other technical expenses)/Net premiums earned. Figures for the Non-life Technical Account.

^{2) (}Gross claims incurred + variation of other technical reserves)/Net premiums earned. Figures for the Non-life Technical Account.

^{3) (}Net claims incurred + variation of other technical reserves + net operating expenses + profit sharing and returns – other technical income + other technical expenses)/Net premiums earned. Figures for the Non-life Technical Account.

⁴⁾ Excluding its subsidiary MAPFRE INDUSTRIAL.

CORPORACIÓN MAPFRE: Results by company



NFT RESULT

	GRU	JOO KEOUL	- I ' '	NET RESULT			
	2002	2003	2004	2002	2003	2004	
FULLY CONSOLIDATED COMPANIES							
Companies operating primarily in Spain							
LIFE UNIT	103.1	123.7	146.2	75.9	86.0	102.8	
MAPFRE VIDA ⁽²⁾	103.1	117.5	128.7	75.9	81.9	91.4	
MUSINI VIDA ⁽³⁾		6.2	17.5		4.1	11.4	
GENERAL INSURANCE UNIT	76.6	84.2	97.8	40.3	46.8	57.0	
MAPFRE SEGUROS GENERALES ⁽⁴⁾	55.9	66.2	82.6	26.7	38.3	48.0	
MAPFRE GUANARTEME	20.7	21.0	22.7	13.6	14.2	16.6	
COMMERCIAL INSURANCE UNIT	25.7	40.3	79.4	16.7	26.1	56.0	
MAPFRE INDUSTRIAL	18.6	27.6	34.7	12.1	17.8	22.4	
MAPFRE CAUCIÓN Y CRÉDITO	7.1	9.9	12.2	4.6	6.1	7.4	
MUSINI S.A. ^{(3) (5)}		2.8	32.5		2.2	26.2	
MAPFRE CAJA SALUD	13.8	14.5	9.3	7.1	7.7	2.0	
Companies operating primarily abroad							
MAPFRE AMÉRICA	56.3	52.0	75.9	26.5	37.8	48.5	
MAPFRE RE	30.9	42.2	63.7	22.7	29.1	41.1	
MAPFRE ASISTENCIA	5.3	7.2	8.4	3.8	3.8	4.6	
OTHER	-1.3	1.9	0.9	-1.6	1.5	0.8	
EQUITY-ACCOUNTED SUBSIDIARIES (6)							
MAPFRE INMUEBLES	5.7	9.1	9.4	3.5	5.8	5.9	
GESMADRID	5.0	4.7	5.2	3.2	3.0	3.4	
CAJA MADRID PENSIONES	1.3	1.3	1.6	8.0	8.0	1.0	
CAJA MADRID BOLSA	0.9	1.4	2.0	0.6	0.9	1.3	

GROSS RESULT(1)



²⁾ Includes the results of MAPFRE INVERSION and MAPFRE VIDA PENSIONES, which are accounted for by the equity method.

⁶⁾ Consolidated in proportion to the percentage of ownership in each company.







MUSINI VIDA and MUSINI S.A. are consolidated from October 2003 onwards.

⁴⁾ Without its subsidiary MAPFRE INDUSTRIAL, which is shown as part of the Commercial Insurance Operating Unit. For comparative purposes, the figures of MAPFRE SEGUROS GENERALES in 2003 include those of its subsidiary MAPFRE FINISTERRE, which it absorbed in 2004.

⁵⁾ The profit before tax of MUSINI S.A. includes €14.1million (€10.6 million after tax) from the sale of its stake in MUSINI VIDA to MAPFRE VIDA, amount that has been eliminated upon consolidation.





Total gross written and accepted premiums	3,979.4	3,662.6	8.6%
Net income, group share	149.0	107.8	38.2%
Total assets	26,884.4	22,901.0	17.4%
Managed savings (1)	23,988.4	20,462.1	17.2%
Shareholders' equity	2,086.5	1,802.5	15.8%
Financial debt	377.8	299.6	26.1%
Market capitalisation	2,955.2	2,405.7	22.8%
Shares	238,900,706	238,900,706	
Earnings per share	0.62	0.45	38.2%
Employees	14,291	14,626	-2.3%
N/L Loss ratio (2)	67.1%	66.9%	

Non-Life gross written and accepted premiums

Life gross written and accepted premiums

1H 05

2,873.1

1,106.3

26.7%

93.8%

1H 04

2,530.9

1,131.7

26.1%

93.0%

% Var.

13.5%

-2.2%



N/L Expense ratio (2)

N/L Combined ratio (2)

Figures calculated under IFRS



¹⁾ Includes: Life technical reserves, mutual and pension funds. It does not include funds managed by CAJA MADRID's asset management subsidiaries. Pension funds do not include defined benefit funds entered into through Life insurance contracts amounting to 704.3 million euros in 1H 2004

²⁾ Ratios calculated as a percentage of net premiums earned

MAPFRE AMÉRICA: **Premiums and profits by country**



		Р	REMIUMS	5		RESULTS (1)				
-				Lo	ocal Currency				L	ocal Currency
COMPANY	2002	2003	2004	% 04/03	% 04/03	2002	2003	2004	% 04/03	% 04/03
MAPFRE ARGENTINA	94.1	139.2	161.8	16.2%	25.6%	-2.3	3.4	5.6	64.7%	77.0%
MAPFRE VERA CRUZ (BRAZIL)	236.0	223.5	259.3	16.0%	20.3%	6.0	8.2	9.6	17.1%	21.7%
MAPFRE S.G. COLOMBIA	40.6	37.1	42.2	13.7%	13.0%	2.1	2.1	2.5	19.0%	16.8%
MAPFRE S.G. CHILE	75.1	79.0	95.2	20.5%	16.4%	1.5	2.7	4.2	55.6%	52.2%
LA CENTRO AMERICANA (EL SALVADOR)	33.6	27.9	28.1	0.7%	10.0%	1.8	1.8	1.8	0.0%	8.9%
MAPFRE TEPEYAC (MEXICO)	352.8	306.8	249.1	-18.8%	-7.3%	13.9	6.3	8.9	41.3%	61.8%
MAPFRE PARAGUAY	7.3	6.9	7.3	5.8%	8.2%	0.2	0.4	0.5	25.0%	24.2%
MAPFRE PERU	26.6	21.2	22.6	6.6%	14.1%	-5.2	0.3	0.4	33.3%	35.1%
MAPFRE USA (PUERTO RICO)	222.1	200.6	223.9	11.6%	40.5%	15.5	17.3	24.1	39.3%	53.9%
MAPFRE URUGUAY	13.4	6.9	8.1	17.4%	27.7%	-1.9	0.3	-1.2		
MAPFRE LA SEGURIDAD (VENEZUELA)	239.5	186.8	198.6	6.3%	36.0%	30.2	18.9	23.4	23.8%	58.2%

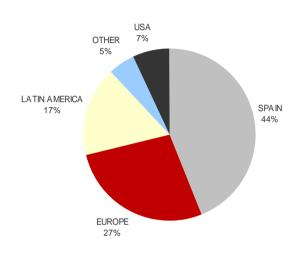


1) Before taxes, minority interest and amortisation of goodwill and portfolio acquisition costs.

MAPFRE RE: Premiums breakdown - 2004

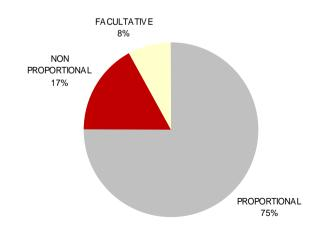


BY REGION

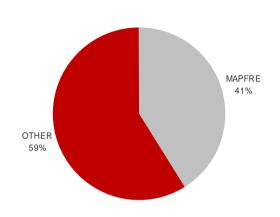


4

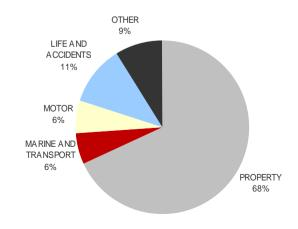
BY TYPE OF BUSINESS



BY CEDENT



BY BRANCH OF BUSINESS





MAPFRE: Key figures



	2000	2001	2002	2003	2004	% 04/03
Non-Life gross written and accepted premiums	3,981.4	4,834.8	5,295.6	5,712.5	6,713.4	17.5%
Life gross written and accepted premiums	1,816.2	2,796.7	2,445.6	1,876.7	2,205.4	17.5%
Result after tax	166.6	245.0	327.0	446.4	549.6	23.1%
Total assets	13,284.8	16,495.4	18,109.8	22,483.5	24,692.8	9.8%
Managed savings (1)	8,937.4	10,861.5	12,076.0	15,113.4	16,233.4	7.4%
Shareholders' equity (2)	2,044.0	2,216.5	2,204.7	2,496.0	3,129.8	25.4%
Financial debt	79.9	353.5	298.4	437.0	354.8	-18.8%
N/L Loss ratio (3)	78.3%	75.3%	72.8%	70.9%	70.0%	
N/L Expense ratio (3)	23.0%	23.1%	23.4%	21.7%	21.5%	
N/L Combined ratio (3)	101.3%	98.4%	96.2%	92.6%	91.5%	





¹⁾ Includes: Life technical reserves, mutual and pension funds. It does not include funds managed by CAJA MADRID's asset management subsidiaries. Pension funds do not include defined benefit funds entered into through a Life insurance contract.

²⁾ amounting to 733.7, 704.3, 663.8 y 635.4 million euros in 2004, 2003, 2002 and 2001 respectively.

³⁾ Including minority interests.

⁴⁾ Ratios calculated over net premiums earned.

CORPORACIÓN MAPFRE: © CORPORACIÓN MAPFRE Composition of the Board of directors and of the other governing bodies

Board of Directors	Type of member	Executive Committee	Audit Committee	Remuneration and Appointments Committee	Compliance Committee
Chairman					
Mr. Carlos Álvarez Jiménez	External (1)	First Vice-Chairman	First Vice-Chairman	First Vice-Chairman	
Executive Vice-Chairman					
Mr. Domingo Sugranyes Bickel	Executive	Chairman		Chairman	
Second Vice-Chairman					
Mr. Francisco Ruiz Risueño	External (1)	Second Vice-Chairman	Second Vice-Chairman	Second Vice-Chairman	Chairman
Managing Director					
Mr. Ricardo Blanco Martínez	Executive	Member			
Members					
Mr. Víctor Bultó Millet	Executive	Member			
Mr. Juan Fernández-Layos Rub	io External ⁽¹⁾			Member	
Mr. Rafael Galarraga Solores	External (1)				
Mr. Santiago Gayarre Bermejo	External (1)	Member			
Mr. Dieter Göbel Bruckner	Independent				
Mr. Luis Hernando de Larramen	di Martínez External (1)		Member	Member	Member
Mr. Luis Iturbe Sanz de Madrid	Independent				Member
Mr. Manuel Jesús Lagares Calv	o Independent		Chairman		Member
Mr. Alberto Manzano Martos	External ⁽¹⁾	Member			
Mr. José Manuel Martínez Mart	ínez External ⁽¹⁾				
Mr. Antonio Miguel-Romero de	Olano External ⁽¹⁾	Member	Member		
Mr. Filomeno Mira Candel	External (1)	Member			
Mr. Alfonso Rebuelta Badías	External (1)	Member	Member	Member	Member
Secretary and Member		Secretary and	Secretary and	Secretary and	
Mr. José Manuel González Por	ro External (1)	Member	Member	Member	

⁽¹⁾ External directors nominated by MAPFRE MUTUALIDAD



MAPFRE:

Ratings of the main companies





	Standard & Poor's		A.M. Best	
Company	2004	2005	2004	2005
MAPFRE MUTUALIDAD	AA(Excellent)	AA(Excellent)	A+(Superior)	A+(Superior)
	Stable	Stable	Positive	Positive
	Outlook	Outlook	Outlook	Outlook
CORPORACIÓN MAPFRE	AA-(Excellent)	AA-(Excellent)	aa- Positive	aa- Stable
	Stable	Stable	Outlook	Outlook
	Outlook	Outlook	(Issuer credit	(Issuer credit
	(Issuer credit	(Issuer credit	rating)	rating)
	rating)	rating)		
MAPFRE RE	AA-(Excellent)	AA-(Excellent)	A+(Superior)	A+(Superior)
	Stable	Stable	Positive	Positive
	Outlook	Outlook	Outlook	Outlook
MAPFRE EMPRESAS		AA (Excellent)		A(Excellent)
		Stable		Stable
		Outlook		Outlook
MAPFRE REINSURANCE			A(Excellent)	A(Excellent)
CORPORATION			Stable	Stable
			Outlook	Outlook
MAPFRE PRAICO			A(Excellent)	A(Excellent)
			Stable	Stable
			Outlook	Outlook
MAPFRE TEPEYAC			A-(Excellent)	A-(Excellent)
			Stable	Stable
			Outlook	Outlook
	Moody's		A.M. Best	
Company	2004	2005	2004	2005
MAPFRE ASISTENCIA	A1 Stable	A1 Stable	A+(Superior)	A+(Superior)
	Outlook	Outlook	Stable	Stable
			Outlook	Outlook



MAPFRE:

© CORPORACIÓN MAPFRE

Relevant facts over the last 10 years

1995 MAPFRE ASIAN in the Philippines is acquired.

CORPORACIÓN MA PFRE's stock market capitalisation exceeds €1 billion.

The 1st MAPFRE Road Safety Week is held.

1996 MARES is set up to insure special motor vehicle risks.

CORPORACION MAPFRE issues convertible debentures for €96 million to finance its international expansion.

MAPFRE ASISTENCIA consolidates its position as the leader of its sector in Spain and extends its direct coverage to 29 countries.

1997 MAPFRE acquired SEGUROS LA SEGURIDAD in Venezuela and El SOL NACIONAL in Peru.

SISTEMA MAPFRE's consolidated net equity exceeds €1 billion,

Vehicles insured by MAPFRE in Spain exceed 3 million.

1998 The first business cooperation framew ork agreement is signed by MAPFRE and CAJA MADRID.

Eight new external shareholders join MAPFRE AMERICA, taking a 20% stake in its share capital.

MAPFRE AMERICA VIDA begins operating and the holding company MAPFRE AMERICA CAUCIÓN Y CRÉDITO is created.

Direct insurance premiums in Spain exceed €2 billion.

1999 Entry into the North American reinsurance market through MAPFRE REINSURANCE CORPORATION.

CENTRO AMERICANA is acquired in El Salvador.

The International Centre for Management Training is created.

MAPFRE Telephone Call Centres handle over 10 million calls.

2000 MAPFRE's market share in Spain exceeds 10%

Funds managed by SISTEMA MAPFRE exceed €10 billion

The strategic alliance with CAJA MADRID is established.

SISTEMA MAPFRE'S consolidated net equity exceeds €2 billion.

The Board of Directors of MAPFRE MUTUALIDAD approves the Code of Good Governance of SISTEMA MAPFRE:





MAPFRE:



Relevant facts over the last 10 years (ctd.)

2001 The acquisition of FINISTERRE reinforces the presence of MAPFRE in Burial Insurance in Spain

José Manuel Martínez is appointed chairman of SISTEMA MAPFRE, replacing Julio Castelo.

MAPFRE VIDA closes the year as the largest company in the insurance sector in terms of premium volume.

Direct insurance premiums in Spain exceed €5 billion,

Vehicles insured by MAPFRE in Spain exceed 4 million.

2002 The first Collective Bargaining Agreement of the MAPFRE Insurance Group is signed for the 2002-2004 period.

A wide-ranging management restructuring is approved and the Commercial Insurance Unit is created.

Funds managed by SISTEMA MAPFRE exceed € 20 billion

MAPFRE's Telephone Call Centres handle over 20 million calls.

Mapfre.com, a single internet portal to access the entire SISTEMA MAPFRE is launched.



2003 SEPI'S Board of Directors awards MUSINI and MUSINI VIDA to MAPFRE CAJA MADRID HOLDING

Standard & Poor's upgrades the rating of MAPFRE MUTUALIDAD to 'AA' and those of CORPORACION MAPFRE and MAPFRE REINSURANCE to 'AA-'.

CORPORACION MAPFRE's shares are included in the IBEX 35 and the Dow Jones Stoxx Insurance equity indices.

CORPORACION MAPFRE's market capitalisation exceeds €2 billion.

MAPFRE ASISTENCIA ORO is created.

SISTEMA MAPFRE'S gross profit exceeds €600 million

2004 SISTEMA MAPFRE'S total revenues from operations exceed € 10,000 million

Vehicles insured by MAPFRE in Spain exceed 5 million.

Homes insured by MAPFRE SEGUROS GENERALES in Spain exceed 2 million.

CORPORACION MAPFRE carries out a €500 million rights issue.

MAPFRE gains management control of QUAVITAE, the leading company in the services for the Elderly business in Spain

MAPFRE begins operating in China by setting up ROAD CHINA ASSISTANCE, specialised in assistance insurance.





Key aspects

Appendix

Calendar and contacts







Provisional calendar for the year 2005

	09/02/05	Release of year 2004 results
	09/02/05	Analysts' presentation, year 2004 results - Madrid
	10/02/05	Analysts' presentation, year 2004 results - London
	26/02/05	Annual General Meeting
	27/04/05	Release of first quarter 2005 interim results
	27/04/05	Analysts' presentation, first quarter 2005 interim results - Madrid
	28/04/05	Analysts' presentation, first quarter 2005 interim results - London
4	21/07/05	Release of first half 2005 results
	27/10/05	Analysts' presentation, third quarter 2005 interim results - Madrid
	28/10/05	Analysts' presentation, third quarter 2005 interim results - London

Dates may be subject to changes



Investor Relations Department



Luigi Lubelli

Finance Director

+34-91-581-6071

Beatriz Izard Pereda

+34-91-581-2061

Antonio Triguero Sánchez

+34-91-581-5211



Marisa Godino Alvarez

Assistant

+34-91-581-2985

CORPORACIÓN MAPFRE, S.A.

Investor Relations Department

Carretera de Pozuelo a Majadahonda, nº 52

28220 Majadahonda

relacionesconinversores.cormap@mapfre.com

www.mapfre.com



Disclaimer



4

This document is purely informative. Its content does not constitute, nor can it be interpreted as, an offer or an invitation to sell, exchange or buy, and it is not binding on the issuer in any way. The information about the plans of the Company, its evolution, its results and its dividends represents a simple forecast whose formulation does not represent a guarantee with respect to the future performance of the Company or the achievement of its targets or estimated results. The recipients of this information must be aware that the preparation of these forecasts is based on assumptions and estimates, which are subject to a high degree of uncertainty, and that, due to multiple factors, future results may differ materially from expected results. Among such factors, the following are worth highlighting: the evolution of the insurance market and of the economic environment in general in those countries where the Company operates; changes in the legal framework; changes in monetary policy; circumstances which may affect the competitiveness of insurance products and services; changes in the underlying tendencies on which the mortality and morbidity tables used in Life and Health insurance are based; frequency and severity of claims insured, with respect to reinsurance and general insurance, as well as to life insurance; variations in interest rates and exchange rates; risks associated with the use of derivative instruments; the impact of future acquisitions.

MAPFRE does not undertake to update or revise periodically the content of this document.

