

# 2021 EARNINGS PRESENTATION



# RESULTS 2021

# SOLID GROWTH IN PREMIUMS AND EARNINGS

- Spain, Brazil, USA and RE are the main contributors to earnings.
- LATAM leads premium growth – up 17%.
- All Business Units and Regions deliver positive results.



# SOLVENCY AND LIQUIDITY

- Strong cash quality of capital positions. Low debt level.
- Shareholder remuneration:
   13.5 cents a share, with a dividend of €416M in 2021.



# COMMITTED TO SOCIETY

- €783M paid out in COVIDrelated claims since the the start of the pandemic.
- €319M in taxes on earnings, with an effective tax rate of of 23.6%.



TOTAL **REVENUES** 

27,257

+7.2%

**PREMIUMS** 

22,155

+10.7%\* +8.2%

# **ATTRIBUTABLE EARNINGS**

765

+45.3%

97.5% NON-LIFE COMBINED **RATIO** 

9.0%

ROE

194%

SOLVENCY II RATIO \*\*



Million euros / \*Variations at constant exchange rates / \*\*Data up to September 2021

# GENEROUS AND SUSTAINABLE REMUNERATION FOR OUR SHAREHOLDERS

### **DIVIDEND PAID IN 2021**

13.5

cents per share

TOTAL 6410M

### **DIVIDEND CHARGED AGAINST THE YEAR**

2019

2020

2021

14.5

cents


<u>| 4.</u>

cents

14.5

ents:

YIELD OF DIVIDEND PAID OVER AVERAGE SHARE PRICE 7.6%



# RESOLUTION AGREEMENT

CONTRIBUTION TO NET EARNINGS

NON-LIFE BUSINESS-£140.4M

LIFE BUSINESS 7 26.7M

**€**167.1<sub>M</sub>

February 10, 2022

# 2021 EARNINGS



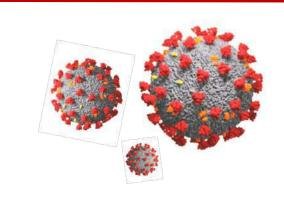


#### **MAPFRE**

## COVID-RELATED LOSS EXPERIENCE

- Business model adapted to new context
- Reduced loss experience in mature markets
- Impact in 2021 concentrated in LATAM
- Total COVID-19 impact: €783M

LINE	2020	2021
HEALTH	59	89
BURIAL	30	15
LIFE PROTECTION	84	279
TRAVEL INSURANCE	23	8
OTHER LINES	14	18
ACCEPTED REINSURANCE	113	52
TOTAL ACCUMULATED	323	460

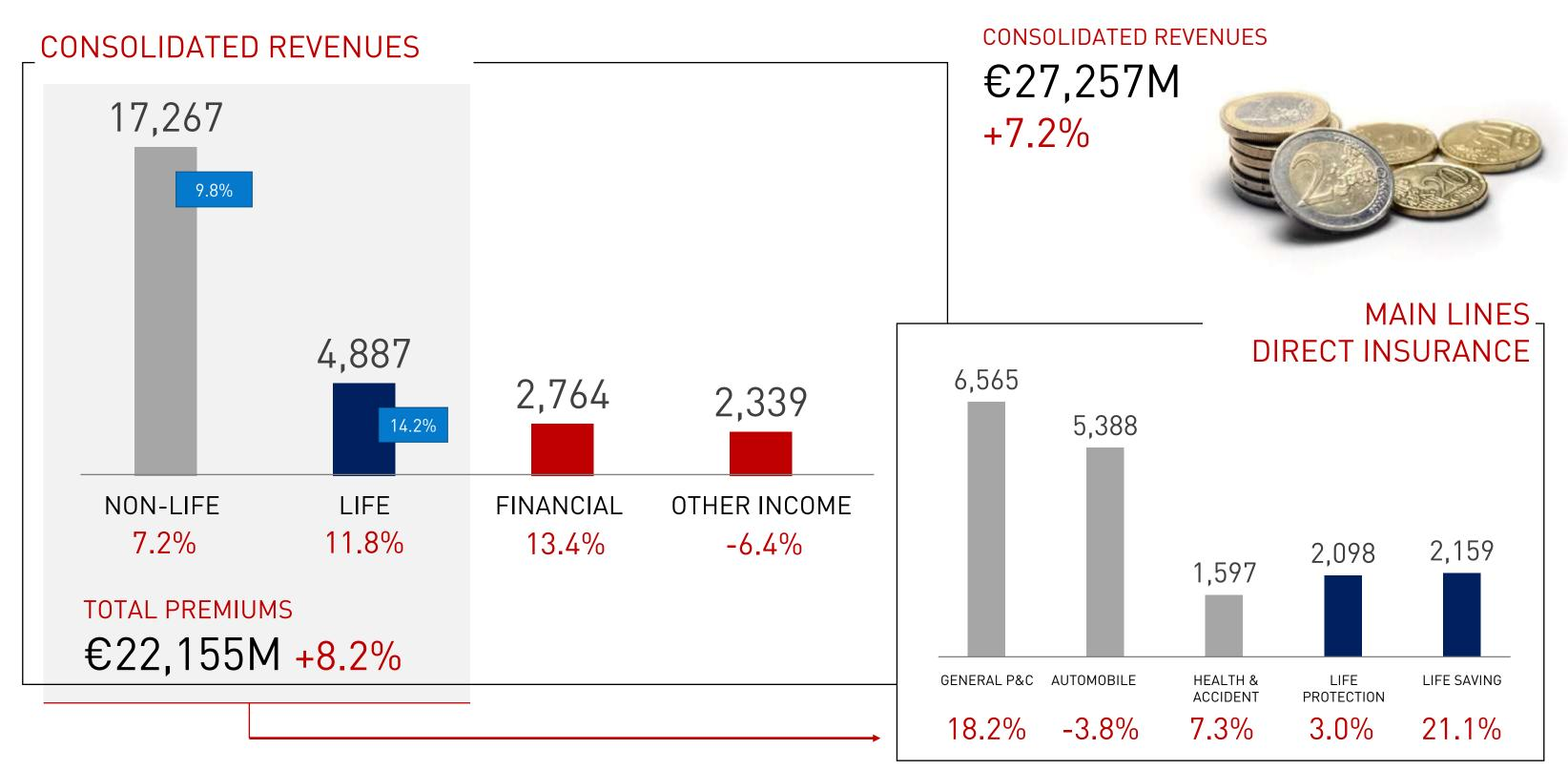


GEOGRAPHIC AREAS AND BUSINESS UNITS	2020	2021
IBERIA	39	33
LATAM NORTH	63	130
LATAM SOUTH	33	43
BRAZIL	46	189
NORTH AMERICA	1	3
EURASIA	3	3
TOTAL INSURANCE	186	400
MAPFRE RE	113	52
MAPFRE ASISTENCIA	23	8
TOTAL ACCUMULATED	323	460

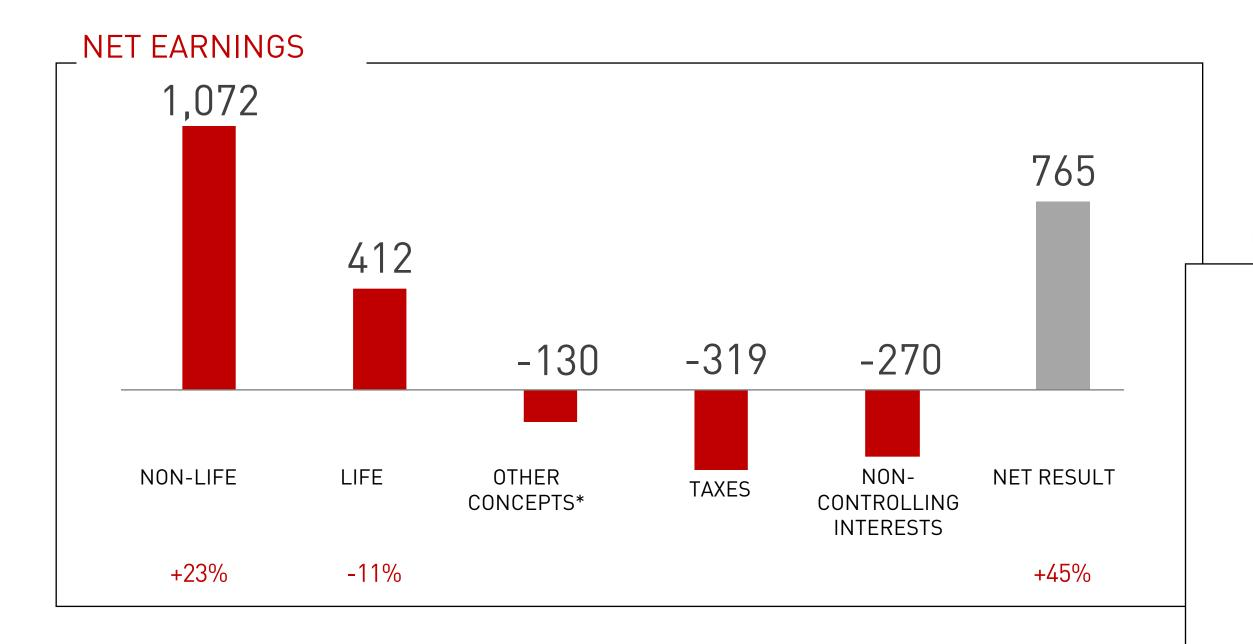
#### LATAM accounted for 79% of COVID losses in 2021

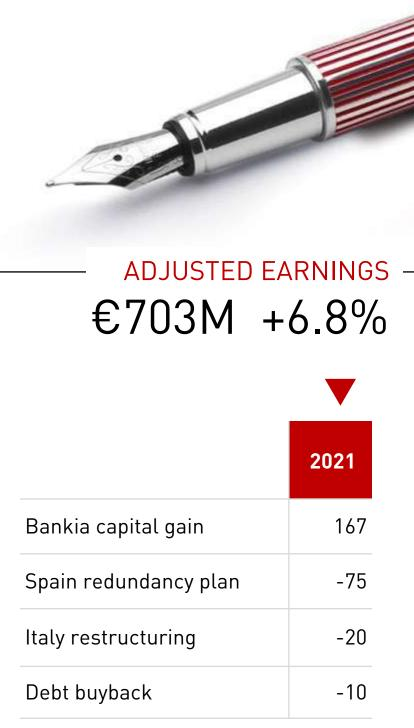
COVID reinsurance and Life claims had an impact of 144 million euros on the net result in 2021

# REVENUES



# EARNINGS BREAKDOWN

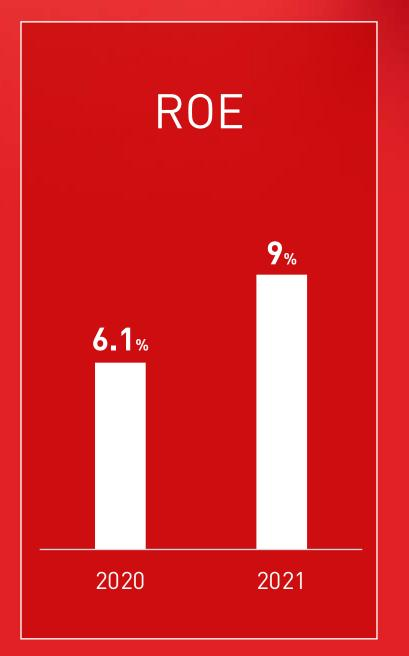


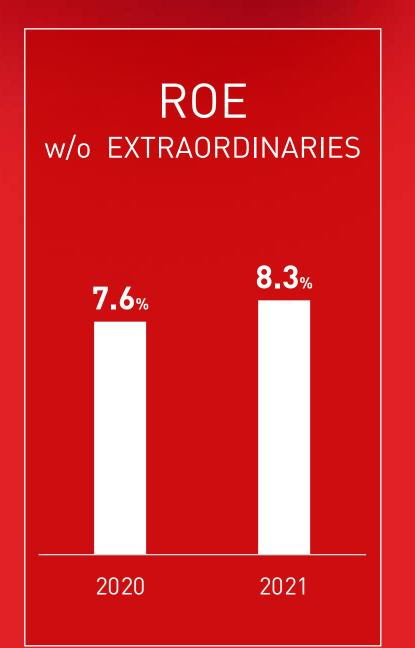


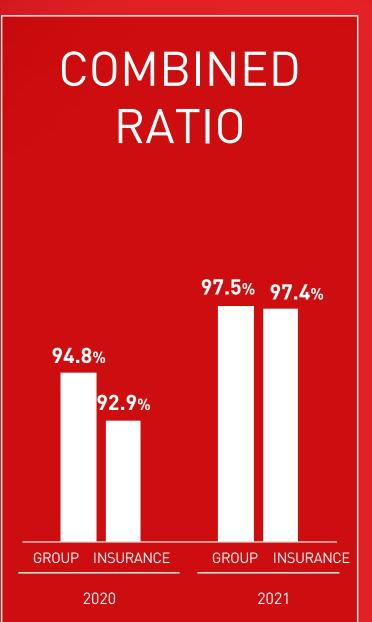


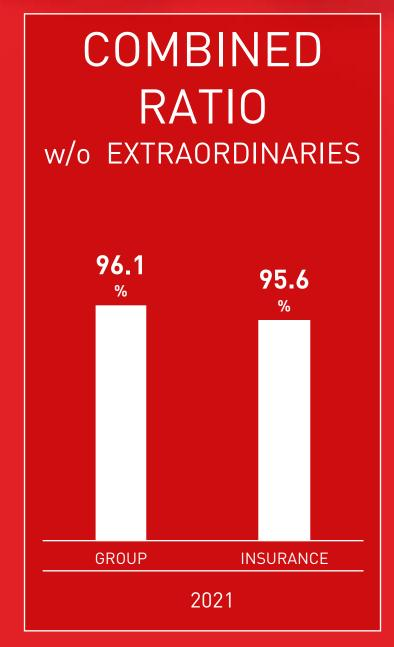
# **EARNINGS BREAKDOWN**



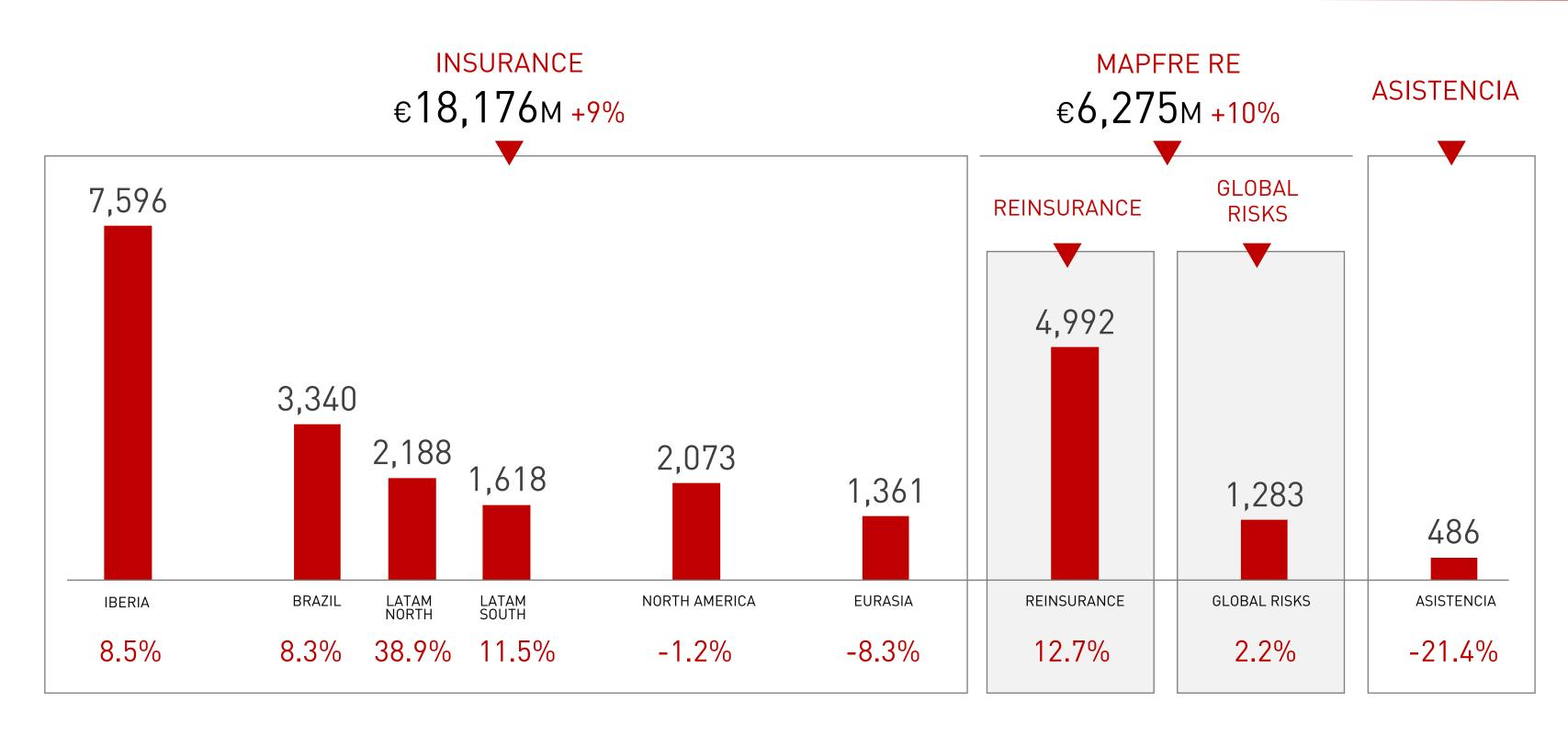




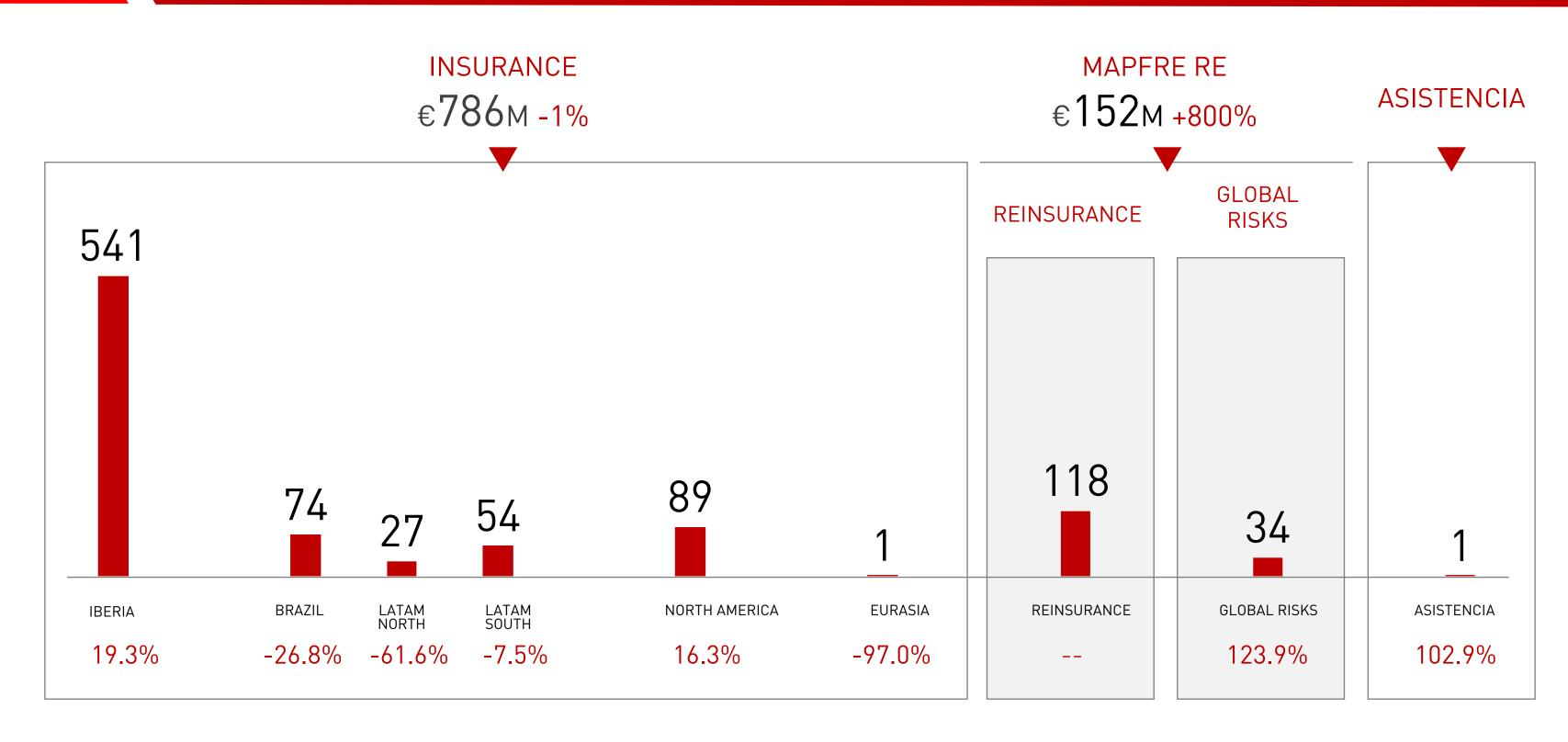




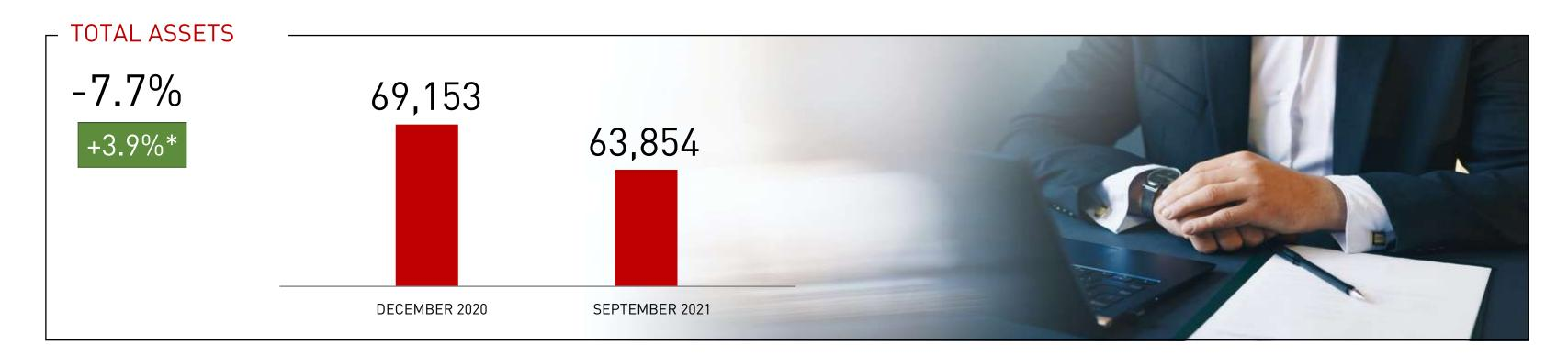
# PREMIUMS BY BUSINESS UNIT



# **EARNINGS BY BUSINESS UNIT**

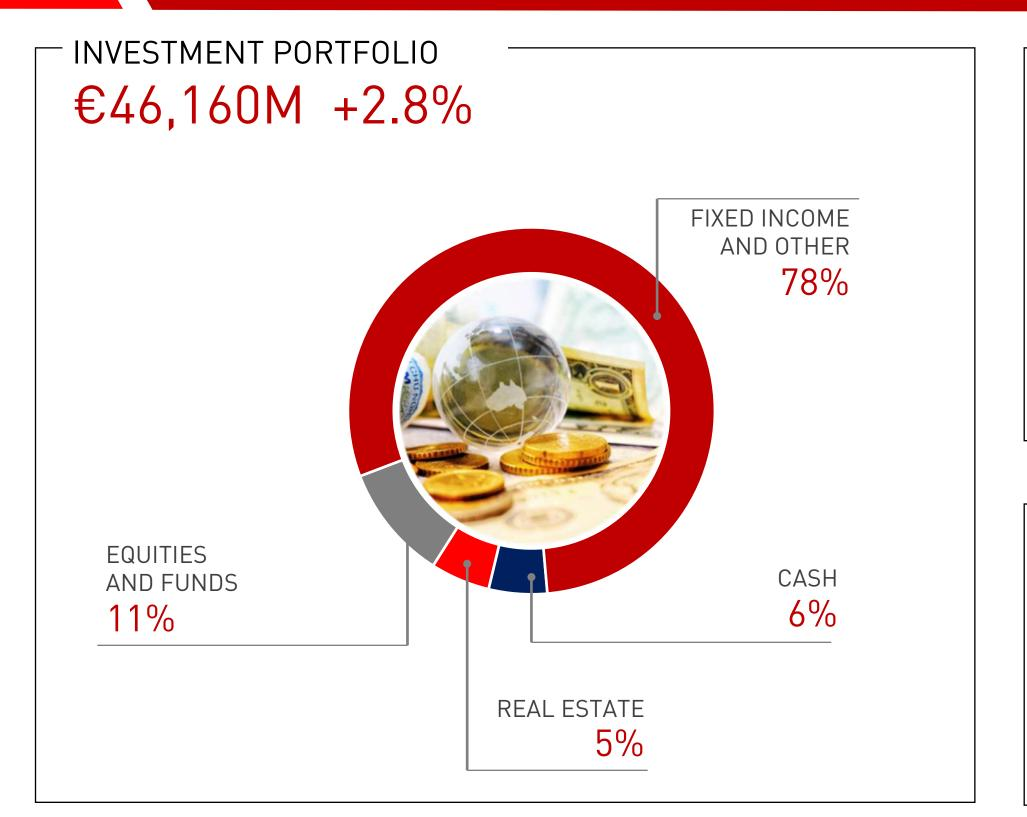


# **GROUP OVERVIEW**





# INVESTMENTS AND CASH

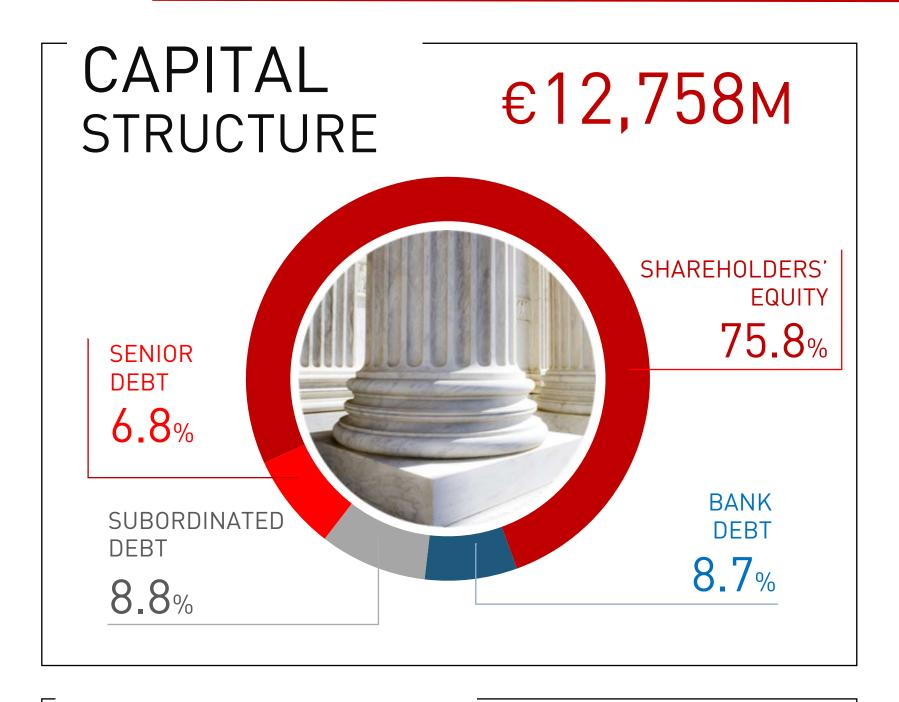


FIXED INCOME	€30,496M
PUBLIC DEBT	22,879
Spain Rest of Europe United States Brazil Latin America - Other Oter countries	12,041 4,692 1,538 2,170 1,768 671
CORPORATE DEBT	7,617

#### ASSETS UNDER MANAGEMENT

46,160	2.8%
6,431	11.8%
5,403	19.2%
57,994	5.1%
	<u> </u>

# CAPITAL AND SOLVENCY



**DEBT** RATIO

24.2%

**SOLVENCY II RATIO** 193.8%\* Tier 1 €8,133M (87%)Tier 2

€1,122M

(13%)

\*Data up to September 2021



**PREMIUMS** 

€7,596M +8.5%

**NET EARNINGS** 

€541M +19.3%

COMBINED RATIO

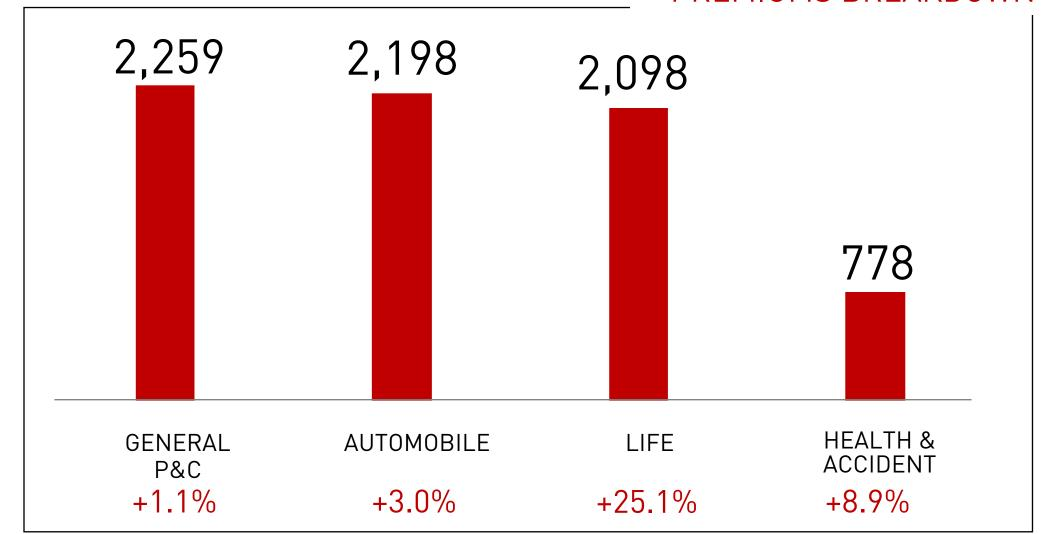
98.1%

ROE

12.4%

SPAIN 7,466 +9% PORTUGAL 130 -5%

#### PREMIUMS BREAKDOWN





**PREMIUMS** 

€3,340M +8.3%

+15.2%

**NET EARNINGS** 

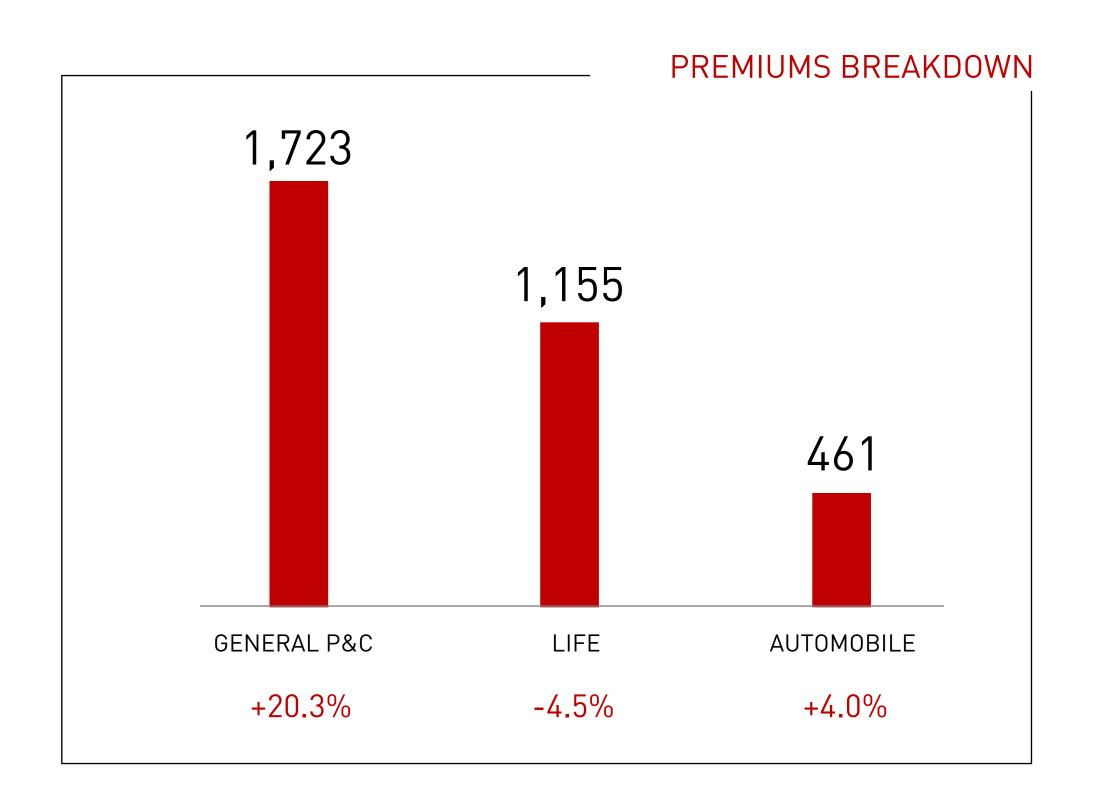
€74M -26.8%

**COMBINED RATIO** 

87.7%

ROE

10.0%





€2,188M +38.9%

#### **NET EARNINGS**

€27M -61.6%

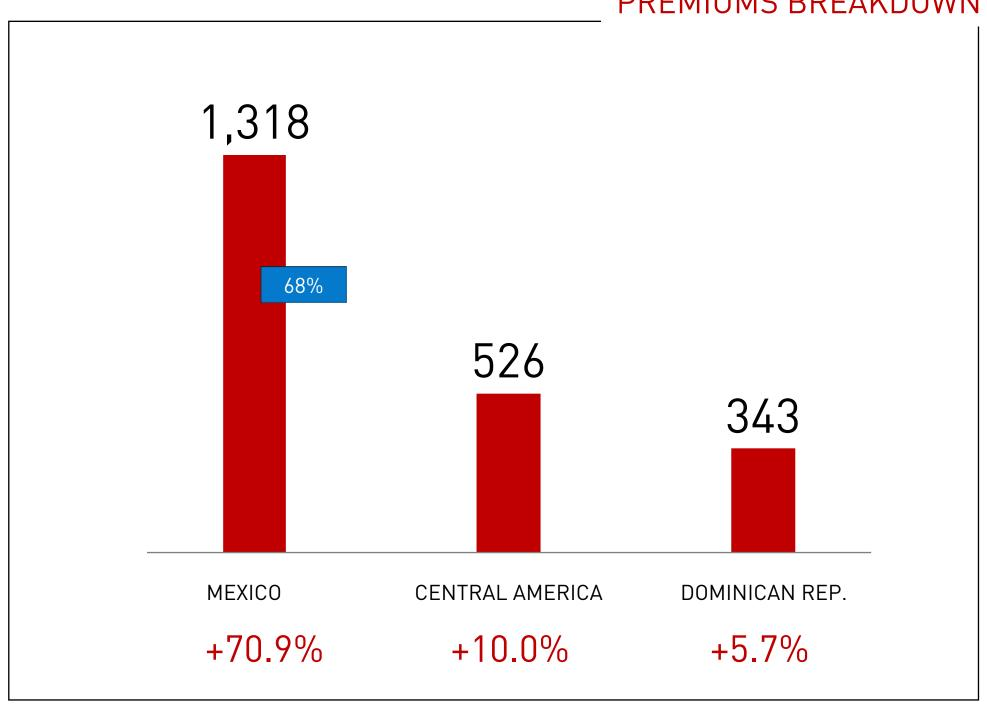
#### **COMBINED RATIO**


95.9%

#### ROE

5.8%







#### **NET EARNINGS**

€54M -7.5%

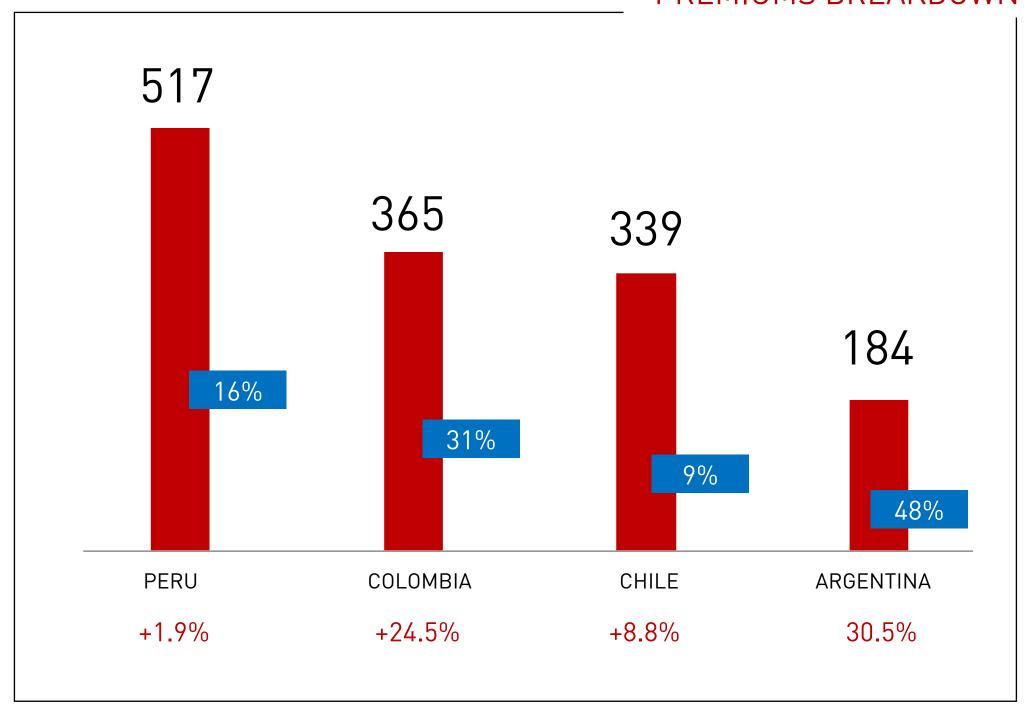
#### **COMBINED RATIO**

96.6%

#### ROE

9.7%







#### **PREMIUMS**

€2,073M -1.2% +1.8%

#### **NET EARNINGS**

€89M +16.3%

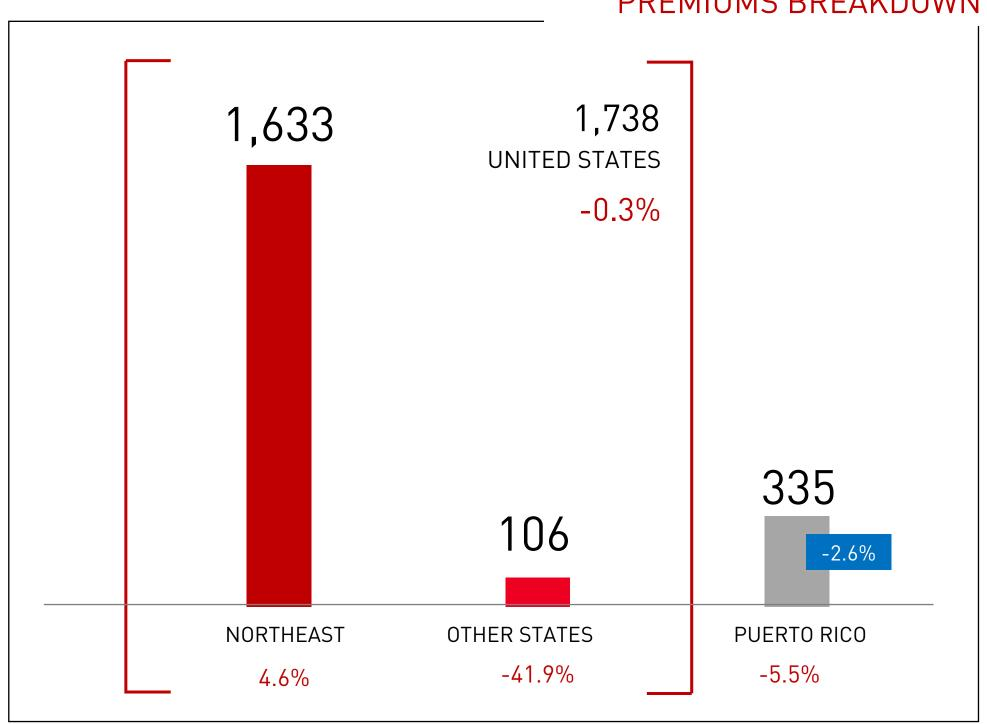
#### **COMBINED RATIO**

98.9%

#### ROE

6.5%







#### **PREMIUMS**

€1,361M -8.3%

#### **NET EARNINGS**

€1M -97.0%

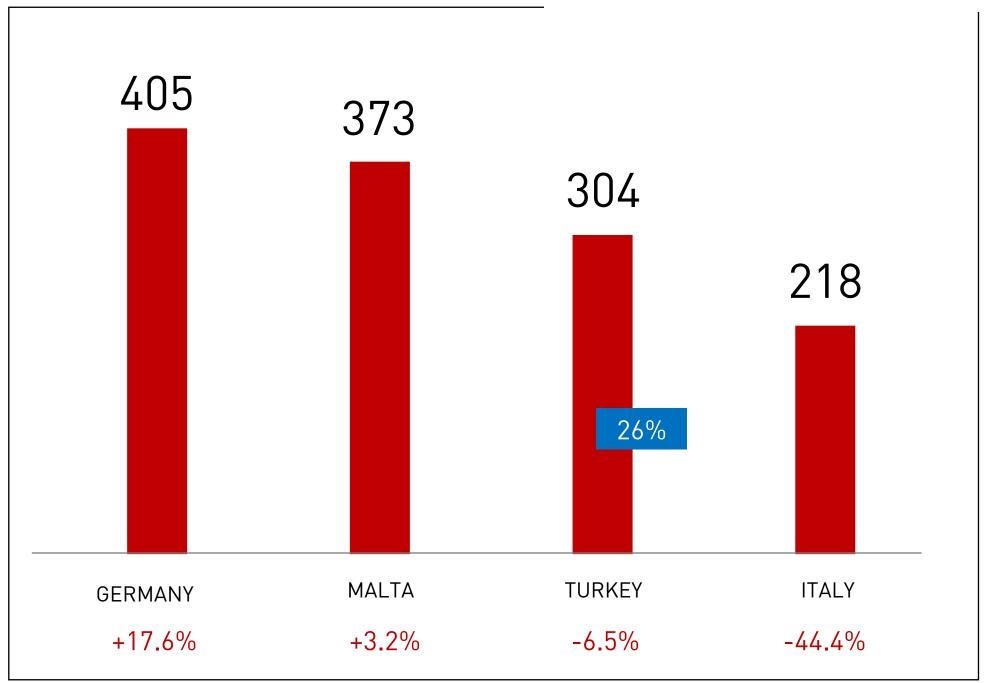
#### **COMBINED RATIO**

109.5%


#### ROE

0.1%





# REINSURANCE BUSINESS BREAKDOWN



#### **PREMIUMS**

€6,275M +10.3%

#### **NET EARNINGS**

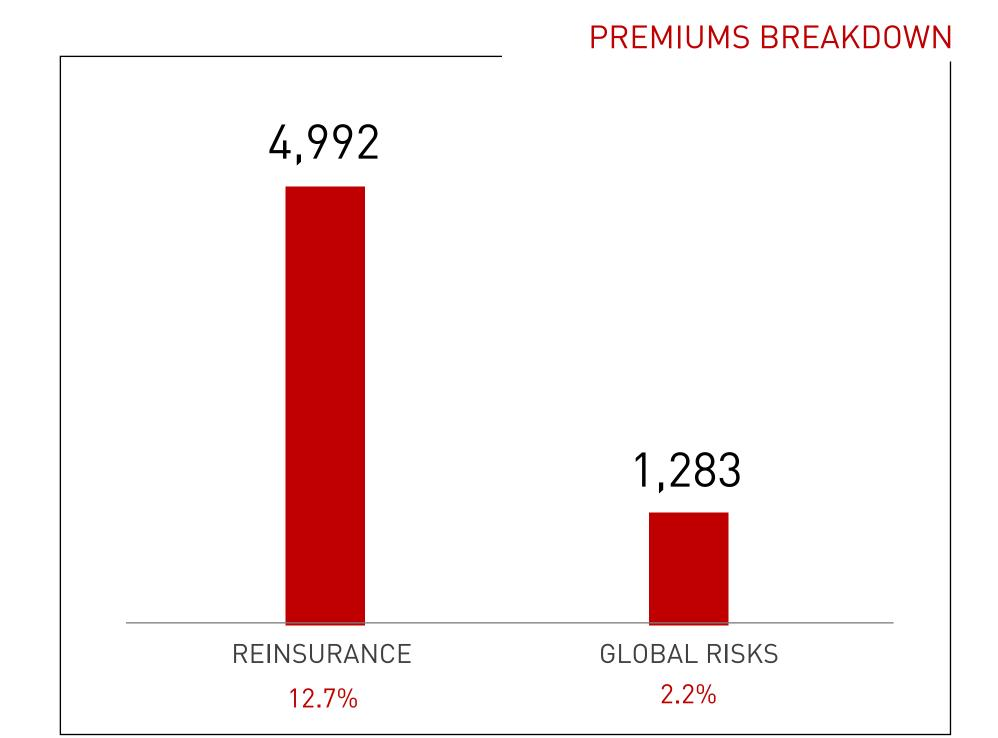
€152M +799.8%

#### **COMBINED RATIO**

97.1%

#### ROE

8.5%



#### SHARE PRICE





**MARKET CAPITALIZATION** 

at 12-31-21

€5,560M

**MAPFRE** 

+13.3% **MAPFRE** 

IBEX 35 +7.9%

+15.4% STOXX INSURANCE 600



February 10, 2022

# 2021 EARNINGS





## ASPIRATIONAL OBJECTIVES 2019-2021



% PEOPLE WITH

**DISABILITIES ON** 

WORKFORCE

3%



**CULTURE AND** 

TALENT INDEX

**75%** 





# **ACTUALIZACIÓN 2021**

FORECAST 2021

2021

**ROE** 

≈ 8.5%

≈ 9%

COMBINED RATIO

≈ 95%

97.5% 96.1% W/O RESTRUCTURING

**REVENUES** 

≈ €25,400M

PREMIUMS +3% (2)

≈ € 27,257M PREMIUMS +9% (2)

ATTRIBUTABLE
NET EARNINGS (1)

≈ €700M

> €700M

>50%

PAYOUT

58%

- \* A tipos de cambio constantes.
- \*\* ROE Promedio Ajustado Sin Extraordinarios.



- (1) Excludes Bankia extraordinary item
- (2) Insurance units

01

#### **BUSINESS MODEL**

A solid business model that passes the stress test and which is diversified



02

#### **FINANCIAL CAPACITY**

High level of financial capacity, ready to take advantage of opportunities

03

#### **EFFICIENCY**

An efficient and productive company capable of generating profits in difficult contexts



05

#### **SUSTAINABILITY**

Business model aligned with Group commitments



04

#### **TRANSFORMATION**

A company in the midst of a complete transformation process









# 2021 EARNINGS PESENTACION

**ANTONIO HUERTAS** 

**Chairman and CEO of MAPFRE** 

